

> Instructions

Thule Spring Car Seat Adapter

for Maxi Cosi® 11300410



501-8897-01

IMPORTANT
 IMPORTANT - READ CAREFULLY AND KEEP FOR FUTURE REFERENCE. The child's safety may be affected if you do not follow these instructions.

⚠ WARNING!

- ⚠ WARNING!
 Never leave the child unattended.
 Ensure that all the locking devices are engaged before use.
 Do not let the child play with this product.
 Check that the pram body or seat unit or car seat attachment devices are correctly engaged before use.
 Carrier shall be used only for up to the number of children for which it has been designed.
 For car seats used in conjunction with a chassis, this vehicle does not replace a cot or a bed. Should the child need to sleep, then it should be placed in a suitable pram body, cot or bed.
 This child carrier will become unstable if the manufacturer's recommended load is exceeded.
 Always engage parking brake when placing and removing children.
 Always engage the parking brake when the stroller is not moving.
 Do not allow any part of the child's body, clothing, shoe laces or toys to come in contact with moving parts.

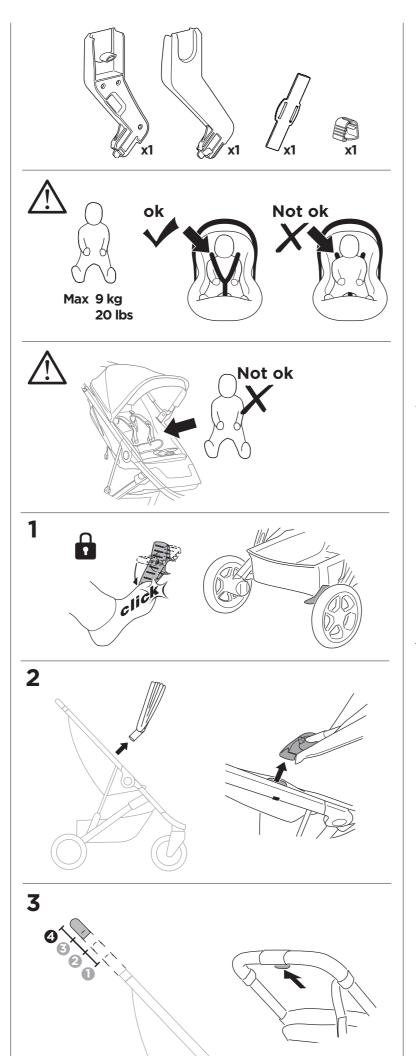
- moving parts.

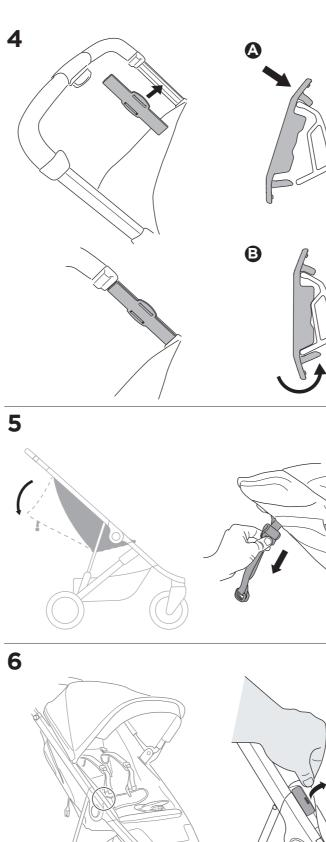
 Do not use this child carrier around or near an open fire or exposed flame. Carelessness

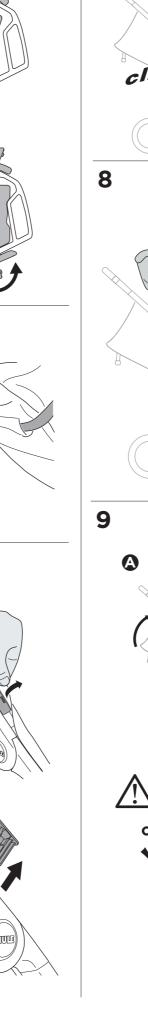
- Do not use this child carrier around or near an open fire or exposed flame. Carelessness causes fire.
 This product is not suitable for running or skating.
 The stroller is designed for use on flat or gently sloping surfaces and may be unstable on higher sloping and uneven surfaces. Be aware of the possibility of the vehicle tipping over.
 Do not use cleaning solvents. Clean only with mild soap and water.

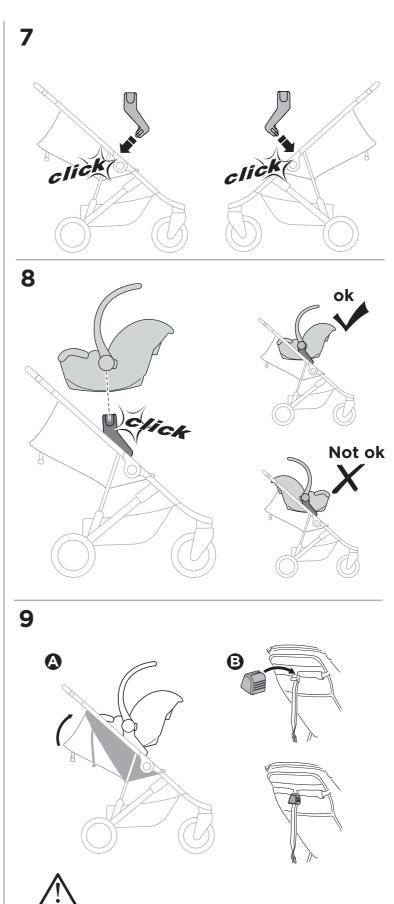
IMPORTANT INFORMATION

- Thule Spring Car Seat Adapter is only compatible with Thule Spring stroller.









Not ok

