Truck Bed Air Mattress

FOR 2017



JEEP AND SUV INFLATABLE AIR MATTRESS


DITTIMAN OUTDOORS

Autoria Er

- Made to perfectly fit in the mid and rear cargo area
- Includes built-in rechargeable battery air pump with with inflate and deflate feature
- A good night's sleep is now just an inflate away











Truck Bed Air Mattress

AirBedz

TTINULUL

PITTMAN











Rechargeable Air Pump

Item No. PPI-AC1

- · Inflate and deflate your AirBedz and Pittman Mattresses
- · Inflate towables, boats, pools, air mattresses and beach toys
- · Comes with 3 universal valve adapters to fit most recreational inflatables filler valves
- Includes AC & DC power cords

120V Electric Air Pump



Item No. PPI-AC2

- · Inflate and deflate your AirBedz and Pittman Mattresses
- · Inflate towables, boats, pools, air mattresses and beach toys
- Comes with 3 universal valve adapters to fit most recreational inflatables filler valves

12V DC Air Pump

Item No. PPI-AC3

- Extra-long, 16ft. cord (3x the length of standard cords)
- Inflate and deflate your AirBedz and Pittman Mattresses
- Inflate towables, boats, pools, air mattresses and beach tovs
- · Comes with 3 universal valve adapters to fit most recreational inflatables filler valves

12V DC Car Charger Cord

- Item No. PPI-AC4
- · Works in your vehicle's cigarette lighter or 12V accessory socket
- Recharge your AirBedz and Pittman built-in air pumps

Rechargeable Battery Pack



- Replacement / additional battery pack for AirBedz and Pittman mattresses with built-in pumps
- Can be charged with AC and DC power supplies







AirBedz Wheel Well Inserts



AirBedz

Item No. PPI-101, PPI-102, PPI-103, PPI-104 & PPI-SUV

- Built-in pump with detachable rechargeable battery provides easy inflates and includes a deflate feature
- · Wheel well cutouts allows the mattress to fit around and over the wheel wells, creating a sleep area that utilizes the entire truck bed
- Comfort coil system evenly distributes weight across a 12" thick mattress, providing a better night's sleep
- · Heavy Duty cloth construction
- Secondary inflate/deflate valve for use with optional pump
- · Great for indoor use with "optional" Wheel Well Inserts (see below)
- Includes carrying bag and A.C. charger
- One year limited warranty





Shown with Optional Wheel Well Inserts





Option 01





Option 02









Item No. PPI-301, PPI-302 & PPI-303

- **OPTION 01:** Built-in D.C air pump with 16 ft. cord for easy inflates and includes a deflate feature
- **OPTION 02:** Portable D.C air pump with 16 ft. cord for easy inflates. Also includes 3 pump adapters to air up other inflatables
- Wheel well cutouts allows the mattress to fit around and over the wheel wells, creating a sleep area that utilizes the entire truck bed
- · Comfort coil system evenly distributes weight across a 12" thick mattress, providing a better night's sleep
- Professional grade fabric construction
- · Great for indoor use with "optional" Wheel Well Inserts (page 03)
- Includes carrying bag and patch kit
- One year limited warranty

AirBedz Lite

Item No. PPI-PV202C & PPI-PV203C

- Includes portable D.C. air pump with 16 ft. charger cord
- · Wheel well cutouts allows the mattress to fit around and over the wheel wells, creating a sleep area that utilizes the entire truck bed
- Flocked top with comfort coil system evenly distributes weight across a 12" thick mattress, providing a better night's sleep
- High grade PVC construction
- Inflate/deflate valve for use with included D.C. pump
- · Great for indoor use with "optional" Wheel Well Inserts (page 03)
- Includes carrying bag and patch kit
- One year limited warranty



T D O O R S UNDER THE STARS







Pittman 2 Person Roof Tent Item No. PPI-ROOFTNT

- Quickly set up and fold down the tent with the included remote control
- · Solar panel mounted on roof to provide energy for tent motor, light and charge of electronics
- Three double-laver windows and one big doublelayer door for good ventilation
- Removable, folding aluminium ladder withstands weights up to 150kg
- 3" high density foam mattress for a comfortable nights sleep

Material

- Fly: 210D rip-stop camo polyoxford PU 2000mm with silver coating UPF 50+
- Inner: 190g polycotton PU 2000mm Floor: 210D polyoxford PU 2000mm

Structure

- Inner Tent size: 210 (L) x 125 (W) x 115/105cm (H)

Pittman Pop-Up Tents

Item No. PPI-POPUP2X & PPI-POPUP4X

- Available in a 2 or 4 person configuration
- · Sets up in seconds
- Full rainfly to protect you from the rain
- · Includes carrying bag and securing stakes



Splash Pong ltem No. PPI-SPLTE

- 2 Person inflatable water pong table
- Glow in the dark cup holders
- · Contains LED lights around edge of table



Splash Pong X Item No. PPI-SPX4



- 4 Person inflatable water pong table
- Glow in the dark cup holders







11' Inflatable Stand Up Paddleboard


ltem No. PPI-PADL11

- Measures 11' x 30" x 4" when inflated
- High quality PVC construction
- Extra large non skid area allows for better traction and offers better stability for paddling
- Includes: Adjustable aluminum paddle, high pressure pump, detachable center tracking fin & carry bag

9' Inflatable Stand Up **Paddleboard**



- Measures 9'9" x 30" x 4" when inflated
- High quality PVC construction
- Extra large non skid area allows for better traction and offers better stability for paddling
- Includes: Adjustable aluminum paddle, high pressure pump, detachable center tracking fin & carry bag





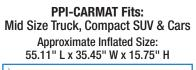


Pittman Backseat Mattress

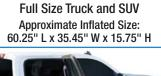
Item No. PPI-CARMAT & PPI-TRKMAT

- Inflates in under 2 minutes with the included D.C. portable pump with 5 ft. cord
- Includes one inflatable pillow
- Rugged 300D nylon construction
- A comfortable night's sleep is just an inflate away
- Includes carrying bag and patch kit
- One year limited warranty









PPI-TRKMAT Fits:





U





River Drifter 1







- 2 Cup/drink holders
- Built-in back rest
- Grab rope
- Mesh bottom
- 2 Heavy-duty handles





River Drifter 2

Item No. PPI-RD2

- · Built-in ice chest
- 2 Cup/drink holders
- Built-in back rests
- Grab rope
- Mesh bottom
- 2 Heavy-duty handles



G(0)0

Alter





- Can be used as a stand alone ice cooler or with traditional coolers up to 48 Qts.
- 4 Cup/drink holders
- Grab rope
- Heavy-duty handle





CALL SE

Air Bed Air Mattress

R

1



Option 01

Option 02



Pittman Outdoor/Indoor **16" Ultimate Fabric Mattress**

Item No. PPI-CAMPX16 & PPI-CMPAC16

- **OPTION 01:** Built-in rechargeable battery air pump includes detachable battery for easy inflates and includes a deflate feature
- **OPTION 02:** Includes portable A.C. air pump with 5 ft. cord. Also includes 3 pump adapters to air up other inflatables
- · Heavy-Duty fabric construction makes it perfect for outdoor and indoor applications
- · Comfort coil system evenly distributes weight across a 16" thick mattress, providing a better night's sleep and bed like comfort when away from home
- · Oversized carrying bag included for easy storage and transportation
- Approximate inflate time: 3.5 minutes
- One year limited warranty



Perfect for Camping!

Pittman Indoor/Outdoor 20" Extreme Fabric Mattress

Item No. PPI-XTREME20 & PPI-XTREX20

OPTION 01: Built-in rechargeable battery air pump includes detachable battery for easy inflates and includes a deflate feature

OPTION 02: Built-in electrical air pump for easy inflation and deflation of your mattress

- Heavy-Duty fabric construction makes it perfect for outdoor and indoor applications
- · Comfort coil system evenly distributes weight across a 16" thick mattress, providing a better night's sleep and bed like comfort when away from home
- · Oversized carrying bag included for easy storage and transportation
- Approximate inflate time: 3.5 minutes
- One year limited warranty

















Pittman 16" Home Mattress

Item No. PPI-QDHPAC

- Includes portable A.C. air pump with 5 ft. cord. Also includes 3 pump adapters to air up other inflatables
- Flocked top with comfort coil system evenly distributes weight across a 16" thick mattress, providing a better night's sleep
- High grade PVC construction
- Inflate/deflate valve for use with included A.C. pump
- Includes carrying bag and patch kit

Pittman 20" Home Mattress

Item No. PPI-QCDH2

- · Built-in electrical air pump for easy inflation and deflation of your mattress with convenient cord storage
- Flocked top with comfort coil system evenly distributes weight across a 20" thick mattress, providing a better night's sleep
- High grade PVC construction
- Includes carrying bag and patch kit

Pittman Kids Mattress

ltem No. PPI-KIDMAT

- Contains foam air pump
- · Comfort coil system
- Flocked top
- Carrying backpack and patch kit included

AVAILABLE IN 4 COLORS

