






















































































#JobeMoments

The worldwide Jobe family expands every day. Every family member creates its own adventures and unforgettable moments on the water. We all share them online using #jobemoments and they join together on the Jobe website and Instagram. This page includes a small collection of the best #jobemoments!

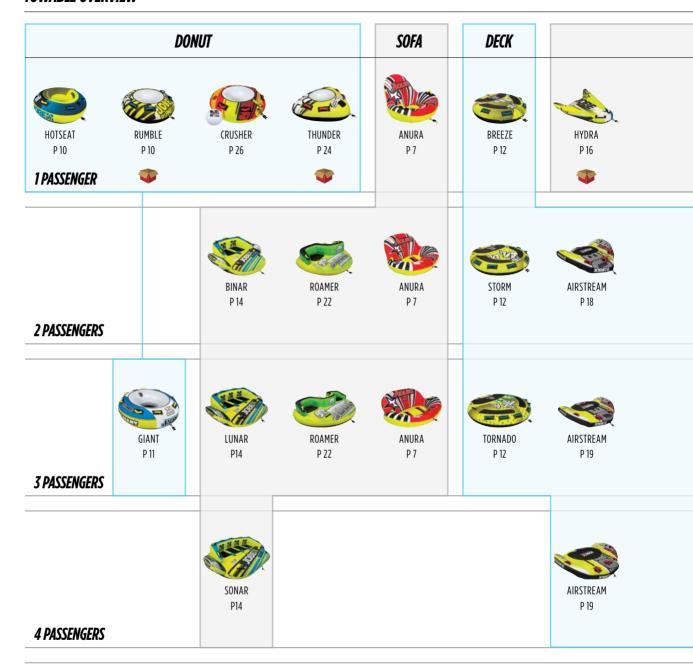









TOWABLE OVERVIEW



5+ PASSENGERS







TOWABLES WATERSLEDS ACCESSORIES

6

27

With our focus on family fun it was only right that we took extra time when creating towables that can safely accommodate nonstop fun for multiple riders of all ages. Our towables include seating for 1-5+ riders depending on the model chosen with industry leading features such as heavy gauge PVC lining and reinforced handles to ensure a long lasting product that outperforms in every way possible.



















ANURA 1P

Hop around like a frog on this single person towable. P.S. this towable also makes a pretty neat throne. It's your choice, a bumpy ride behind the boat or a chill session on your throne.

DEFLATED SIZE CONSTRUCTION

55"x47" | 140x120cm | **ITEM** 4200 Nylon | 22g PVC

230116004









ANURA 2P

The Anura towable is a beast when you tow it behind the boat. You can also use it as a lounge chair to chill with the person you love.

DEFLATED SIZE CONSTRUCTION

65"x63" | 165x160cm | 8400 Nylon | 28g PVC

ITEM

230216001









ANURA 3P

Partner up and enjoy the thrill ride with up to 3-people or chill out on this towable on the mainland.

DEFLATED SIZE CONSTRUCTION

71"x79" | 180x200cm | 8400 Nylon | 30g PVC

ITEM



























CHARTER 3P

Fun, fun, FUN! This 3-person tube is fast, sits high on the water and crosses over wakes super easy. Without a lot of drag, the convex bottom makes this tube unique and super responsive.

DEFLATED SIZE CONSTRUCTION

95"x79"| 240x200cm | 8400 Nylon | 30g PVC

ITEM

230315004













CHARTER 4P

Looking for a thrilling ride or want to spend your next double-date behind the boat? It's all possible on this 4-person Charter!

DEFLATED SIZE CONSTRUCTION

95"x87" | 240x220cm | 8400 Nylon | 30g PVC

ITEM

230415002













CHARTER 5P

Invite your closest friends and spend your summer on this lounge-tube fit for five (persons). Grab one of the 10 handles and go!

DEFLATED SIZE CONSTRUCTION

95"x87"| 240x220cm | 8400 Nylon | 30g PVC

ITEM



















Let's get ready to ruuuhhmble!!! Get it ON with the 1-person Rumble towable!

DEFLATED SIZE CONSTRUCTION

Ø 54" | 137cm | **ITEM** 4200 Nylon | 24g PVC

230116005





ITEM

238816001




Ski flag flame orange Quick release with wrist Seal















Set foot on the almighty Hotseat, one of the fastest and strongest towables. This thing's on fire!

Ø 58" | 147cm | **ITEM** 230116002

GIANT 3P

This tube is huuugge! The Giant seats 3 people in 1 donut! Crazy talk.













CONSTRUCTION







8400 Nylon | 26g PVC

DEFLATED SIZE

Ø 71" | 181cm | ITEM





BREEZE 1P



Perfect summer day: the sun is shining, the breeze is blowing... and the lawn mower is broken! Enjoy a day off on the Breeze!

DEFLATED SIZE CONSTRUCTION

54" | 138cm | **ITEM** 8400 Nylon | 30g PVC

230113005













STORM 2P



Don't get tricked by the calm before the Storm. Hold on tight!

DEFLATED SIZE

70" | 178cm | **ITEM CONSTRUCTION** 8400 Nylon | 30 g PVC

230213005













TORNADO 3P



Close your windows and turn on the 'news'. A Tornado is on it's way!

DEFLATED SIZE CONSTRUCTION

80" | 203cm | **ITEM** 8400 Nylon | 30g PVC

























BINAR 2P

This 2-person tube is made from the strongest PVC covered with 8400 nylon for extra strength and durability. Its two towpoints offer endless fun, no matter which way you look at it!

DEFLATED SIZE CONSTRUCTION

81"x78" | 206x198cm 8400 Nylon | 30g PVC ITEM

230215001













LUNAR 3P

Get loony with the Lunar! This 3-person tube has two towpoints for endless fun, no matter which way you look at it!

DEFLATED SIZE CONSTRUCTION 100"x78" | 254x198cm 8400 Nylon | 30g PVC ITEM

230315001















SONAR 4P

Find your way around the lake with the Sonar! This 4-person tube has two towpoints for endless fun, no matter which way you look at it!

DEFLATED SIZE CONSTRUCTION 120"x78" | 305x198cm 8400 Nylon | 30g PVC ITEM


















HYDRA 1P

This 1-person tube is made from strong PVC covered with 4200 nylon. Its handles let you hold on strong when reaching top speeds.

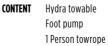
DEFLATED SIZE CONSTRUCTION

54"x35"| 137x89cm | 8400 Nylon | 28g PVC

ITEM

230115002

HYDRA PACKAGE 1P



Ski flag flame orange Quick release with wrist Seal



ITEM





















BIGWING 3P

Bigger is better! Enjoy this fun ride with friends or family.

DEFLATED SIZE 61"x43"x5" | 155x109x13cm | **CONSTRUCTION** 8400 Nylon | 30g PVC

ITEM

230313001

SUNRAY 1P

Say hello to the newest 2-way towable in the lineup! This beauty can be towed in two directions and is super comfortable whether you're kneeling down or sitting upright. A fun and exciting ride, yet nice and stable when you need it to be.

DEFLATED SIZE CONSTRUCTION

64"x60" | 162x153cm | 4200 Nylon | 24g PVC

ITEM



























AIRSTREAM 2P

Get ready for some action! This 2-person towable has wings which gives you the feeling you are flying over waters. Ride it on multiple positions to make sure the adrenaline never stops flowing through your veins!

DEFLATED SIZE CONSTRUCTION

66"x44" | 168x112cm | **ITEM** 8400 Nylon | 28g PVC

















1+1=3. This towable first of all has wings which gives you the feeling you are flying over waters. Add to that the possibility to ride it on multiple positions, and 3-persons have a guaranteed maximum amount of fun on the water!

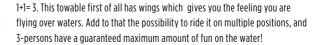
DEFLATED SIZE CONSTRUCTION

76"x60"| 193x153cm | 8400 Nylon | 28g PVC

ITEM

230315002

AIRSTREAM 4P



DEFLATED SIZE 85"x75" | 216x191cm | CONSTRUCTION 8400 Nylon | 28g PVC

ITEM



























SCOUT 2P

1+1= 3. This towable first of all has wings which gives you the feeling you are flying over waters. Add to that the possibility to ride it on multiple positions, and 3-persons have a guaranteed maximum amount of fun on the water!

ITEM

1+1=3. This towable first of all has wings which gives you the feeling you are flying over waters. Add to that the possibility to ride it on multiple positions, and 3-persons have a guaranteed maximum amount of fun on the water!

DEFLATED SIZE CONSTRUCTION 61"x70"| 155cmx178cm 4200 Nylon | 24g PVC 230215003

DEFLATED SIZE 70"x76"| 178x193cm CONSTRUCTION 8400 Nylon | 28g PVC |

ITEM

230315003



























SCOUT 4P

1+1= 3. This towable first of all has wings which gives you the feeling you are flying over waters. Add to that the possibility to ride it on multiple positions, and 3-persons have a guaranteed maximum amount of fun on the water!

DEFLATED SIZE

8400 Nylon | 28g PVC

ITEM

230415004



1+1=3. This towable first of all has wings which gives you the feeling you are flying over waters. Add to that the possibility to ride it on multiple positions, and 3-persons have a guaranteed maximum amount of fun on the water!

CONSTRUCTION

77"x91"| 195x231cm |

DEFLATED SIZE CONSTRUCTION

81"x110"| 205x280cm 8400 Nylon | 28g PVC

ITEM































ROAMER 2P

Sit back... relax... and roam around on this 2-person lounger!



Nothing better than spending quality time with your two best friends on this 3-person tube.

DEFLATED SIZE CONSTRUCTION

71"x63" | 160x180cm | **ITEM** 4200 Nylon | 24g PVC

230214004

DEFLATED SIZE

102"x68" | 173x258cm | **ITEM** 8400 Nylon | 30g PVC































TRIBAL II 2P

The Tribal features a full neoprene covered airfloor. Super easy re-entry!

DEFLATED SIZE

66"x55" | 168 x140cm | **ITEM** CONSTRUCTION 8400 Nylon | 30g PVC















THUNDER 1P

Thunderstrike! Hit the lake on the 1-person Thunder tube... The calm before the storm is OVER!

SIZE

53,5"x55,5" | 136x141cm | CONSTRUCTION 4200 Nylon | 24g PVC

ITEM

230116006



CONTENT Hydra towable Foot pump

1 Person towrope Ski flag flame orange Quick release with wrist seal ITEM















DOUBLE TROUBLE 2P

Here comes trouble... Double Trouble! Twice the FUN!

SIZE 57,1"x76" | 145x193cm | **ITEM** CONSTRUCTION 8400 Nylon | 30g PVC

230214005



Things are more fun in threes... Let the Triplet show you why!

SIZE

57,1"x76" | 145x193cm **CONSTRUCTION** 8400 Nylon | 30g PVC

ITEM

























CRUSHER

Go CRUSH it out there and go totally tubular on the 1-person Crusher!

DEFLATED SIZE CONSTRUCTION

8400 Nylon | 30g PVC

230116006

KICK FLIP

Just sit back and relax and have an easy ride! Alternatively, turn the Kick Flip around and use the 2nd tow point. Now try to keep up with the Kick Flip! Ride two ways so you can have twice the fun!

ITEM

JOBE KICKFUP

66"x55" | 168 x140cm ITEM **DEFLATED SIZE**

62"x50" | 158 x129cm 8400 Nylon | 30g PVC

230212011

FUSION OF FU















CHASER 2P

Chase your passion, not your pension! The nylon cover offers extra inner tube protection and makes it one durable towable!

SIZE 100" | 254cm | **ITEM** 230214001 **CONSTRUCTION** 8400 Nylon | 30g PVC











CHASER 3P

Stop chasing, start tubing. This three handle towable stands surety for a great ride!

230314001 SIZE 119" | 302cm ITEM CONSTRUCTION 8400 Nylon | 30g PVC













CHASER 4P

Don't chase off!

This towable is one of the most durable 4 person towable of the Jobe range.

SIZE 135" | 343cm ITEM







CONSTRUCTION 8400 Nylon | 30g PVC





STARSHIP 2P

The Starship's 4 side wings give this kiddie tube extra stability. Its 4 moulded handles are safely placed inside the towable. Childrens' tube only!

SIZE 55"x37" | 140x94cm | CONSTRUCTION

4200 Nylon | 24g PVC

ITEM

230213002







DOLPHI TRAINER

The Dolphi Trainer is developed for children to safely learn waterskiing and experience the fun and excitement of tubing with confidence. With the option to dry start, any kid give the Dolphi Trainer a go. Its inflatable seat can be folded down when taking it to the next ski level and its flat bottom design provides lots of stability.

DEFLATED 60"x 49" | 153x126cm | CONSTRUCTION 8400 Nylon | 28g PVC |

ITEM

























This multi rider comes outfitted with an extra long nose and reinforced sidefloats for more stability. Its heavy duty PVC-coated material has Thermo-bonded seams for extra durability. Designed with minimal resistance in mind, this towable is also super stable. Repair kit and foot pump included.

5 PERSONS	320207003
6 PERSONS	320207004
8 PERSONS	320207005









This water sled's proven quality and shape is thanks to its coated PVC material with Thermo-bonded seams for more strength and durability. Its non-skid seats and handles with vinyl tubing make this one comfy ride! Repair kit and foot pump included.

3 PERSONS	320312001
4 PERSONS	320412001
5 PERSONS	320512001
6 PERSONS	320612001
8 PERSONS	320812001







DOUBLE ACTION HAND PUMP

1,2, 3 ACTION! This pump has a 4,000 cc capacity and comes included with 5 different nozzles and a Halkey Roberts nozzle.

ITEM 410400021



FOOT PUMP

It's all in the legwork... This 2,000 cc capacity pump comes with a Halkey Roberts nozzle for inflatable boats.

ITEM

410805001



TURBO 12V PUMP

Pump it up! This is hands down the best 12 V pump on the market! The pump includes 4 different nozzles, a Halkey Roberts nozzle, fittings for most inflatable brands and a crush resistant hose that fills up to 2.5 psi / 0.17 bar.

ITEM 410007001



Look no further. You've found THE strongest pump in the lineup! It inflates a Hotseat towable in just 45 seconds. This pump works especially well on larger tubes. Includes a Halkey Roberts nozzle.

ITEM 410205001



AIR PUMP

Don't let this pump's size fool ya! It inflates a Hotseat towable in a flash. This nifty little thing comes with 3 different nozzles... find your fit, pump it up and GO!

12V 410502010 **230V** 410500006 **230V UK PLUG** 410500006



DOUBLE ACTION SUP PUMP

Don't waste your energy on pumping up your SUP with this high presure pump! Just pump it up and go!

ITEM



2 PERSON TOWROPE

Towrope made for a 2-person towables max.

ITEM 210001048



4 PERSON TOWROPE

Towrope made for a 4-person towables max.

ITEM 210001049



6 PERSON TOWROPE

Towrope made for a 6-person towables max.

ITEM 210008002



10 PERSON TOWROPE

Towrope made for a 10-person towables max.

ITEM 210012001



BUNGEE ROPE

Go totally tubular with a Bungee rope! This is the most extreme towrope and it also reduce stress on your towables and boat.

ITEM 210303001



BUNGEE EXTENSION

This bungee isn't only a handy extension to your regular towrope, it also reduces stress on your towables and boat!

ITEM 210210001



MAGNUM BRIDLE

This bridle with ultra strong carabiners is ideal for watersleds and multiperson towables.

ITEM 410102005




QUICK RELEASE W. WRIST SEAL

Big sized quick release with wrist seal, fits all quickconnectors.

5 **ITEM** 210006005







WETSUITS



30

44

58

54

58



PROGRESS TEMP 4/3

Stealth mode. Black on black. This steamer matches anything you rock with it. Its short backzipper makes an easy fit and adds flexibility and range in motion.

S | M | L | XL | 2XL |

303515005







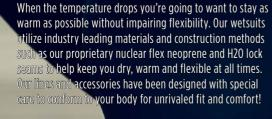












WETSUITS

MEN'S

YOUTH

WOMEN'S

YOUNGSTER

ACCESSORIES







PROGRESS EXEC 3/2

Like a BOSS! This super strong and stretchy suit uses the H2O lock construction, which allows no water to come in through the stitch lines. The inside fabric is 100% soft and warm thermo. THE best suit, even in the worst water conditions!

SIZE S | M | L | XL | 2XL | ITEM 303515001



















PROGRESS EXEC SHORTY 3/2

This super strong and stretchy shorty uses the H20 lock construction, which allows no water to come in through the stitch lines. The inside fabric is 100% soft and warm thermo.

SIZE

S | M | L | XL | 2XL | ITEM



















PROGRESS REMIX 3/2.5

Easy on the wallet, excellent in the water. The Remix series has improved flex and a partially soft and warm thermo liner on the inside. What to do... red, gray or blue?

ALL SUITS

S | M | L | XL | 2XL | 3XL

BLUE RED GRAY

303515013 303515012 303515014

















PROGRESS REMIX SHORTY 2.5/2

This shorty has atom flex and a partially soft and warm thermo material inside.

SIZE

S | M | L | XL | 2XL

BLUE RED

GRAY




















PROGRESS REMIX SHORTY 1.5

Can you skin it yet? This shorty is perfect for when it's still a little too cold for just boardshorts! Feel the air warming up for summer in this flexy 1.5 neoprene spring suit.

SIZE

S | M | L | XL | 2XL | ITEM

303615022









NEO SHORT FLEX

Nuclear flex material makes this shorty ultra-stretchy for a superior fit. Its basic design is easy to combine with basically anything so get out there and rock it.

SIZE

XS|S|M|L|XL|2XL|3XL| ITEM

300016001









PROGRESS NEO SHORT


These shorts feature an easy to close buckle system.


XS|S|M|L|XL|2XL | ITEM













PORTLAND 3/2 TEAL

No matter what size the river, featuring Jobe's 100% meltdown thermo lining,x the Portland offers the finest combo of maximum flex, comfort, durability and warmth on any occasion.

SIZE S | M | MT | L | LT | XL | 2XL | ITEM 303516010





















MILANO 3/2 LIME

This most technical shorty in the range is perfect for chill(y) days and slips right on using its front zipper. You'll look on point as it includes Milan influences, featuring a fashionable lime green.

S | M | L | XL | 2XL | ITEM

303616013


















PERTH 3/2.5 NERO

This suit makes use of nuclear flex neoprene making it truly one of the most flexible wetsuits out there providing most freedom of movement. Its striking green accents give it a unique look.

SIZE

S | M | L | XL | 2XL | ITEM

303516013

















PERTH SHORTY 2.5/2 NERO

This wetsuit is made of 2.5/2mm neoprene and has comfort lock giving you all the comfort you need. Nuclear flex neoprene provides you with ultimate freedom of movement during your water sports session.

SIZE

S | M | L | XL | 2XL | ITEM















This 2.5 mm suit features integrated 10.0 mm shin, knee and inner knee protectors. Its 2.0 mm jacket is equipped with a short back zipper for an easy entry.

SIZE

S | M | L | XL | 2XL | 3XL | ITEM

303813001





RUTHLESS LONG JOHN JACKET MEN

This Long John with jacket is outfitted with a short spandex sleeve. 2.0 for those not so freezing days. It's simply THE choice for all you PWC fanatics out there!

S | M | L | XL | 2XL | 3XL | ITEM

303813003






















PROGRESS NEOPRENE JACKET

This jacket is made with the softest 1.5 mm neoprene, providing you with maximum comfort and warmth!

SIZE

S | M | L | XL | ITEM

300015002









RUTHLESS JETSKI PANTS

These pants are the best! They're designed with a flex panel on the back for extra freedom of movement and range in motion. Made with 2.0 mm neoprene thigh panels for extra protection, the legs can easily detach to transform the pants into shorts... It's like magic!

SIZE

 $\mathsf{S} \, | \, \mathsf{M} \, | \, \mathsf{L} \, | \, \mathsf{XL} \, | \, \, \boldsymbol{\mathsf{ITEM}}$

314113015





RUTHLESS DRY SUIT

The 320 denier breathable nylon fabric with tricot coating and taped waterproof seams will keep you dry and warm at all times. Latex neck, wrist and ankle seals and its high-tech waterproof zipper keep all water out.

SIZE

XS|S|M|L|XL|2XL | ITEM







WOMEN'S

WETSUITS



PROGRESS MISTRESS 3/2 GBS

Be irrirresistible in this strong, stretchy and down right gorgeous suit! It's made with a H2O lock construction and has a 100% soft and warm thermo liner on the inside. Be your gorgeous self.

SIZE

S | M | L | XL | ITEM

























PROGRESS MISTRESS SHORTY 2.5/2

This stretchy shorty with comfort lock construction also has a back zipper for easy entry.

PROGRESS UNIVERSE SHORTY 1.5

Is it bikini time yet? This ladies suit is perfect for when it's still a little too cold for a bikini! Feel the air warming up for summer in this flexy 1.5 mm neoprene spring suit.

SIZE S | M | L | XL | ITEM 303615007

 $\mathsf{XS} \hspace{.1cm} | \hspace{.1cm} \mathsf{S} \hspace{.1cm} | \hspace{.1cm} \mathsf{M} \hspace{.1cm} | \hspace{.1cm} \mathsf{L} \hspace{.1cm} | \hspace{.1cm} \mathsf{XL} \hspace{.1cm} | \hspace{.1cm} \hspace{.1cm} \textbf{ITEM}$

303615013




























PROGRESS UNIVERSE SHORTY 2.5/2

Like her bigger sister the Universe shorty is affordable with improved flex and partially soft and warm thermo liner. Just shorter.

PROGRESS UNIVERSE 3/2.5

Quality family time is everything. And everything is the Universe. Enjoy both in this surprisingly affordable suit with improved flex and partially soft and warm thermo liner.

SIZE S | M | L | XL | ITEM 303615012 SIZE S | M | L | XL | ITEM

































ASPEN 4/3 SLATE

An ice cold and cool gray design that will take you straight to Aspen fending off the cold like no other. This wetsuit is extremely flexible and warm due to its full meltdown thermo.

SIZE

XS | S | M | L | XL | 2XL | ITEM

303516001



















VIENNA 3/2 RUBY

This blazing red wetsuit fits and conforms to the skin like no other and utilizes the H20 lock keeping you warm and dry.

SIZE

XS|S|M|L|XL | ITEM















VICTORIA 3/2 TEAL

This wetsuit will have you dressed in vogue whilst providing the needed warmth, comfort and flexibility to perform during your water sport activities.

SIZE

S | M | L | XL | ITEM

303516009





















SOFIA 3/2.5 NERO

Boast this wetsuit and make sure to stay warm in style. If you're ever in need of a shorter model for warmer days, find the marked lines on the inside of your suit and cut it to a shorty longsleeve.

SIZE

S | M | L | XL | ITEM

303516014





















SOFIA SHORTY 2.5/2 NERO

Flexibility and comfort done right. The Sofia is constructed from superior nuclear flex neoprene and features rolled seals to keep cold water out and warm water in.

SIZE

S | M | L | XL | ITEM




























RUTHLESS LONG JOHN JACKET WOMEN

This suit is ultra comfy 2.0 mm neutron flex neoprene make it THE choice for you lady PWC addicts out there!

SIZE

 $\mathsf{XS} \hspace{.05cm} | \hspace{.05cm} \mathsf{S} \hspace{.05cm} | \hspace{.05cm} \mathsf{M} \hspace{.05cm} | \hspace{.05cm} \mathsf{L} \hspace{.05cm} | \hspace{.05cm} \mathsf{XL} \hspace{.05cm} | \hspace{.05cm} \textbf{ITEM}$



















PROGRESS REBEL 3.0/2.5

This youth wetsuit features neutron flex neoprene and offers maximum protection. Pick your favourite colour and release your inner rebel!

2XS | XS | S | M | L | XL | 2XL | 3XL

BLUE PINK RED

303516017 303516018 303516019



SIZE













PROGRESS REBEL SHORTY 2.5/2.0

This wetsuit is designed to keep the next generation rebels safe and sound featuring neutron flex neoprene and the comfort lock seams for strength and the best comfort.

SIZE 2XS | XS | S | M | L | XL | 2XL | 3XL

BLUE PINK RED































BOSTON 3/2.5 TEAL

With soft but strong nuclear flex neoprene this super stretchy and bossy wetsuit will keep you nice and snug.

BOSTON SHORTY 2.5/2 TEAL

Utmost comfort while doing what you love most, that's what this wetsuit is all about. Rock this stretchy shorty and get out there!

SIZE L | XL | 2XL | 3XL | ITEM 303516015

L | XL | 2XL | 3XL | ITEM

303616016





























MALMÖ 4/3 LIME

Its bright lime green colour is not its only striking feature, this wetsuit also uses the smart H20 lock with x-tend force seams and warm thermo meltdown lining to ensure you'll stay warm and comfy at all times.

L | XL | 2XL | 3XL | ITEM

303516012















NEOPRENE HOOD

This 4.0 mm super stretch neoprene hood keeps your dome nice and toasty in ANY weather conditions.

 SIZE
 S | M | L

 ITEM
 300810015



NEOPRENE GLOVES 2.5

For toasty hands on the coldest days! Built to last with the glued and blind stitched seams and non-slip silicon printed palms.

 SIZE
 S | M | L | XL | 2XL

 ITEM
 340810001



KNEEBRACE

Prevent injuries and support your knees with this unique wrap-around knee brace. Made with hinge straps for extra support.

SIZE M | L | XL | ITEM 300810014



WRIST SEAL

Neoprene wrist seal with D-ring lanyard to attach to.

ITEM 300803010



BACK SUPPORT

This fully adjustable torso back support helps to prevent injuries when performing no-holds-barred stunts!



NEOPRENE SOCKS

Super comfy glued and stitched 2.0 mm neoprene socks.

SIZE	S M L
ITEM	300804009



SPRAY LEG

This neoprene calf and lower leg sleeve protects your shin.

SIZE	S M L X
ITEM	30080205



EMERGENCY CORD

This emergency cord comes with different keys to fit all PWC.

ITEM 420008003



Soft and comfortable shoes to keep your feet warm and the water away..

SIZE US 3 | 4 | 5 | 6 | 7 | 8 | 9 | 10 | 11 | 12 ADULT

300812007

SIZE US XS|S|M|L|XL YOUTH 300812010



NEOPRENE SURF BOOTIES 5MM

Booties with a thin sole to give you a bare foot feel on your board. Split toes prevent your feet from turning inside

SIZE US 3 | 4 | 5 | 6 | 7 | 8 | 9 | 10 | 11 | 12 ITEM

534715001



NEOPRENE BOOTS

Boots with an inner sock for extra warmth and a reinforced heel for extra support. Stiff soles provide excellent grip and the water draining panels make them dry fast.

SIZE US 5 | 6 | 7 | 8 | 9 | 10 | 11 | 12 BLACK 534715003

BLUE 534715002



H20 SH0ES ADULT 3MM GBS

The ultra-thin sole of this shoe offers perfect board feel, while also keeping your feet warm.

SIZE US 3 | 4 | 5 | 6 | 7 | 8 | 9 | 10 | 11 | 12 ITEM 534615001



H2O SHOES YOUTH 2MM FL

The ultra-thin sole of this shoe offers perfect board feel, while also keeping your feet warm.

SIZE XS | S | M | L | XL ITEM 300407012



DISCOVER SHOES

These extremely lightweight water shoes are built to be worn in and out of the water as they combine a casual look with a water-permeable fabric.

NERO 594616001 LACE 594616003 594616002 **SIZE US** 4.5|5.5|6|6.5-7|7.5|8|8.5|9.5|10|11



FLOATABLE GLASSES POLARIZED

These flashy and floatable glasses offer a unique and comfortable design. Don't just use them for watersports; wear them anywhere, anytime!

BLACK RUBBER 420810001 CYPRIS SILVER 426013002 KNOX SILVER 426013001



FLOATABLE GLASSES

These flashy and floatable glasses offer a unique and comfortable design. Don't just use them for watersports; wear them anywhere, anytime!

KNOX WHITE 420108001 **KNOX BLUE** 420506001



GOGGLES

Super sleek blacked out googles outfitted with a PC double lens which are anti-fog and and a protection rating of UV 400. Seeing is believing!

ITEM 420812001





MEN'S

VESTS





PROGRESS SEGMENTED VEST

Split foam panels give you extra flexibility and mobility. For additional protection this vest features extra foam panels on the side. The hidden webbing straps make for a clean look but also add to protection.

SIZE

S | M | L | XL | 2XL | 3XL | ITEM

















PROGRESS NEO VEST

Made with the softest, most comfortable neoprene around... The Progress neoprene vest series comes outfitted with a front zipper, dual buckles and a custom

water drain system. SIZE 244915015 S | M | L | XL | 2XL | 3XL | | BLUE

> BLACK 244915013 RED 244915014

PROGRESS STRETCH VEST

This super stretch neoprene vest is the most flexible approved vest in the Jobe range. Experience the added comfort, perfect fit and increased range in motion for yourself! Additional stretch materials (roomy range) in sizes XL till4XL.

SIZE S | M | L | XL | 2XL | 3XL | 4XL | I ITEM 244915016



(BLACK) XS|S|M|L|XL|2XL|3XL|4XL











Pullover easy entry with slack panels for extra freedom of motion! Slip it on and





Extra large arm holes and a front zipper for easy entry and maximised range of motion! Feel and look good at your next comp!

SIZE 554015001 SIZE S | M | L | XL | ITEM S | M | L | XL | ITEM 554015002



PROGRESS COMP VEST RED

look good at your next comp!


































SEGMENTED VEST TEAL

Its segmented foam panels make this vest hands down the most flexible offering the ultimate freedom of movement in order for you to feel free on the water even more.

SIZE

S | M | L | XL | 2XL | ITEM

244916005











UNIFY VEST TEAL

This approved vest offers the comfort and looks of a comp vest. It features a water drainage system and split foam panels. Use its inside pocket with elastic drawcord to attach the (optional) Jobe waterproof floatable phone case.

SIZE

S | M | L | XL | 2XL | 3XL | ITEM













HYBRID COMP VEST NERO

This Spartan fabric comp vest is insanely light and provides great flex with it's hyper flex panels. To finish things off this vest has a magnet closing covering the YKK zipper.

SIZE

S | M | L | XL | ITEM

554016002













3D COMP VEST TEAL

Its segmented foam panels make this vest hands down the most flexible offering the ultimate freedom of movement in order for you to feel free on the water even more.

SIZE

S|M|L|XL|2XL | ITEM




























COMP VEST REVERSIBLE

This vest is reversible giving you the option to change your look in the blink of an eye. It gives you all the range of motion you need to perform.

SIZE S | M | L | XL | ITEM 554016004





HEAT DRY COMP VEST RUBY

Dress up to the nines with this water wicking pullover competition vest and remain dry using its aqua killer thermo. Nuclear flex neoprene together with the slack panels proivde ultimate freedom of movement.

SIZE $\mathsf{XS} \hspace{.1cm} | \hspace{.1cm} \mathsf{S} \hspace{.1cm} | \hspace{.1cm} \mathsf{M} \hspace{.1cm} | \hspace{.1cm} \mathsf{L} \hspace{.1cm} | \hspace{.1cm} \mathsf{XL} \hspace{.1cm} | \hspace{.1cm} \hspace{.1cm} \textbf{ITEM}$























RUTHLESS NYLON SIDE ENTRY VEST MEN

This vest is equipped with extra thick PVC foam panels for extra protection.

RUTHLESS MOLDED VEST

This vest is equipped with an integrated back support for additional protection and comes in white, yellow and blue.

SIZE

S/M | L/XL | 2XL/3XL | ITEM

244813015

S/M | L/XL | WHITE YELLOW 245013001 245015002 245015001











SIZE









RUTHLESS BACK SUPPORT VEST

This vest is equipped with integrated reinforced back panel and back support for more protection. Reflective ink is used for better visibility.

Use its magnetic closing for a quick and strong hold, this is where safety meets

RUTHLESS NEO SIDE ENTRY VEST MEN

Wear this Ruthless vest in a jiffy! The short zipper on the side of the vest will have you in and out in no time.

SIZE

S | M | L | XL | 2XL | 3XL | ITEM

244913022

SIZE

S | M | L | XL | 2XL | 3XL | ITEM

















WOMENS

VESTS



PROGRESS COMP VEST

Slip it on like 1, 2, 3 and feel AND look good at your next comp!

 $\mathsf{XS} \hspace{.1cm} | \hspace{.1cm} \mathsf{S} \hspace{.1cm} | \hspace{.1cm} \mathsf{M} \hspace{.1cm} | \hspace{.1cm} \mathsf{L} \hspace{.1cm} | \hspace{.1cm} \mathsf{XL} \hspace{.1cm} | \hspace{.1cm} \hspace{.1cm} \textbf{ITEM}$

554115001

















PROGRESS UNIFY VEST

This approved vest is lightweight and has the looks and comfort of a comp vest. It's super comfy and looks sweet. Use its stash pocket to hold your lucky charm, keys or phone.

SIZE

S | M | L | XL | 2XL | ITEM

244916008

PROGRESS NEO VEST

This totally revamped neoprene vest features a new segmented backpanel for extra range in motion. Outfitted with an integrated webbing design, which hides the webbing straps for more safety.

SIZE

XS | S | M | L | XL | 2XL | 3XL | ISO APPROVED **USCG APPROVED** 244915012 247715012















PROGRESS STRETCH VEST

This super stretch neoprene vest is a flexible approved vest in the Jobe range. Experience the added comfort, perfect fit and increased range in motion for yourself!

XS | S | M | L | XL | 2XL | ITEM

244915009

This nylon vest is made to be lightweight and fast drying. Extra foam panels on the side provide extra protection and floatation.

SIZE

SIZE

XS | S | M | L | XL | 2XL | ITEM

244815008













PROGRESS NYLON VEST







COMP VEST TEAL

The comp vest Teal features the best foam and neoprene for the ultimate freedom of movement. Using the advanced custom water drainage system the vest dries extremely fast and feels light at all times.

UNIFY VEST TEAL

This approved vest is lightweight and has the looks and comfort of a comp vest. It's super comfy and looks sweet. It features a super neat inside pocket with elastic drawcord to attach the (optional) Jobe waterproof floatable phone case.

SIZE

XS | S | M | L | ITEM

554116002

554116002

S | M | L | XL | 2XL | ITEM

244916010

244916010






























3D COMP VEST RUBY

This vest is crazy light due to it's spartan fabric and provides maximum freedom of movement while keeping you afloat. Use its magnetic closing for a quick and strong hold, this is where safety meets comfort.

HEAT DRY COMP VEST RUBY

Contoured to your body, this vest has a true-formed fit and offers most freedom of mobility with a nuclear flex. It's aquakiller thermo wicks water away so you won't stay wet for long.

SIZE

S | M | L | XL | ITEM

554116001

554116001

XS | S | M | L | XL | ITEM

554116007

554116007































JOBEN

PROGRESS 4 BUCKLE VEST

These vests are made with soft PVC foam that's comfortable and provides the buoyancy needed. Extra foam panels on the side give additional protection.

SIZE XS | S | M | L | XL | 2XL | 3XL BLACK 244815012 RED 244815013 YELLOW 244815014













This unisex vests is made with extra nylon side panels for easy adjustability and great fit. These side panels give the vests a great size range, which makes it easier to buy one vest for more people!



S/M | L/XL | 2XL3XL | 4XL5XL

BLUE RED YELLOW

244815010 244815009 244815011
















One size fits all!

SIZE

One Size

BLUE RED YELLOW







EASY BOATING PACKAGE

The vest CE-approved in acordance with ISO 12402.4. It features reflective panels and a waterproof whistle for safety. This package includes five vests and comes with a ventilating transparent bag.



UNIVERSAL PACKAGE

This package includes four vests complete with a entilating transparent bag. It is CE-approved in accordance with ISO 12402.5 and is one size fits all.



COMFORT BOATING VEST ORANGE

The vest CE-approved in acordance with ISO 12402.4. It features reflective panels and a waterproof whistle for safety.



PROGRESS PET BUOYANCY JACKET

This comfortable neoprene vest for your dog can also be used for other pets! Its reflective panel increases visibility and a D-ring attaches to your dog's leash. A back zip for easy entry and with the handle on the back, you can easily retrieve your pet from the water at any time.

SIZE ITEM 2 S /M | 3 L/XL 240312002 SIZE

one size ISO APPROVED 240411007 **USCG APPROVED** 247715001

USCG Approved vest may slightly differ from shown image.

SIZE ITEM

 $S \mid M \mid L \setminus XL$ SIZE 240312001 ITEM

 $M \mid Z \mid ZX$ 240013002







This neo vest series for kids comes on and off easily because of the front zipper and dual buckle system. It's made with soft neoprene and PVC foam to keep your kids comfy, safe and looking good!

SIZE	S/M L/XL 2XL 3XL	BLUE	244915018
		PINK	244915020
		BLACK	244915021
		RED	244915017







PROGRESS NYLON VEST YOUTH

This youth vest series is made to be lightweight and fast drying. Foam panels on the side **RIME** ide extra protection and floatation.

	PINK	
	YELLOW	
SIZE	YRED th 30-40KG	244815004
		244815005
		244815007
		244815006











This is the vest to first introduce your kids to the water! The super thick yet flexible neoprene and its reflective panels and safety whistle provide maximum fun and optimum protection.

SIZE INFANT | CHILD | ITEM 244915010





COMFORT BOATING VEST YOUTH

This vest covers all kids sizes. All versions come with crotch straps.

SIZE Y. 4XS | 3XS/2XS | XS/S | M/L | **SIZE O.** JR | 4XS | 3XS/2XS | XS/S | M/L |

YELLOW ORANGE 244915010











NEO VEST LIME

The coast is clear with this fresh lime vest offering a sharp and eye-catching look. This vest provides great safety while keeping you comfortable and free to move. For youngsters with style.

SIZE

S/M | L/XL | 2XL | 3XL | ITEM

244916006









COMP VEST REVERSIBLE

This vest is reversible giving you the option to change your look in the blink of an eye. This vest gives you all the range of motion you need to perform. Side added for easy entry.

SIZE

3XS | 2XS | XS t | ITEM

554016004













3D COMP VEST TEAL

Make sure your children are comfortable, visible but more importantly safe with this youth vest. Its magnetic closing makes the vest come on and off easily while remaining a strong hold.

SIZE

3XS | 2XS | XS | ITEM

















These lightweight 20 Inch boardshorts fit comfortably on the knee using the

most flexible stretch fabric for the ultimate freedom of movement. Ready to be

IMPRESS BOARDSHORT WS TECH

This is the most high end boardshort in the Jobe range. It features diamond seam technology which makes rashes a thing of the past. It's H20 repellent fabric makes it dry faster.

SIZE 314015008 SIZE 314016001 XS | S | M | L | XL | ITEM S | M | L | XL | 2XL | ITEM









HYBRID BOARDSHORT TEAL

rocked even off the water!





SWIMWEAR





PROGRESS BOARDSHORT GRAY

These extra long 100% polyester boardshorts features a back pocket, velcro closing and a mesh water drain for quick drying.

This swim short is the shortest model in the Jobe range. This boardshort's plain and simple design is taking mix and match to the next level.

SIZE ITEM 314015005 S | M | L | XL |

S | M | L | XL | 2XL LIME 314016009 BLUE 314015007 BLACK 314015003 ORANGE 314015001













SIZE

SWIMSHORT











PROGRESS RASH GUARD

Classic.

White.

Jobe.

SIZE

S | M | L | XL | 2XL | ITEM

544015003

PROGRESS RASH GUARD NEO LONG SLEEVE

This neoprene rash guard with fleece inner lining keeps your extra warm. Its long sleeves meet the armpits seamlessly for more comfort. This rash guard comes with a boardshorts connector loop.

SIZE

 $S \mid M \mid L \mid XL \mid \ \textbf{ITEM}$

544015004















RASH GUARD LOOSE FIT NERO

Loose and easy, wear this breathable rash guard like your favourite t-shirt while giving you just that extra bit of warmth. Made of quick dry and stretch fabric it's perfect for all water sports activities.

S | M | L | XL | ITEM

544016005

PROGRESS RASH GUARD NEO

This neoprene rash guard with fleece inner lining keeps your extra warm. Its short spandex sleeves meet the armpits seamlessly for more comfort. This rash guard comes with a boardshorts connector loop.

05 SIZE

S | M | L | XL | ITEM

















RASH GUARD V-NECK CHROME

Making use of a soft gymnast stretch fabric, this rash guard is extremely comfortable. Whatever water sports activity you are planning to do: this v-neck gets you there in style.

SIZE $XS \mid S \mid M \mid L \mid XL$ ITEM 544116003





SWIMSHORT CHROME

These spandex swimshorts feel like a second skin and are made to be comfortable with its soft and gymnast stretch fabric making it feel oh-sosmooth.

SIZE $XS \mid S \mid M \mid L \mid XL$ ITEM 314116001





PROGRESS RASH GUARD

This girls rash quard sports a connector for your boardshorts and is the perfect combination of form AND function!

SIZE XS | S | M | L | XL | 2XL ITEM 544115005









PROGRESS BOARDSHORT

This boardshort is perfect for an active day on and out of the water.

SIZE S | M | L | XL ITEM 314115003





PROGRESS RASH GUARD NEO LS

This neoprene rash guard with fleece inner lining keeps you extra warm. Its long sleeves meet the armpits seamlessly for more comfort. This rash guard comes with a boardshorts connector loop.

SIZE $XS \mid S \mid M \mid L \mid XL$ ITEM 544115003









IMPRESS BOARDSHORTS

This military boardshort features a back pocket with velcro closing and a mesh water drain which makes the boardie dry in a quicky. Roger that!

SIZE $S \mid M \mid L \mid XL$ ITEM 314115002









RASHGUARD BOYS

This cool and tough blue rash guard will have the boys guarded from the burning sun while enjoying in and out of the water comfortably. The two smallest sizes come with a small back zipper for easy entry.

SIZE 4XS/3XS | 2XS/XS | S/M | L/XL | ITEM 544216003

RASHGUARD GIRLS

Pretty in pink with this girly rash guard that is made out of super comfortable gymnast stretch fabric. The two smallest sizes come with a small back zipper for easy entry.

SIZE

4XS/3XS | 2XS/XS | S/M | L/XL | ITEM

544216002











RASH GUARD LOOSE FIT YOUTH NERO

Loosen up with this silky smooth rash guard. Whether you choose to rock it as a rash guard or shirt, you got it! Including breathable and stretchy fabric it's suitable for any water sports activity.

S | M | L | XL | ITEM

544216001

REBEL SWIMSHORT

This swim short is the shortest model in the Jobe range. This boardshort's plain and simple design is taking mix and match to the next level.

SIZE

4XS/3XS | 2XS/XS | S/M | L/XL | ITEM

314215001























IMPRESS T-SHIRT

This fresh Jobe t-shirt is sure to make heads turn!!

HOODED SWEATER

Stay comfy and warm in Jobe's sweater... Perfect for starry skies and bonfire kinda nights.

SIZE S | M | L | XL | XXL | ITEM 565115006 SIZE S | M | L | XL | 2XL | ITEM 565215001





TANKTOP

SIZE

This men's tanktop boasts a tough design with a loose fit and extra large armholes. Equally great to wear out on the water and as casual wear!

T-SHIRT LOGO

A comfortable fit and timeless design to an old favourite! Represent in style!

SIZE S|M|L|XL|2XL|

GREEN 565115005 RED 565115004 BLACK 565115003

S | M | L | XL | 2XL | ITEM





T-SHIRT WOMEN BLACK

Flaunt a super cute, fresh design in this fitted black V-neck ladies t-shirt!





CAP MEN

Rock this Jobe cap. Represent!

SIZE S/M | L/XL | ITEM

564416001



BACKPACK

This polyester backpack's basic construction allows tonnes of space inside! It includes a compartment for laptops up to 17 and comes with extra padding in the back, bottom and shoulder straps.

ITEM


224313002



WET GEAR BAG

Keep your wet vest, suit and more gear in a dry, quick and easy way. This heavy duty and waterproof tarpaulin circle bag has a cord drawstring closure and two webbing handles so that it's easy to carry.







AERO SUP 10.0 PACKAGE

CONTENT Board, Rope Leash, Pump, Aluminum paddle, Nylon coated with PU Backpack with pump holder

SIZE 10'0" | **ITEM** 486616001







AERO SUP 11.6 PACKAGE

CONTENT Board, Leash Coil, Pump, Aluminum paddle, Tarpaulin Cylinder bag with pump holder Repair Kit

11'6" | **PTEM** 486416004 SIZE













SUPER NOVA KNEEBOARD

The Super Nova's molded fins and wider based tip design make for a stable and insane kneeboard. Its shock strap and DBL density absorb the shock like no other preparing you for the roughest session.

ITEM













STAGE KNEEBOARD

Making use of a profiled shape with a hybrid core, side walls and supremely lightweight fabric for the best release. Its cutting-edge technology features sharp edges, which make this the most furious board out there!

















ITEM



CHILIPEPPER KNEEBOARD

A rad new design for a wicked knee-

board. The Chilipepper is a notorious

board that's perfect for beginner to

its swallowtail designed to initiate

intermediate level kneeboarders with

turns more easily and promote spins.





252316002



SHOCK KNEEBOARD

The Shock kneeboard features a parabolic twin tip for maximum lift and smooth transitions that allow you to pull of the sharpest tricks.

ITEM 252716001





JUSTICE KNEEBOARD

Renewed with a state-of-the-art design you can choose between a fresh green and blue Justice. Making use of an ergonomic seat pad you'll be able to continually ride comfortably. This kneeboard definitely does justice!



KNEEBOARD COMBO

This kneeboard rope is outfitted with a small grip lock behind the handle hook for easy starts. It's ideal for all levels of kneeboarding!



PADDED KNEEBOARD BAG

This fully padded is made to fit all Jobe kneeboard sizes and comes with an additional compartment for extra gear. The hidden padded backpack straps make it easy to carry.

GREEN ITEM 252516003 | **BLUE** 252516002 ITEM 210008011 221613001



















SHOCK KNEEBOARD PACKAGE

CONTENT Shock Kneeboard | Transparent Kneeboard Bag | Universal Vest Blue | Kneeboard Combo

ITEM 258813002



JUSTICE KNEEBOARD PACKAGE BLUE

 $\textbf{CONTENT} \qquad \textbf{Justice Kneeboard Blue} \ | \ \textbf{Transparent Kneeboard Bag} \ | \ \textbf{Universal Vest}$

Blue | Kneeboard Combo

ITEM 258816003



JUSTICE KNEEBOARD PACKAGE GREEN

CONTENT Justice Kneeboard Green | Transparent Kneeboard Bag | Universal Vest

Yellow | Kneeboard Combo

ITEM 258816004

















OMNIA

Not enough storage in your boat to fit all your gear or tired to drag those hefty skis in and out every single day? The Omnia is your all-in-one solution! Ready to be used as a kneeboard, ski, wakeskate/board AND wakesurfer, this lightweight board adds a whole new dimension to multifunctionality. Compression molded out of PU foam and fiberglass, this family focused board can be used with great variety. Suited for all skill levels.

ITEM

252115001



OMNIA HANDLE

Meet the Omnia handle: a handle specifically designed for the multi-purpose Omnia board. From starting up easy with the special Tow bar to ending your day with a Wake Surf session using the featured 10' Surf Loop. This handle is fit for every task!

ITEM















MODE COMBO SKIS

Do you breathe skiing? These high-end skis are perfect for some serious combo skiing but also enable you to transition into free ride slalom skiing smoothly. Featuring direct mount bindings, a v-bottom and aluminium fins this ski gives you perfect control and comfort to maximize performance.

SIZE 67" | **ITEM** 203216001





















HEMI COMBO SKIS

These injection moulded skis with foam lined adjustable bindings are supremely versatile and can be used as either combo skis or entry level slalom skis. Its tunnel bottom and wider tip profile make for a superb entry level combo.

ALLEGRE COMBO SKIS

The Allegre combo skis are the perfect blend of strength and control for both combo as entry-level slalom skiing. Making use of our adjustable horse shoe bindings and tunnelled bottom this ski guarantees unlimited fun every session. Not to forget, you can pick a favourite out of four colours.

SIZE

59" | 62" | 65" | **ITEM**

202416001

67" (All colors) 59" (Red)

YELLOW BLUE RED

203316001 203316002 203316003



























ALLEGRE COMBO SKIS PACKAGE

CONTENT Allegre Combo Skis | Watersport Flag Flame Orange | Kick Off Rope Yellow | Transparent Combo Bag | Universal Vest Yellow

SIZE 67" | **ITEM** 208816005

HEMI PACKAGE

CONTENT Hemi Combo Skis| Kick Off Rope || Watersport Flag Flame Orange | Classic Nylon Vest | Transparent Combo Bag

SIZE ITEM 208816004





ALLEGRE COMBO SKIS BLUE PACKAGE

CONTENT Allegre Combo Skis | Watersport Flag Flame Orange | Kick Off Rope Yellow | Transparent Combo Bag | Universal Vest Blue

SIZE 67" | **ITEM** 208816001

CLASSIC PACKAGE

CONTENT Classic Combo Box | Classic Combo | Classic Handle | Watersport Flag Flame Orange | Classic Nylon Vest

67" | ITEM SIZE 208813001



ALLEGRE COMBO SKIS PACKAGE

CONTENT Allegre Combo Skis | Watersport Flag Flame Orange | Kick Off Rope Yellow | Transparent Combo Bag | Nylon Vest Red

This heavy duty polyester bag fits all 67 combo skis. It features a removable shoulder strap which makes it easy to carry and water drains so it's fast drying.



COMBO BAG

59" | 67" 208816003 67" RED 208816002

ITEM





HEMI TRAINERS

The ultimate way for kids to get into skiing! Use the accessory Trainers' two-handled towrope and detachable stabilising bar to have an easy and safe start.

SIZE 46" ITEM 202416002















BUZZ TRAINERS

Combo pair with a detachable stabilizing bar to learn your kids to ski!

SIZE 46" ITEM 203415002











BUZZ SKI SKIMMER

The Jobe Buzz has been constructed with a large wooden surface area for learning how to ski the safe and easy way. Its Formica top and base are made to be extra durable and the skimmer comes with a towrope with two handles for better control.

ITEM 203415001















SKI COMBO KICK OFF

Jobe's Kick Off rope is an all-purpose, recreational rope suitable for all water sports.

ITEM 210006001



SKI COMBO TRANSFER

RED 211214003 GREEN 211214004 BLUE 211214005



WATER SPORTS BRIDLE WITH HOOK

Super strong bridle with float to keep the rope away from the propeller.



WATER SPORTS BRIDLE

Super strong bridle with float to keep the rope away from the propeller.

WITH PULLEY

210209002

WITHOUT PULLEY

210207001



































WEBBING BUNGEE DOCK TIE

Nylon webbing with bungee cord for shock absorbtion.

ITEM 210808002



SKI FLAG FLAME ORANGE

Bright coloured flag to let people know someone is skiing behind your boat.

210305001 ITEM



ROPE BRIDLE STAINLESS STEELS

Floating pulley keeps rope away from propeller and provides a smoother ride.

210015001 12FT



Floating pulley keeps rope away from propeller and provides a smoother ride.

ITEM 210101070

































SLALOM SKIS

ADULT 110 BINDINGS 114 ROPES & HANDLES 116 GLOVES 117

Slalom is in our blood and when it comes to performance we didn't take any shortcuts. With notable features such as full carbon layup construction and unparalleled binding comfort and control you can see we mean business. Our ropes, handles and gloves have been no exception with attention to detail and design. Whether you're just starting out or competing with the pros, this range has you covered!





ROGUE SLALOM SKI

The Rogue slalom ski has been a hit since its first introduction to the Jobe range! It's meant for advanced to professional skiers. It features a new super lightweight core and carbon graphite construction. Its incredible angle through the wakes will allow you to be wide and early for the next buoy, giving you all the time in the world to turn your off-side into your on-side. It comes with a competition fin and handy screwdriver set to adjust the position of your Rogue bindings.

65" | 66" | 67" | **ITEM**

262316006



SIZE











DEFIANT SLALOM SKI

The Defiant defines slalom fun as it's the perfect ski for intermediate carving. Its full concave bottom design rolls into a specially designed bevel, which makes the ski rock solid both on edges as in turns. Its stable flat spot allows the least amount of body movement and lets the ski edge to your likings.

SIZE 65" | 67" | 68" | ITEM 262316001



FLORA SLALOM SKI

This ski is great for carving to advanced slalom skiing. The Flora features all design characteristics with added surface area; it's loaded with performance and stability. This slightly softer ski features a flex pattern for lady skiers. The slightly wider profile allows the ski to carry more speed in turns while still having the edge design of the higher end skis!

SIZE 65" | 67" | ITEM 262316002



BARON SLALOM SKI

The Baron is designed to enjoy carving to intermediate slalom skiing levels of riding. With its fibreglass layup and a slightly narrower tail, the back of the ski sits deeper in the water, allowing the ski to initiate turns easier. The combination of design and performance gives this ski a large sweet spot; creating a stable ride.

65" | 67" | 69" | **ITEM**

262316005



MODE SLALOM SKI

SIZE

This ski offers a wider tip profile and comes with added channels and narrow tails for a smooth transition from combo skiing to free ride slalom skiing. The Mode combo skis are equipped with direct mount ski bindings and EVA foot beds for perfect control and comfort.

SIZE 67" | ITEM 262516001







PADDED SHAPED SLALOM BAG 65"- 69"

"This heavy duty polyester bag is padded throughout the entire bottom. It fits shaped and any other type slalom ski with a tail to mid zipper and comes with a large separate bindings compartment. Its shoulder strap makes it easy to carry and the water drains make it fast drying."



NEOPRENE SLALOM BAG

This easy to use, 2.5 mm neoprene bag fits all Jobe slalom skis. It comes with a tie-down strap and keeps your ski protected.

ITEM 221113001 ITEM 221113002









RTP ALUMINIUM

This aluminium, pivoting Rear Toe Plate provides leverage and increased edge control. It's designed to suit any skier; from beginner to pro. The molded ergonomic, soft foam footbed and customisable strap ensure a superior fit.

RTP NYLON

This nylon, pivoting Rear Toe Plate provides leverage and increased edge control for beginner to pro skiers. The molded ergonomic, soft foam footbed and customizable strap ensure a superior fit. This RTP features a sole design, which also makes it a great fit with the exclusive Rogue ski and binding.

ADJUSTABLE RTP NYLON

Built to fit any foot size, with a customizable velcro strap for superior fit this nylon, pivoting and adjustable Rear Toe Plate provides all the needed comfort.

SIZE MINI | STAND | XL ITEM 330016001

SIZE MINI | STAND | XL ITEM 330816002

SIZE ITEM 333116002

STAND















FOCUS BINDING

This clean and reliable binding is well suited for any beginner to intermediate skier as it includes all the necessary specifics for a sick session. The flexible panel on the heel makes it truly comfortable and offers great support.

FLORA BINDING WOMEN

This binding is a real gem combining comfort and performance. With a lightweight and flat aluminium base plate your feet are even closer to the ski, therefore giving you most control and feeling during a water sports session. Its soft ergonomic shaped footbed gives you maximum comfort.

ROGUE BINDINGS

Quality at its core, enlighten your feet with a pair of Rogue bindings. These bindings have three levels and blends of foam to provide precise performance, superior impact resistance and pro level support! These bindings allow you to slalom like a true pro.

COMFORT BINDING

This is a performance built, comfort managed boot to make skiing enjoyable for everyone. Its easy entry and snug, relaxed fit make it a binding that riders of all levels can depend on! The bungee cord enables safe emergency ejects. The ladies binding has a modified inner liner specially designed for ladies feet.

SIZE STAND | XL ITEM 333116003

SIZE 5/8 | 8/11 ITEM 333116001 SIZE 8/8.5 | 9 | 10 FRONT LEFT 333016001 333016002 FRONT RIGHT

REAR LEFT 333016003 REAR RIGHT 333016004 SIZE 5/8 | 8/11 | 11/14 FRONT 333113001









































SPORT SERIES SECTIONED

Slalom rope and handle with detachable sections according to competition standards.

2 SECTION 210001054 5 SECTION 210808003 8 SECTION 210001052













Jobe's section rope has the market's lowest elongation and highest break strength. It's the official rope of the International Pro Tours.

8 SECTION 210000019 **10 SECTION** 210000020















B2 SPECTRA HANDLE

This B2 Spectra Handle is suitable for all levels of skiing and comes with a superior grip. The rope protection grommet inside the handle reduces rope wear.

24MM 210008013 **26MM** 210008014 ELLIPTICAL 210008012 RADIUS 210008015















ROGUE PRO HANDLE BLUE

This is a top of the line slalom handle, manufactured with an extra strong double-D aluminium bar and comes equipped with a durable and extra tacky rubber grip.

26MM 211112001 27.4MM 210512001





15 EASY UP DEEP V DELUXE

Comfy Eva grip and float coupled with our 70ft mainline makes for a very slick rope and handle combo that makes slalom starts easier than ever!

15" 210008007

















ROGUE GLOVES

These gloves feature pre-curved fingers with padded fingertips for better grip and comfort. They're also non-slip and thin, yet equally durable because of the Amara and Ralvec fabrics.

SIZE XS | S | M | L | XL | 2XL | ITEM 341113002



NATION AND ADDRESS OF THE PARTY OF THE PARTY

PALM PROTECTORS

These palm protectors provide an extra neoprene layer for underneath your gloves to protect your hands from forming calluses and blisters.
One size fits all!

 SIZE
 One size

 ITEM
 340807002



STREAM GLOVES

Strength and softness are combined in these gloves with suede fabric palms. They also come with knuckle protection on top of the glove and a webbing strap with Velcro closing.



PRO GLOVES SILICONE

These non-slip gloves with silicon-printed palms for extra grip are super thin yet equally durable because of the Amara fabric.

SIZE XS | S | M | L | XL | 2XL | ITEM 340410001



PROGRESS GLOVES WOMEN

Enjoy the option of cutting your full covered finger design to a ¾ finger design! These non-slip gloves are thin, yet equally durable because of the Amara fabric in the palms.

 SIZE
 XS | S | M | L | XL

 ITEM
 341113001



PROGRESS GLOVES SWATHE

These short model gloves give you for more freedom of movement and feature a segmented finger design. They come outfitted with padded panels and nonslip Amara.

 SIZE
 XS | S | M | L | XL | 2XL

 ITEM
 341713001



PROGRESS GLOVES RALVEC

These ergonomically fitted gloves for men come with the option of cutting back the full-covered finger design to a ¾ finger design. They're non-slip because of the Ralvec fabric.

 SIZE
 XS | S | M | L | XL | 2XL

 ITEM
 341113003



RUTHLESS GLOVES SUCTION

These short model gloves come with added panels and a nonslip palm (amara fabric) for extra grip. The segmented finger design allows for more freedom of movement.

 SIZE
 XS | S | M | L | XL | 2XL

 ITEM
 341713002

















MADDOX WAKEBOARD SERIES

Austin Hair is a performance minded guy always pushing the envelope and aiming to improve, much alike the Maddox a competitive wakeboard made to constantly perform. The Maddox is relentless and won't fall short nor disappoint, this is without a doubt the board to ride behind your boat.

138 | 142 | **ITEM**

272316005



SIZE











PROLIX BOATING WAKEBOARD

The Prolix's insane graphic is just as rad as the board itself! With an aggressive hybrid rocker, a damage-resisting base and flexy tip and tail this board is built for a solid shred session, hitting waves, kickers and sliders.

SIZE ITEM 134 | 138 | 143 272516001













TREAT BOATING WAKEBOARD

Utilizing a grind base and aggressive hybrid rocker the Treat is a blast behind boat but greatly shredable at cable as well. With added stiffness it's super reactive, fast yet stable making it an all-round firm board ideal to hit waves, kickers and sliders without a care in the world.

SIZE ITEM

134 | 138 272516002













PARADOX (YOUTH)

Small sized wakeboard designed for all young guns out there! Reliable solid core and a continuous rocker for controlled pop

Package: Paradox Green + Vanity Binding 4/7

SIZE ITEM PACKAGE













BASIC WAKEBOARD BAG

This heavy duty polyester bag features an extra-long zipper for easy access and water drains so that it's fast drying.

ITEM 221313003



WAKE TRAILER BAG

Top of the line! This fully padded, heavy duty polyester bag features strong webbing handles for easy transport and all-terrain wheels for stability on any surface. Its inner pockets are perfect for your towels, wetsuit, vest or anything else you need for a day of riding. It's made to fit multiple wakeboards and wakeskates with its board security straps for safe handling.

ITEM 221313001



PADDED WAKEBOARD BAG

This fully padded, heavy duty polyester bag features strong webbing handles for easy transport. It's made to fit all Jobe wakeboards and comes with an added space op top to store wakeboard with mounted bindings. The hidden padded backpack straps make it easy to carry and its extra compartments are perfect for any additional gear.

WHITE PINK







LOGO WAKEBOARD SERIES PACKAGE

PACK. A Logo Wakeboard Series Maze Bindings Wakeboard Rope Transp. Wakeboard Bag

PACK. B Logo Wakeboard Series Maze Bindings

BLUE - A 278816014 BLUE - B 278816015 RED - A 278816012 RED - B 278816013











UNIX WAKEBOARD PACKAGE

CONTENT Unix Wakeboard Red Republik Bindings

 SIZE
 133
 278816001

 137
 278816002

 141
 278816003





VANITY WAKEBOARD MEN PACKAGE

CONTENT Vanity Wakeboard Men Unit Bindings

SIZE 131 136 141





ARTIST WAKEBOARD PACKAGE

CONTENT Artist Wakeboard
Unit Bindings

 SIZE
 132
 278816009

 137
 278816010

 142
 278816011





TERRA JR WAKEBOARD PACKAGE

CONTENT Terra JR Wakeboard
Unit Bindings





VANITY WAKEBOARD WMN.PACKAGE

CONTENT Vanity Wakeboard Women Cloud Bindings

SIZE 131 136 278816007 278816008





JINX JR WAKEBOARD PACKAGE

CONTENT JINX JR Wakeboard Unit Bindings

 SIZE
 128

 ITEM
 278816017



















SNEAKER MEN

SNEAKER WOMEN

SIZE

6 | 7 | 8 | 9 | 10 | 11 | TEAL BLUE

TEAL BLUE Cool Gray Pirate Black 396816001 396816004 396816002 6 | 7 | 8 | 9 | ITEM







EVO SKINS

SIZE

EVO BINDING

 SIZE
 M | L
 TEAL BLUE
 397016004

 PIRATE BLACK
 397016001
 COOL GRAY
 397016002

 INDIAN RED
 397016003





HOST BINDINGS VELCRO BLACK

The Host bindings are the cream of the crop featuring industry leading comfort. Making use of three velcro straps, which are built directly into the boot, you can enter and exit the bindings insanely smooth.













SIZE



REPUBLIK BINDINGS

Jobe's Republik bindings are THE

entry level bindings! They provide all

simple. The Republiks not only have a

snug fit and feel, but also come with

all the bells and whistles for a great beginner to the intermediate ride.

the support you'll need... plain and





5/8 | 8/11 | 11/14

393115005



SIZE

ITEM



UNIT BINDINGS



With a cool renewed design the Units'

are built for riders of all levels. These

open toe bindings are adjustable in

size making them accessible for a

large range of foot sizes.



5/8 | 8/11 | 11/14

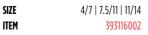
393116001





HOST BINDINGS DUAL LACES

Spoil yourself with the crème-de-lacrème of open toe bindings and experience comfort of unknown heights! Outfitted with dual laces and a flashy design these bindings offer best support and fit through thick and thin.















CLOUD BINDINGS

A great board asks for exceptional bindings. These adjustable open toe boots are built for shredettes looking to progress, offering supreme comfort and support to make your next big trick feel effortless.

SIZE 5/8 W0 | 8/11 W0 393116005












TREAT BINDINGS

Women's wakeboarding is at an alltime high and this asks for a wicked pair of bindings. Ladies, can we get your attention for this Treat. These open toe boots are outfitted with three super sturdy velcro straps and include a marvellous design that most definitely sticks out.

SIZE 5/8 W0 | 8/11 W0 393116007











PE COATED SPECTRA ROPE

75 ft of non-stretch goodness while retaining the ability to float and allowing you to adjust rider length.

WAKE ROPE SPECTRA

This 75 ft mainline rope includes one 60 ft section with three 5 ft sections.

WAKE ROPE PVC COATED SPECTRA

This PVC coated rope is non-stretch. super stiff and totally tangle free!

ITEM 211315001 211314001

ITEM

211313007









ITEM



















WAKE COMBO CORE

This wake rope comes with a V-grip. It's a wakeboard rope and handle combo for advanced riders; its sections offer multiple riding options.

PINK 211314011 **GREEN** 211314007 BLUE 211314004

WAKE COMBO PRIME

This entry level wakeboard set's rubber grip provides a lively feel. Its pencil EVA floats keep it clear from propellers and make it easy to retrieve.

BLUE 211314003 RED 211314006

WAKE COMBO ELITE

This set is made for experienced riders. It has a comfortable and grippy handle. Its many sections help to find your perfect rope length.

ITEM

211314005

































WAKE HANDLE PRO

a leather outer layer.





WAKE HANDLE FRONTIER

The Frontier is a 4 mm EVA foam molded handle with a diamondstitched leather outer layer. It's extremely lightweight and grippy.

211314008



THE TOUCH SUBLIMATED HANDLE

A pro-grade wakeboard handle with a 15 grip featuring sublimated graphics and tacky grip ensure maximum hold and control for handle pass tricks.





THE LEATHER STICK HANDLE

This handle features a perforated leather grip. Its layup consists of a smooth 4 mm EVA foam layer underneath the outer leather layer.

ITEM

211314010

ITEM

















ITEM













The extremely lightweight molded

Pro Wake Handle is made out of soft

and grippy 4 mm EVA foam and rocks















ITEM





















SOURCE WAKESURFER

The Source uses a 9-layer maple plywood laminate construction and is a super stable wakesurfer making it fun for the whole family!

EXUS WAKESURFER

Go wireless and manoeuvre with style. This wakesurfer's 9-layer maple plywood laminate construction features a kick pad for maximum grip making your feet stick while speeding through the sharpest turns.

ITEM

582316001

ITEM

582316003















FADE WAKESURFER

The Fade has a progressive shape that utilizes a lightweight EPS core for quick response. The balance between the right thickness and length for best manoeuvrability and floatation make this wakesurfer supremely suited for seasoned surfers.



WAKESURF ROPE

This wakesurf rope's weave is thicker than the mainline, so that you can hold on better when looking for that sweet spot on the wake.

ITEM

582316002

ITEM





















SAVAGE WAKESKATE

The Savage features a 9-layer maple plywood laminate construction. Featuring two 0.9" centre fins, this is the go-to entry-level wakeskate. Oh and have you seen its brutal design?!

109 | 114 | **ITEM**

EXCEED WAKESKATE

Big-Spin or kickflip, with a high concave EVA deck and 14-layer maple plywood laminate construction this wakeskate provides most control and stability for your next trick session.

SIZE 572316001 SIZE 109 | 114 | **ITEM** 572516001





























SLAM WAKE HELMET

Choose from various colour to complement your outfit. Its soft brushed nylon fit pads at the sides and top and nylon plastic size adjusting belt make for a great fit, staying comfortable whenever, wherever and always staying in place like it should.

HUSTLER WAKE HELMET

Comfy CE approved helmet specially made for water sports. Safety first!

SIZE XS|S|M|L|XL|

370016004 RED BLACK 370016001 BLUE 370016003 PINK 370016005 GRAY 360016002

SIZE S | M | L | XL | ITEM

























ADDICT TOWER 1.6 POLISHED

This tower has 2 diameter aviation-grade aluminium tubes and two side-arms with an integrated and uniquely shaped wakeboard rack. This model has mounting blocks with rubber washers (connection with the boat) for a stronger and more durable connection.

It's made to fit on any boat from 76 - 108 in width and can also be folded down above the horizontal side bars. Its telescopic top section is made with 2 diameter tubing. This tower will fit any boat deck from 76 / 193 cm to 108 / 274 cm in width.

ITEM

405413001



ADDICT TOWER 1.3

This tower is the best looking tower on the market, hands down. It's manufactured out of the best aviation-grade aluminium available AND is higher than other towers, giving you extra airtime and more space inside the boat. The 2 tubes connect to its horizontal bars, which run parallel to most window-lines, making the tower more rigid and stable.

It fits on boats from 76 - 108 wide. The 1.3 model has improved mounting blocks (connection with the boat) for a stronger and more durable build. It fits boat decks from 76/193 cm to 108/274 cm in width and is made from aluminium, increasing corrosion resistance and surface hardness. The whole tower can be folded down for winter storage.

ANODIZED POLISHED

400709009 400708004



ADDICT TOWER 1.1

This tower is manufactured with 2 diameter aviation-grade aluminium tubes and easily folds down completely. The tower has polished mounting blocks (connection with the boat) and is very easy to install. It looks super stylish on any boat and is hard to match in price and performance! Its telescopic top section with 2 diameter tubing fits boat decks from 76/193 cm to 108/274 cm in width.

ITEM



WAKE-/KNEEBOARD RACK

This Jobe swivel wake/kneeboard rack is super easy to mount on your tower and can be mounted at any desired angle. Its bungee cord securely holds the boards and the rubber layer in between the forks protects your boards. This wake/kneeboard rack is finished with a high-polished aluminium.



SWIVEL BOARD RACK

This high-polished aluminium Jobe swivel board rack fits Ø 1.875"-2" tubing and can be mounted at many different angles. Its bungee cord securely holds 2 boards and the rubber layer in between the forks protects your board.



SWIVEL WATERSKI RACK

This exclusive designed for Jobe swivel waterski rack fits Ø 1.875"-2"tubing and has a super easy system to connect and disconnect. It can be mounted at any desired angle. The rubber layer in between the forks protects your waterskis at all times. This waterski rack is finished with a high-polished aluminium.



PIV. SWIVEL BRD RACK ANODIZED

This exclusively designed pivoting swivel board rack provides quick and easy access to your boards. It swings your boards towards you in a 90-degree angle from the tower. It fits Ø 1.875"-2" tubing and can be mounted at any desired angle. The bungee cord securely holds two wakeboards or wakeskates and the rubber layer in between the forks protects your board.

ITEM

405613007

ITEM

405613004

ITEM

405613006

ITEM

405614001



LAUNCH PAD WITH PUMP

This UV-resistant, heavy duty vinyl pad has an inner bladder, protection cover and lock tight straps, for easy refills. A 12V water pump comes included.



CONTOUR FENDER BLACK

These fenders stay put and stow under boat seats. They hinge to wrap around the gunwale and hull, following the contours of the boat. The fenders are constructed of a marine-grade tri-laminate cover with closed-cell foam inside. There's a tough polycarbonate grommet at each end for hanging from cleats.



PWC FENDER

This fender is engineered specifically for PWC. It hinges in the centre to better protect your PWCs body from docks designed for bigger boats. It hooks under the rub rail with a molded acetyl hook integrated into the back of the fender. If not, simply thread the strap though the rubber block provided and place it inside the PWCs storage compartment, then shut it. The block holds the strap perfectly and will not damage the body. We recommend 2 fenders per PWC.



ANCHOR SACK

The Anchor sack is ideal for anchoring PWCs in shallow water to keep the impeller off the beach. Fill up this super durable tri-laminate Anchor sack with up to 14 kg/35 pounds of rocks or sand, drop it and its buoy will mark the spot. Tie-ups are easy with the 6 ft long rope and oversized finish friendly acetyl snap hook.

ITEM 40080000

400800002 ITEM

L | XL 400014005 ITEM

400014010

ITEM



BOAT MIRROR

This fully adjustable convex mirror with quick-mount system is meant to be installed just above or below the windscreen or on the dashboard. It's a universal model mirror.





SAFETY MIRROR

ITEM

This universal interior mirror mounts just above or below the windscreen. It fits frames from 5 / 8" (1.1 cm) to 1.0" (2.5 cm) thick and is fully adjustable with its anti-scratch quick mount bracket.

420805003



CURVED MIRROR ARM W. MIRROR

This easy to mount mirror fits on all Jobe towers and any other tower with 1.875"-2" tubing. It's curved for a larger viewing area and increased safety.

ITEM 400710004



SUCTION CUP MIRROR

This fully adjustable mirror stays in position without any holes to drill, or even using any tools! It simply attaches to any clean, non-porous surface; e.g. dashboard, console or windscreen mount. Absolutely scratch free!

ITEM 420709001



EXTREME MIRROR

This mirror fits windshield frames from 3 / 8" (10 mm) to 1-1 / 4" (32 mm). It's a multi-lens mirror with one stationary and two adjustable lenses. The ball & socket tension adjustment knob keeps the mirror in place. Its bracket mounts to both rectangular and rounded windshield frames from 3 / 8" (10 mm) to 1-1 / 4" (32 mm) and it's meant to be installed just above or below the windscreen.



BULLET SPEAKERS

These speakers match your Jobe tower. The rubber layer behind both speaker grills prevents water from coming in. They are 6.5 Coaxial waterproof speakers with an internal wiring system.

Mounting diameter Ø 155 mm.

Technical specs: Nominal Impedance 4 ? +/- 15%, Dc Resistance 3.6 ?, Nominal Power Handling 60, Max. Power Handling: 120 W.



BOAT BIMINI ALU UV COATED NYLON TOP

This Bimini is easy to install and provides maximum protection against the sun. It mounts directly onto the surface of your boat deck and is available in a lightweight aluminium frame version, with protective UV coated nylon top.



ADJUSTABLE PRO SKI PYLON

This pylon is an adjustable short ski tube for any boat. Its telescopic brace arms adjust from 33" (83.5 cm) up to 57" (144 cm) and its main pylon adjusts from 34" (86 cm) up to 58" (147 cm) tall. Made from stainless steel with a Delron swivel top...

Quick and easy to disconnect.

420806001 IT

ITEM 400709001

SIZE ITEM S | M | L 400816001

ITEM

MEN

WETSUITS	NEOPRENE WE	AR					
SIZE	EURO	HEIGHT FT	CHEST INCH	WAIST INCH	LENGTH CM	CHEST CM	WAIST CM
XS	46	5'4"-5'7"	34 - 37	26 - 30	163 -170	86 -94	66 -76
2	48	5'7"-5'10"	35.5 - 38	27 - 31	170-177	88 -97	69 -79
М	50	5'8"-5'11"	36.5- 39.5	29 - 33	174-180	93 -100	74 -84
MT	50	5'11''-6'2''	36.5- 39.5	29 - 33	180-186	93 -100	74 -84
L	52	5'11''-6'2''	38-41	30 - 34	180-186	97 -104	76 -86
LT	52	6'2"-6'4"	38 - 41	30- 34	186-192	97 -104	76 -86
XL	54	6'2"-6'4"	38.5 - 41.5	31 - 35	186-192	98 -105	79 -89
2XL	56	6'3"-6'5"	41- 43.5	33 - 37	188-194	104 -110	84 -94
3XL	58	6'4"-6'6'	43 - 44.5	34 - 38	192-197	109 -115	86 -96
4XL	58	6'4"-6'6'	43 - 44.5	34 - 38	192-197	109 -115	86 -96

SWIMSHORTS CASUALSH	ORTS						
SIZE	XS	2	М	L	XL	2XL	3XL
JEANS SIZE	28	30	32	34	36	38	40

RASHGUARE	S TOPS						
SIZE	EURO SIZE	HEIGHT FOOT	CHEST INCH	WAIST INCH	HEIGHT CM	CHEST CM	WAIST CM
XS	46	5'4"-5'7"	34 - 37	26 - 30	163 -170	86 -94	66 -76
2	48	5'7"-5'10"	35.5 - 38	27 - 31	170-177	88 -97	69 -79
М	50	5'8"-5'11"	36.5- 39.5	29 - 33	174-180	93 -100	74 -84
L	52	5'11''-6'2''	36.5-39.5	29 - 33	180-186	93 -100	74 -84
XL	54	6'2"-6'4"	38 - 41	30-34	186-192	97 -104	76 -86
2XL	56	6'3"-6'5"	41- 43.5	33 - 37	188-194	104 -110	84 -94
3XL	58	6'4"-6'6'	43 - 44.5	34 - 38	192-197	109 -115	86 -96

VESTS								
	SEGMENTED	VEST ISO	STRETCH VES	T MEN ISO	NEO VEST ISO		COMP VEST	S
SIZE	CHEST CM	WEIGHT	CHEST CM	WEIGHT	CHEST CM	WEIGHT	CHEST	CHEST INCH
XS							87 - 91	34.3 - 35.8
S	88-95 CM	40-60 KG	80-90 CM	50-60 KG	80-90 CM	50-60 KG	92-96	35.9 - 37.8
М	95-101 CM	50-70 KG	90-100 CM	>60 KG	90-100 CM	>60 KG	97-101	37.9 - 39.8
L	101-107 CM	60-80 KG	100-110 CM	>70 KG	100-110 CM	>70 KG	102 - 106	40 - 41.7
XL	107-114 CM	>70 KG	110-120 CM	>70 KG	110-120 CM	>70 KG	107 - 111	41.8 - 43.7
2XL	114-120 CM	>70 KG	120-130 CM	>70 KG	120-130 CM	>70 KG	112 - 116	43.8 - 45.7
3XL	120-127 CM	>70 KG	130-140 CM	>70 KG	130-140	>70 KG		
4XL			140-150 CM	>70 KG				

ACCESSORIES

SHOES, BOOTS AND SOCKS									
ZU	4.5	5.5	6	6.5 - 7	7.5 - 8	8.5 - 9.5	10	11	12
UK	4	5	5.5	6	6.5 - 7	7.5 - 8.5	9	10	11
EU	36	37	38	39	40 - 41	42 - 43	44	45	46
S/M/L				<\$		<m< td=""><td></td><td></td><td><l< td=""></l<></td></m<>			<l< td=""></l<>

DISCOVER SH	DISCOVER SHOES										
US	4.5	5.5	6	6.5 - 7	7.5	8	8.5	9.5	10	11	
UK	4	5	5.5	6	6.5	7	7.5	8.5	9	10	
EU	36	37	38	39	40	41	42	43	44	45	

GLOVES		
SIZE	CM	INCH
XS	15-18	6-7
S	18-20	7-8
М	20-23	8-9
L	23-25,5	9-10
XL	25,5-28	10-11
XXL	28-30,5	11-12

HELMETS			
SIZE	CM	INCH	
ZX	53 - 54 CM		
2	55 - 56 CM		
М	57 - 58 CM		
L	59 - 60 CM		
XL	61 - 62 CM		

WOMEN

WETSUITS	S						
SIZE	EUR0	HEIGHT FT	CHEST INCH	WAIST INCH	LENGTH CM	CHEST CM	WAIST CM
XS	34	5'2"-5'7"	28" -31'5"	22'5" -26'5"	158 -170	72-80	60 -68
2	36	5'3"-5'8"	30" -34"	24" -29"	160 -172	77-86	62 -74
М	38	5'4"-5'10"	32"-35'5"	25'5" -30"	162 -176	82-90	65 -77
L	40	5'6"-5'11"	33" -36"	27" -31"	168 -180	84-92	69 -79
XL	42	5'8"-6"	35'5" -38'5"	28'5" -31'5"	172 -182	90-98	72 -80
2XL	44	5'9"-6'1"	37'5" -40"	30" -33'5"	174 - 184	96-102	76 - 85

SWIMWEAR	CASUAL WEA	R					
SIZE	EURO SIZE	HEIGHT INCH	HEIGHT CM	CHEST INCH	CHEST CM	WAIST INCH	WAIST CM
ZX	34	5'2"-5'7"	158 -170	28" -31'5"	72-80	22'5" -26'5"	60 - 68
2	36	5'3"-5'8"	160 -172	30" -34"	77-86	24" -29"	62 -74
М	38	5'4"-5'10"	162 -176	32"-35'5"	82-90	25'5" -30"	65 -77
L	40	5'6"-5'11"	168 -180	33" -36"	84-92	27" -31"	69 -79
XL	42	5'8"-6"	172 -182	35'5" -38'5"	90-98	28'5" -31'5"	72 -80

VESTS

AT THE TIME OF THIS CATALOGUE GOING TO PRINT WE WERE FINE TUNING OUR WOMENS VEST MEASUREMENTS AND SIZES. YOU CAN FIND THE SIZES SPECS FOR THESE PRODUCT ON JOBESPORT.

YOUTH

SIZE	WEIGHT	CHEST CM	CHEST INCH	NEWTON
INFANT	<20 KG			
CHILD	20-30 KG			
4XS	3-10 KG	<57 CM	22,44	30 N
3XS-2XS	10-15 KG	<57 CM	22,44	30 N
XS-S	15-20 KG	57-65 CM	22,4 - 25,59	30 N
M-L	20-30 KG	60-70 CM	23.62-27.56	40 N
UNI	30-40 KG	60-70 CM	23.5-27.5	
S-M	25-35 KG	55-62 CM	21.5-24.5	
L-XL	30-40 KG	62-69 CM	24.5-27	
2XL	35-45 KG	69-76 CM	27-30	
X2XL	40-50 KG	76-83 CM	30-32.5	
	INFANT CHILD 4XS 3XS-2XS XS-S M-L UNI S-M L-XL 2XL	INFANT	NIFANT <20 KG CHILD 20-30 KG	NIFANT <20 KG CHILD 20-30 KG

BOARDSHORTS								
SIZE	LENGTH CM	LENGTH INCH						
S	29,7CM	11.7						
М	30,7CM	12.1						
L	31,7 CM	12.5						
XL	32,7 CM	12.9						
2XL	33,7 CM	13.3						

YOUTH RASI	H GUARDS		
	SIZE	LENGTH CM	LENGTH INCH
BABY	4XS-3XS	<86 -92	<33.9 - 36.2
TODDLER	2XS - XS	98 - 116	38.6 - 45.7
KIDS	S - M	122 - 140	48 - 55.1
JUNIOR	L - XL	146 - 158	57.5 - 62.2

STIUSTAW		
SIZE	HEIGHT INCH	HEIGHT CM
2XS	38.6 - 40.9	98-104
ZX	43.3 - 45.7	110-116
2	48 - 50.4	122-128
М	52.8 - 55.1	134-140
L	57.5	146
XL	89.8 - 62.2	152-158
2XL	64.6	164
3XL	66.9	170

BRACES

KNEEBRACE				
SIZE	S	М	L	XL
KNEE CM	40 - 44	43 - 47	45 - 49	48 - 52
KNEE INCH	15.7" - 17.3"	16.9" - 18.5"	17.7" - 19.3"	18.9" - 20.5"

BACK SUPPORT ADVANCED										
SIZE	2X	S	М	L	XL	XXL	3XL	4XL		
WAIST CM	61 - 71	68 - 81	78 - 91	88 - 104	102 - 114	112 - 127	124 - 137	134 - 147		
WAIST INCH	24"-28"	27"-32"	31"-36"	35"-41"	40"-45"	44"-50"	49"-54"	53"-58"		

WAKE BOARDS

WAKEBOAR	SO						
BOARD	LENGTH	TIP/TAIL WIDTH	CENTER WIDTH	ROCKER + HEIGHT	INSERT SETUP	RIDER LEVEL	RIDER WEIGHT K
CONFLICT	127	28,5	38,9	2,3/3-STAGE	6" +EV0	ADVANCED	23-55
	134	30,3	41,3	2,6/3-STAGE	6" +EV0	ADVANCED	41-77
	138	30,5	42.1	2,7-STAGE	6" +EV0	ADVANCED	59-90
	142	31,7	43	2,95/3-STAGE	6" +EV0	ADVANCED	75 AND U
	145	31,7	43	3.0/3-STAGE	6" +EV0	ADVANCED	80 AND L
LIBERTY	135	30,6	42,5	2,6/HYBRID	6" +EV0	ADVANCED	41-77
	140	31,6	43,5	2,7/HYBRID	6" +EV0	ADVANCED	75 AND L
PITCH	136	28,3	42	2,6/CONTINUOUS	6" +EV0	ADVANCED	41-77
	140	29	43,2	2,7/CONTINUOUS	6" +EV0	ADVANCED	59-90
	144	29,7	44,3	2,8/CONTINUOUS	6" +EV0	ADVANCED	75 AND L
BREACH	143	29	43,5	2,9/3-STAGE	6" +EV0	ADVANCED	75 AND I
	139	28	42	2,8/3-STAGE	6" +EV0	ADVANCED	59-90
	135	27	41	2,6/3-STAGE	6" +EV0	ADVANCED	41-77
	130	26	40	2,5/3-STAGE	6" +EV0	ADVANCED	35-65
CONCORD	145	32	44	2,8/HYBRID	6" +EV0	ADVANCED	80 AND
	141	31	43	2,7/HYBRID	6" +EV0	ADVANCED	75 AND I
	137	30	42	2,6/HYBRID	6" +EV0	ADVANCED	60 - 94
	133	29	42	2,6/HYBRID	6" +EV0	ADVANCED	41-77
PROLIX	134	26,5	41	2,6/HYBRID ROCKER	6" +EV0	INT./ADVANCED	45 - 76
	138	27,25	41,8	2,7/HYBRID ROCKER	6" +EV0	INT./ADVANCED	64 - 94
GRACE	127	28,5	38,9	2,3/3-STAGE	6" +EV0	ADVANCED	23-55
	134	30,3	41,3	2,6/3-STAGE	6" +EV0	ADVANCED	41-77
	138	30,5	42.1	2,7-STAGE	6" +EV0	ADVANCED	59-90
THREAT	134	26,5	41	2,6/HYBRID	6" +EV0	INT./ADVANCED	41-77
	138	27,25	41,8	2.8/HYBRID	6" +EV0	INT./ADVANCED	59-90

MENS WAKEBO	ARD SNEAI	KERS									
US SIZE	4	5	6	7	8	9	10	11	12	13	14
EU SIZE	36	37	38	39-40	41-42	44	44	45-46	47	47.5	48.5
EVO SNEAKER	-	-	[x]	[x]	[x]	[x]	[x]	[x]	-		-
TZOH	[US 4-7 /	EU 35-39]	[US 7,5	5-7 / EU 40-	44] [US 11-14 /	EU 45-48.5	

WOMENS WAKEBOA	ARD SNEAKER!	S						
US SIZE	4	5	6	7	8	9	10	11
EU SIZE	34	35	37	38	39-40	41-42	44	45-46
EVO SNEAKER		-	[x]	[x]	[x]	[x]	-	-
CLOUD		[US 5-8 / EU 35-38,5		11	US 8-11 /	EU 38.5-43	
THREAT		[US 5-8 / EU 35-38,5][US 8-11 /	EU 38.5-43	

WAKE SKATES AND -SURFERS

WAKESKATES					
	EXCEED 41"	EXCEED 43"	EXCEED 45"	SAVAGE 43"	SAVAGE 45"
LENGTH (CM)	104	109	114	109	114
TIP / TAIL WIDTH (CM)	29,5	29,5	31	26	27,5
CENTER WIDTH (CM)	37,8	37,8	39	39,5	40,5
WEIGHT (KG)	4,04	4,44	5	3,3	4,5
ROCKER	CONTINOUS	CONTINOUS	CONTINOUS	CONTINOUS	CONTINOUS

WAKESURFERS			
	EXUS	FADE	SOURCE
LENGTH (CM)	4'11'	4,8	5'4"
CENTER WIDTH (CM)	22,2"	21,75"	19"
WEIGHT (KG)	>85KG	>85KG	>110KG
ROCKER	2,74"	1,78"	2,6"
ROCKER	2,2	2,74	3

SKIS

TRADITIONAL SLALOM SKIS JO	DBE					
SPEED	63,5	65"	66"	67"	68"	69"
28-30 MPH / 46-49 KMH	30-45 KG	45-54 KG	50-60 KG	54-64 KG	59-68 KG	64-73 KG
30-32 MPH / 40-52 KMH	40-55 KG	54-64 kg	60-70 kg	64-73 KG	68-77 KG	73-82 KG
32-34 MPH / 52-55 KMH	50-60 KG	64-73 KG	70-80 KG	73-82 KG	77-86 KG	82-91 KG
34-36 MPH / 55-58 KMH	50-70 KG	73-82 KG	75-85 KG	82-91 KG	86-95 KG	91-100 KG

WIDE TRACK SLALOM SKIS						
SPEED	65"	67"	68,5"	69"	68"	69"
21-23 MPH / 34-37 KMH	32-52 KG	36-50 KG	50-65 KG	54-68 KG	59-68 KG	64-73 KG
23-25 MPH / 37-40 KMH	46-60 KG	50-64 kg	65-80 kg	68-82 KG	68-77 KG	73-82 KG
25-27 MPH / 40-43 KMH	60-73 KG	64-77 KG	80-95 KG	82-95 KG	77-86 KG	82-91 KG
27-28,5 MPH / 43-46 KMH	72-84 KG	77-91 KG	95-105 KG	95-109 KG	86-95 KG	91-100 KG
28,5-30,5 MPH / 46-49 KMH	84-95 KG	91-104 KG	100 KG+	100 KG+		

SLALOM BI	NDINGS											
US	3.5	4.5	5	6	7-7.5	8-8.5	9	10	11.5	12	13	14
EURO	35	36	37	38	39-40	41-42	43	44	45	46		
ROGUE	-	-				[x]	[x]	[x]				
FOCUS					[US 6.5-8.5	/ EU 38.5]	[US 9	-14 / EU 43-4	8]
COMFORT	[US 11-14 / E	U 45 - 48.5][US 7,5-	11 / EU 40-	44][US 11-14 / E	U 45 - 48.5]

SLALOM SKIS					
	ROGUE	DEFIANT	BARON	FLORA	MODE
PRO	х	Х			
ADVANCED		Х	Х	Х	
INTERMEDIATE			Х	Х	х
ENTRANCE			Х	Х	х

COMBO SKIS			
	LENGTH	WEIGHT	BINDING SIZE (EU)
HEMI	59"	< 59 KG	32-40
	62"	36-73 KG	37-45
	65"	> 50 KG	37-45
TRADITIONAL	46"	< 33 KG	
	59"	< 54 KG	32-40
	67"	> 50 KG	37-45

	ZU	EU
TRAINER	<4,5	<36
JUNIOR	1-6	32-40
ADULT	5,5-11,5	37-45

KNEEBOARDS

KNEEBOARDS					
	STAGE	PROPHECY	CHILLIPEPER	SHOCK	JUSTICE
LENGHT (CM)	132	138	135	132	135
WIDTH (CM)	53	51	50	51,56	51,56
WEIGHT (KG)	4,5	8,75	8,75	7,26	6,8
STRAP	DOUBLE LOCK	DOUBLE LOCK	SINGLE LOCK	SINGLE LOCK	SINGLE LOCK
FINS	NONE	INMOLDED	NONE	NONE	NONE
HYDROHOOK	NO	NO	NO	YES	YES

TOWABLES



QUICK CONNECTER

A quick connector buckle makes it super easy and fast to connect your tube to the towrope.



2 WAY TOWABLE

Users can tube in different positions all with the same item.



HALKEY ROBERTS VALVE

The Halkey Roberts valve with double seal leak protection is the most reliable valve available.



BOSTON VALVE

One way valve with two caps.



SAFETY CHAMBER

In case of a leaking chamber, the tube will always remain floating due to the extra chamber.



FULLY COVERED

better protected against sharp objects.



EASY BOARDING

The most easy towable to climb back on to after falling off.



BOARDING HANDLES

To help you get back on the towable more easy.



MULTIPLE POSITIONS Choose your position you want like. Kneel, Sit or Lie down.



WATER DRAIN

water drain ensures a good water release from the inside of the nylon cover.



DOUBLE TOWPOINT

The load is divided over two towpoints instead of one.



NON FRICTION FLOAT

Streamlined sidefloats create less friction.

SOFTGOODS: WETSUITS, VESTS, SWIMWEAR, CASUAL WEAR



NEOPRENE VALUES

designed to give ultimate freedom of movement.



NEUTRON FLEX

Keeps you warm and flexible.



ATOM FLEX

Provides a good fit, comfort, and freedom on the water.



GYMNAST CONSTRUCTION

super soft. flexible and perfect for all water sports activities



MELTDOWN THERMO

Tnis thermo lining is used for maximum flex, warmth and comfor.



HYDROPHOBIC SKIN

Strategically positioned panels to help maintain warmth and repel water.



ANTI CHILL

better protected against sharp objects.



BUBBLEGUM SEALS

prevent water entry by utilising doublesingle barriers.



AQUA BLOCK

Helps block water entry from the top of the wetsuit.



SPARTAN FABRIC

Absorbs less water, dries quickly and is super light.



AQUA KILLER

Quick dry thermo fabric which helps water wick away from the skin.



THERMO FABRIC

For additional warmth during the colder days



EXTENDED FORCE

GBS construction combined with an extra fluid rubber tape for added durability.



COMFORT LOCK

A comfortable stitch construction that is soft on bare skin and super strong.



H20 LOCK SEAMS

Combination of glued, blindstitched and taped seams.



NYLON FABRIC

Heavy duty nylon.



ATOMIC KNEE

Ultra-resistant and ultra-high endurance kneepad.



BOMBPROOF INK

Provides extra protection on the kneepads.



DRY LOCK CUFFS

Dry Lock wrist cuffs are designed to block water entry and provide a snug and comfortable fit.



GLIDE SKIN

Both soft and comfortable! our glide skin seal prevents water entry.



NEOPRENE VALUES

A combination between a neoprene suit and a neoprene iacket.



NEOPRENE VALUES

Short zipper on the side of the vest. Unobtrusive, comfortable and easily removable.



SIDE ZIPPER

The higher the numbers the warmer your suit.



FOAM PANELS

Extra foam panels at the side of the vest for additional protection..



COMP VEST

A completely flat top for a "snappier" more lively board to binding feel.



SLACK PANELS

Split foam panels giving you extra flexibility and mobility where needed.



NEOPRENE VALUES

Our tall sizes are made to have a length suitable for taller participants.





Front panels use PVC foam; the panels on the back are made out of PE Foam.



Light foam that is made from our signature lay up.



APPROVED VEST

50N floating device, CE-approved according to ISO 12402.5.



REVERSIBLE

Wear it inside out or outside in.



UL APPROVED

A floatation device in compliance with the United Stated Coast Guard requirements.



OPTIONAL CUT

You decide the length.



NEOPRENE VALUES

The higher the numbers the warmer your suit.



NEOPRENE VALUES

The higher the numbers the warmer your suit.



NEOPRENE VALUES

The higher the numbers the warmer your suit.



NEOPRENE VALUES

The higher the numbers the warmer your suit.



QUICK DRY

Dries faster compared to reguar fabrics



H20 REPPELENT

Water repellent coating.



GYM STRETCH

4-way stretchable fabric.



UPF FABRIC

The higher the number the more protection.



NEOPRENE VALUES

The higher the numbers the warmer vour suit.



SHORT LENGTH

The number indicates the shorts length.

KNEEBOARDS



NEOPRENE VALUES

Connects you to the board.



COMPRESSION MOULDED

Lightweight compression molded products to meet our high level demands regarding design and functionality.



MOULDED FINS

To help to stay on edge when you need some extra stability.



BLENDED CORE

Tthe perfect marriage between the wood and PU.



ABS SIDEWALL

A thermoplastic sidewall construction that primarily functions to protect the core and edge from damage.



DOUBLE LOCK STRAP

To keep your strap snug at all times.



SINGE LOCK STRAP

To keep your strap tight at all times.



SWALLOW TAIL

provides more surface area from rail to rail to add speed and lift where needed most.



HANDLE HOOK

Place the handle on the hook for an easier start!



DRI DENSITY

Reduces impact by adding an extra layer absorbing and dispersing shock.

SKIS



ENTRY LEVEL

Idicates the suitabiltiv for the level of the skier.



CHEATER KIT

Minimises drag and water turbulence while still producing the same surface area. This enables the ski to slow down and drop the tail into the water during the turns..



ALUMINIUM FINS

When plastic just won't cut it.



BRIGHT FINS

Helps with visibility when your ski is upside down.



STANDARD FIN

This is our tried and true drop through aluminium fin that allows front and backwards movement with a proven performance blade shape.



COMP FIN

fully adjustable fin system gives the finest adjustments to personalise your ski to suit the individual skier...



EDGE TO EDGE

This concave is designed to generate true edge holding capability, while still maintaining real control.



TUNNEL

Utilises a narrower concave from the tail through the tip area.



V-BOTTOM

This design produces stability for the ski on starts and during skiing while the blended tail adds speed and improved turning when you want to push the limits..



Specially designed concave; blends the edge to edge concave in the tail with a unique concave under the fore-body.



PU CORE

The more traditional foam core is a molded core that still produces functionality and durability.



CARBON FIBER

The composite construction of this layup gives characteristics of a full carbon construction, but is slightly more affordable than a 100% carbon layup.



FIBERGLASS

used to give specific flex characteristics for different areas of the ski.



CARBON

Carbon/graphite is stronger. lighter and higher quality than fibreglass



GLOSS TOP

Added to enhance strength and improved resistance against surface scratches and discolouration



NEOPRENE VALUES

Our direct mount binding is our luxury boot featuring more support and a softer footbed to keep your feet as comfortable as possible.



TIP INSERTS

Our extra insert in the tip of the ski can be used for a stabilizing bar.



HORSE SHOE

The traditional combo ski binding



Injection molded products are the industry standard to help shed weight and increase strength during the manufacturing process.

WAKE



3-STAGE ROCKE

Causes your wakeboard to respond with more pop (height) when you hit the wake.



CONTINUOUS ROCKER

provides fast, smooth rides and allows you to turn more easily.



HYBRID ROCKER

the best of both worlds: fast pop and consistency.



NEOPRENE VALUES

The higher the numbers the warmer vour suit.



SOLID CORE

Functional and reliable molded polyurethane core.



CENTER FINS

React quickly and provide a better overall "edge hold".t.



PLASTIC FINS

A quick releasing and reacting profile that offers better edge hold and a smooth release.



SLIDE FINS

Nylon with fibreglass reinforced slider fins with a flat top design which prevents board damage by obstacles.



MOLDED FINS

Integrated fins improve the boards grip in the water and provide stability when landing.



ROLLED EDGE

Prevents the board from splitting at the edges.



CROSS BREED

A "Rolled edge" at the midsection which blends into sharp end rails towards the tip and tail for more "edge hold" and aggressive cuts.



HIT BASE

High Impact Technology.
Sintered damage-resisting
base, slightly harder than
the Armor Base that makes it
even faster on obstacles.



PRESS TECH

Our press technology is used to add additional surface area to the board in specific areas to help maintain speed and stability on both rails and kickers.



COMPRESSION MOULDED

This is used to ensure that each and every product is made to meet our high level demands with regard to design and functionality. Perfectly moulded every time, the best in the biz.



PU CORE

Our Polyurethane Core is used in our top level boards for its responsiveness, lightweight and durability.



EPS CORE

Lightweight core made out of EPS. Keeps the strength and durability without the added bulk!



PLYWOOD

Uses a strong, lightweight wooden board consisting of several layers glued and pressed together with the direction of the grain alternating for enhanced strength and durability.



TAILKICK

Never lose grip again! Our tail kick is designed for maximum grip to ensure your feet stay planted during hard turns.

BINDINGS



ALUMINIUM PLATE

Lightweight and flat aluminium base plate brings your feet even closer to the ski, giving you more control and feeling during a set



NYLON PLATE

Strong and reliable base plate with indestructible sidebars in which the overlay is mounted to the plate.



DUAL DENSITY

Soft ergonomic shaped footbed gives you all the comfort you need.



COMFORT INSOLE

Soft ergonomic shaped foot bed that absorbs energy overload on the water and gives you the comfort you want.



INNER LINER

Three levels and blends of foam provide a precise performance, superior impact resistance and pro level support.



FOOT CLOUD

the custom like fit, this is the liner your feet are screaming for.



PULL LOOP

Allows you to clinch down the laces to be completely locked in.



KIDNEYS

Locks your Achilles in place and helps keeping your ankle positioned properly to ensure proper foot placement and support.



ARTICULATED HEEL

Makes the upper part of the bindings flex easier with your lower legs while still giving all the necessary support you need.



DUAL LACE

Offers better support and fit because you can tighten and loosen the laces on the upper ankle and foot independently.



LACE BASE

The higher the numbers the warmer your suit. The higher the numbers the warmer your suit.



VELCRO STRAPS

Three 1.8"/ 4.5 cm heavy duty Velcro straps deliver a fast, energy saving binding entry and exit.



ADJUSTABLE

For a large range of various foot sizes. Share one pair with family and friends.



M6 INSERTS

The metric thread on the new M6 hardware means the insert in the boards can be smaller. This means we have way more room for activities!





MAINLINE HANDLE

The number indicate the length.



EVA

provides a lightweight, smooth, and soft handle.



SUBLIMATED

An excellent sticky nylon grip with a soft touch and slick graphics.



LEATHER

is extremely durable, provides excellent grip and has an EVA layer underneath for a softer feel.



PENCIL FLOAT

Slim EVA floats that improve the floatability of the handle.



V HANDLE

Deep V handles make slalom starts effortless. It keeps the ski in line with the boat and helps you while getting up.



RUBBER GRIP

The rubber grip provides a durable handle with a lively feel



DIAMETER

The number indicater the diameter of the handle



COMP STANDARD

Our competition and sport series shortings are competition standards as used throughout the world.



MAINLINE

The number indicate the length.



NEOPRENE VALUES

Spectra rope offers maximum stiffness and is ultra-lightweight. It's extremely durable, 100% non-stretching and resistant to UV, saltwater, and abrasion.



PE COATED

Includes a polyethylene coating that improves floatation; makes the rope stiffer and prevents knotting.



STRAND MAINLINE

The number indicate the strands.



DETACHABLE

Detachable sections make it easy to customize the rope length.



FLOAT

Our float keeps your rope or handle floating on the water and away from the propellor.



BREAKSTRENGTH ROPES

Maximum weight.



STAINLESS STEEL HOOKS

Our stainless steel hooks are designed to stay rust free and avoid corrosion from saltwater.



BRIDLE

This bridle is designed to be used by 1 person..



SECTIONED ROPE

The number indicates the sections.



PVC COATED

100% Dyneema braided core with a Urethane abrasion free, 100% non-stretching, snag resistant cover for the best possible wake line on the market.

HELMETS



ADJUSTABLE CHIN STRAPS

Adjustable nylon strap makes sure the helmet stays where it needs to be: On your head, to protect your melon!



EAR PADS

Ear pads provide extra protection for your ears when you need it the most, so make sure you wear them!



FIT PADSE

Soft brushed nylon fit pads at the sides and the top give extra comfort and make sure the helmet has a great overall fit.



REAR ADJUSTMENT

Nylon plastic size adjusting belt to provide the perfect fit..

