

# trinsically Safe Permissib mer Dual-Light

**Flashlight** 



Floodlight



TECHNOLOGY








These Dual-Light™ flashlights are cETLus, ATEX, IECEx, MSHA and INMETRO listed Intrinsically Safe Permissible. They each use a CREE® LED rated at 120 lumens that works in conjunction with a high-efficiency deep parabolic reflector to create a usable flashlight beam rated at 170 meters. A 120 lumens unfocused floodlight is integrated into the housing which is perfect for close-up illumination. Additionally both the flashlight and the floodlight can be turned on at the same time for maximum versatility. The dual body switches provide momentary or constant-on functionality for the flashlight and on/off functionality for the floodlight. Power comes from 3 AA batteries (not included).

> **INTRINSICALLY SAFE** PERMISSIBLE











120 Flashlight Lumens 120 Floodlight Lumens **240** Dual-Light™ Lumens

- cETLus, ATEX, IECEx, MSHA and INMETRO listed **Intrinsically Safe Permissible**
- Flashlight/floodlight/Dual-Light™
- Beam distance rated at 170 meters
- Engineered polymer housing





XPP-5422G



XPP-5422B









# Intrinsically Safe Permissible Polymer Dual-Light Flashlights

High-efficiency deep parabolic reflector

#### **FEATURES**

- Flashlight floodlight Dual-Light™
- CREE® LED technology 50,000 + hours LED life
- Momentary or constant-on flashlight
- Sharp focused beam for distance illumination
- Unfocused wide-beam floodlight for close-up illumination
- Dual-Light (flashlight & floodlight at same time) for maximum versatility
- Engineered polymer housing
- Non-slip grip
- Dual body switches
- Waterproof
- Impact & chemical resistant
- Built-in pocket/belt clip
- Includes removable lanyard
- Requires 3 AA batteries (not included)
- Available in black & green
- Limited Lifetime Warranty\*



Built in pocket/belt clip



Dual body switches



Wide-beam floodlight

## Permissible Nightstick 5422 Flashlight/Floodlight

TESTED FOR INTERIOR OF THE AIR MONTH OF

- different types.

  3) Energizer Lithium (Type L91) batteries are to be replaced by a qual
- technician only.
  4) The Model Nightstick 5422 must not be opened in areas where

ID 4003544 SECURITE INTRINSEQU

**C**€<sub>0359</sub>



SECURIE NI RINGSEQUE

LAGAS ID MI O FROPS AD 173 Ex la IMa

CLASS ID MI O FROPS E C 1736; Ex la IM 173 C

CLASS I JA III DAVI I GREPS E C 1736; Ex la IM 173 C

CLASS I ZONE O Ex la IM 173 G

MI EX LAGAS I CONE O Ex la IM 173 G

MI I Ex la IM 174 G

MI I G Ex la IM 173 G

SECRETI I 3,000 C

SECRETI

Conforms to: ANSI/UL STD 913, ANSI/UL Certified to: CAN/CSA STD C22.2 No 157 CAN/CSA STD C22.2 No 60079-0 60079-0. ANSI/UL 60079-11 ANSI/ISA 60079-26 CAN/CSA STD C22.2 No 60079-11 CSA STD C22.2 No 25

#### UPC 0 17398 80093 8 XPP-5422G XPP-5422B 800945

#### **SPECIFICATIONS**

- Lumens: flashlight-120, floodlight-120, dual-light-240
- Run-time: flashlight-17.5 hrs, floodlight-17.5 hrs, dual-light-4.5 hrs
- Beam distance: 170 meters
- Water rating: IP-X7 waterproof
- Drop rating: 2 meters
- Length: 7in, head diameter: 1.8in, handle diameter: 1.5 x 1.1in, weight: 6.9oz



#### **INCLUDED**

- Flashlight with built-in pocket/belt clip
- Removable lanyard

#### SAFETY RATING

cETLus, ATEX, IECEx, MSHA and INMETRO listed Intrinsically Safe Permissible



\*Limited Lifetime Warranty • Product is warranted to be free from defects in workmanship and materials for the original purchaser's lifetime. The Limited Lifetime Warranty includes the LEDs, housing and lenses. Rechargeable batteries, chargers, switches, electronics and included accessories are warranted for a period of two (2) years with proof of purchase. Disposable, non-rechargeable batteries are excluded from this warranty. Normal wear and failures which are caused by accidents, misuse, abuse faulty installation and lightning damage are also excluded.





# **Conformity to Type Notification**

- 1. Equipment and Protective Systems Intended for use in Potentially Explosive Atmospheres Directive 94/9/EC (ATEX)
- 2. Manufacturers Notification Number: ITS13ATEXQ7761\02
- 3. Explosion Protection concept(s) covered by this Notification: See schedule 1
- 4. Manufacturer: Bayco

Intertek, Notified Body No. 0359 for Annex VI in accordance with Article 9 of the Council Directive 94/9/EC of 23 March 1994, confirms that the manufacturer has a quality system which complies with Annex VI of the Directive.

- 5. Full details of the Audit are held on file ref: G102082763
- 6. This notification may be withdrawn if the manufacturer no longer satisfies the requirements of Annex VI. Periodic inspections form part of this Notification. Any changes to the quality documentation must be notified to the Notified Body for review to ensure that this certificate remains valid
- 7. This notification is valid until 17 April 2016 and can be withdrawn if the manufacturer does not satisfy the quality assurance re-assessment.
- 8. The CE marking shall be followed by the identification number 0359 identifying the notified body involved in the production control stage required by Article 10 [1] of the Directive 94/9/EC.
- 9. This notification may only be reproduced in its entirety and without any change.

P Moss

Certification Officer

01 May 2015

**Intertek Testing & Certification Ltd** 

This certificate may only be reproduced in its entirety and without any change, schedule included and is subject to Intertek Testing and Certification Conditions for Granting Certification.





# **Conformity to Type Notification**

Notification Number: ITS13ATEXQ7761/02

Dated: 01 May 2015

#### Schedule 1

## Product(s) for which the Manufacturer has been assessed

#### **Product**

**Type Examination Certificate** 

XPP5420 B/G XPP 5422 B/G XPP5410G XPP 5412G XPP5450G XPP 5452G XPP5454 ITS13ATEX27837X ITS13ATEX27839X ITS13ATEX27854X ITS13ATEX27928X

This Certificate is for the exclusive use of Intertek's client and is provided pursuant to the agreement between Intertek and its Client. Intertek's responsibility and liability are limited to the terms and conditions of the agreement. Intertek assumes no liability to any party, other than to the Client in accordance with the agreement, for any loss, expense or damage occasioned by the use of this Certificate. Only the Client is authorized to permit copying or distribution of this Certificate and then only in its entirety. Any use of the Intertek name or one of its marks for the sale or advertisement of the tested material, product or service must first be approved in writing by Intertek.

Intertek Testing & Certification Ltd

This certificate may only be reproduced in its entirety and without any change, schedule included and is subject to Intertek Testing and Certification Conditions for Granting Certification.





IECEx QAR Reference No.: GB/ITS/QAR13.0005/02

Manufacturer	:	BAYCO Products
Production Site(s) audited	:	BAYCO Products
Product Description		Manufacture of Ex ia flashlights
Number of Employees		Total: 30 No. involved in Ex products: 25
Scope of Audit	:	Initial Assessment ☐ Re-Assessment☐ Surveillance Assessment X
List all applicable IECEx Certificates,	1	IECEX ETL 13.0026X issue: 0 [Current] IECEX ETL 13.0026X issue: 1 [Current] IECEX ETL 13.0025X issue: 0 [Current] IECEX ETL 13.0031X issue: 0 [Current] IECEX ETL 13.0045X issue: 0 [Current] IECEX ITS 14.0036X issue: 0 [Current] IECEX UL 14.0062 issue: 0 [Draft] IECEX ETL 13.0026X issue: 1 [Current]
Electrical equipment with type(s) of protection of	:	is <b>X</b> d □ e □ m □ n □ DIP □ Other (specify) □
Audit Team Leader	:	R J Smith
Audit Date		16/17 April 2015

## Contents:

- 1 Summary Report
- 2. Audit information
- 3. Documentation Review and Assessment of Implementation
- 4. Observations

Intertek Testing and Certification Ltd.		





**IECEx QAR Reference No.:** 

GB/ITS/QAR13.0005/02

## 1. Summary Report

#### **Assessment Summary and Conclusions:**

(State the most important <u>results</u> and <u>conclusions</u> of the quality assessment)

It is to be noted that at time of audit Bayco did not hold an ISO 9001 certificate.

Bayco currently have 10 Ex certificates (6 off IEC Ex & 4 off ATEX). All production for these is currently carried out in China following work instructions. Bayco employ a local Agent to audit the four Chinese factories and employ Intertek China to test to destruction 5 of each batch, they write a comprehensive report which is submitted to Bayco prior to shipment. Bayco also carry out sample inspection of units when they arrive at Wylie factory.

This showed a high level of testing and inspection of the product. However there were some areas of concern, namely.

The quality system is run by the Electrical engineer whose time would be better spent on product design etc and becoming the authorised person. A separate quality person should be considered.

The ISO system concentrates on Ex product where as equal measure should be given to the three product ranges.

Internal audits were not being carried out (raised as a non conformance) of Ex product.

The Intertek Chinese auditors had queried the coding on the flashlights when it appeared nothing was wrong with the coding it is recommended follow up action is carried out. For example is further training required or do the work instructions need updating.

Bayco employ a sampling technique when samples are received however this appears to be five samples tested no matter what the size of the shipment. There are statistical methods written down that cover the amount of incoming samples that are tested to cover the whole batch and this should also be looked into.

However the techniques employed by Bayco to ensure samples conform to Ex certificates was considered satisfactory.

The non- compliances should be cleared out as soon as possible.

**Next Quality Audit due** 

March 2016

#### Non-Conformities (cleared prior to issue of this report).

(Indicate the Serial No.(s) of non-conformities recorded. Individual non-conformities are recorded on the non-conformity reports)

NCR No.(s): 1

#### 4.2.3 Control of Documents

The quality manual currently calls schedule drawing related drawings. This clause needs to be amended to reflect that schedule drawings are in fact drawings listed on the certificate and related drawings (if in existence) are drawings that are not submitted but could have an effect on schedule drawings.

Also Bayco shall annually audit these certificates to ensure of their continued compliance.

The D of Cs need addressing as some aspects outlined in the ATEX directive (clause 10) are missing.

NCR No.(s): 2

#### 5.5.1 Responsibility ans Authority

g) the reviewing of Ex certificates and technical documentation and identifying any changes that effect product compliances with the certificate.

The above needs addressing this could be carried out as part of the annual audit or when the annual check of certificates is carried out.





IECEx QAR Reference No.: GB/ITS/QAR13.0005/02

NCR No.(s): 3

8.2.2 Internal Audits

The quality manual states that yearly internal audits are carried out. However no matrix was seen that encompassed checking Exproduct. The two other findings relate to this requirement.

Internal audits need scheduling.

NCR No.(s): 4 (ISO 9001)

4.2.4 Control of records

The list as indicated in ISO 9001 was not in the current quality

system.

This needs to be updated to include all those shown in ISO list (or

justiufication made as to their withdrawal).

#### **Audit Team Leader Recommendations**

(Delete where not applicable)

<u>Certification to be issued following receipt of satisfactory documentary evidence</u> <u>supporting effective corrective action, and a test report is issued. Corrective action to be verified at next surveillance visit</u>

P Moss May 2015

Audit Team Leader Signature
And Date

R J Smith May 2015

Quality & Certification Manager

Sign to accept Audit Team Leader recommendations and QAR





IECEx QAR Reference No.: GB/ITS/QAR13.0005/02

## 3. <u>Documentation Review and Assessment of Implementation</u>

(For surveillance audits, major document changes only may be reviewed)

4.         Quality Management System         QM-001-2008 Rev A           4.1         General requirements         Y         See QM section 4.12-550-001           4.2         Documentation requirements         Y         See QM section 4.2 P423 F423           4.2.3         Control of documents         Y         See QM section 4.2. P423 F423- NCR 01           4.2.4         Control of records         Y         See QM section 5.2         NCR 04           5.         Management Responsibility         See QM section 5.1         VEX. See QM section 5.2         NCR 04           5.1         Management commitment         Y         See QM section 5.1         VEX. See QM section 5.2         VEX. See QM section 5.3         VEX. See QM section 5.3         VEX. See QM section 5.4         VEX. See QM section 5.3         VEX. See QM section 5.4         VEX. See QM section 5.2         VEX. See QM section 5.3         VEX. See QM section 5.4         VEX. See QM section 5.5         VEX. See QM section 5.4         VEX. See QM section 5.5         VEX. See QM section 5.		IECEx OD005 clauses	Assessed (Y, N or N/A)	Manufacturer's Doc. Ref. List document(s) viewed, with revision status, and Comments List any pertinent details / compliance with requirements of clause	NCR Ref.
4.2         Documentation requirements         Y         See QM section 4.2 P423 F423           4.2.2         Quality Manual         Y         See QM section 4.2.2         NCR 01           4.2.3         Control of documents         Y         See QM section 4.2.4         NCR 01           4.2.4         Control of records         Y         See QM section 5.1         NCR 04           5.         Management Responsibility         Y         See QM section 5.1         See QM section 5.2           5.1         Quality Policy         Y         See QM section 5.2         See QM section 5.3           5.4         Planning & Quality objectives         Y         See QM section 5.4 P423 W1423 P730 W1730         NCR 02           5.5         Responsibility, authority, internal communications         Y         See QM section 5.5 P500         NCR 02           6.         Resource Management         Y         See QM section 6.2 P622         NCR 02           6.         Resource Management         Y         See QM section 6.2 P622         NCR 03           6.         Resource Management         Y         See QM section 7.6 P500         NCR 02           6.         Resource Management         Y         See QM section 7.6 P700         NCR 03           6.         Resource Management				QM-001-2008 Rev A	
4.2.2 Quality Manual Y See QM section 4.2.2 NCR 01 4.2.3 Control of documents Y See QM section 4.2. P423 F423- NCR 01 003-A 4.2.4 Control of records Y See QM section 4.2.4 NCR 04  5. Management Responsibility 5.1 Management commitment Y See QM section 5.1 5.2 Customer focus Y See QM section 5.2 5.3 Quality Policy Y See QM section 5.3 5.4 Planning & Quality objectives Y See QM section 5.4 P423 WI423 P730 WI730 5.5 Responsibility, authority, internal Communications Y See QM section 5.5 P500 NCR 02  6. Resource Management 6.2 Human Resources Y See QM section 6.2 P622 6.3 Infrastructure Y See QM section 6.3 P630 6.4 Work environment Y See QM section 6.4  7. Product Realisation 7.1 Planning of product realisation Y See QM section 7.1 P710 7.2 Customer requirements Y See QM section 7.2 P700 7.2.3 Customer communication Y See QM section 7.2 P700 7.2.3 Customer communication Y See QM section 7.4 P740 7.5 Identification & traceability Y See QM section 7.4 P740 7.5 Identification & traceability Y See QM section 7.5 P750 P753 7.6 Control of monitoring & measuring devices  8. Measurement, Analysis & Improvement 8.2.1 Customer satisfaction Y See QM section 7.6 P760  8. Measurement, Analysis & Improvement 8.2.1 Customer satisfaction Y See QM section 8.2.1 P821 8.2.2 Internal Audit Y See QM section 8.2.2 P824 8.4 Analysis of data Y See QM section 8.3 P824 8.5 Corrective & Preventive action Y See QM section 8.3 P840  8. Corrective & Preventive action Y See QM section 8.4 P840					
4.2.3         Control of documents         Y         See QM section 4.2. P423 F423- 003-A         NCR 01 003-A           4.2.4         Control of records         Y         See QM section 4.2.4         NCR 04           5.         Management Responsibility         See QM section 5.1         Very 1 See QM section 5.2         Very 2 See QM section 5.2         Very 2 See QM section 5.3         Very 2 See QM section 5.3         Very 2 See QM section 5.4 P423 W1423 P730 W1730         Very 2 See QM section 5.4 P423 W1423 P730 W1730         NCR 02         NCR 03         NCR 03 </td <td></td> <td></td> <td></td> <td></td> <td></td>					
4.2.4 Control of records Y See QM section 4.2.4 NCR 04  5. Management Responsibility 5.1 Management commitment Y See QM section 5.1 5.2 Customer focus Y See QM section 5.2 5.3 Quality Policy Y See QM section 5.3 5.4 Planning & Quality objectives Y See QM section 5.4 P423 WI423 P730 WI730 5.5 Responsibility, authority, internal Y See QM section 5.5 P500 NCR 02 communications 5.6 Management review Y See QM section 5.6 P500  6. Resource Management 6.2 Human Resources Y See QM section 6.2 P622 6.3 Infrastructure Y See QM section 6.3 P630 6.4 Work environment Y See QM section 6.4  7. Product Realisation 7.1 Planning of product realisation Y See QM section 7.1 P710 7.2 Customer requirements Y See QM section 7.2 P700 7.2.3 Customer communication Y See QM section 7.2 P700 7.2.3 Customer communication Y See QM section 7.2 P700 7.4 Purchasing Y See QM section 7.4 P740 7.5 Identification & traceability Y See QM section 7.4 P740 7.5 Identification & traceability Y See QM section 7.5 P750 P753 7.6 Control of monitoring & measuring devices  8. Measurement, Analysis & Improvement 8.2.1 Customer satisfaction Y See QM section 8.2.1 P821 8.2.2 Internal Audit Y See QM section 8.2.2 P822 8.3 Control of non-conforming product 8.4 Analysis of data 8.5 Corrective & Preventive action Y See QM section 8.4 P840 8.5 Corrective & Preventive action Y See QM section 8.3 P844 8.5 Corrective & Preventive action Y See QM section 8.5 P840					NCD 04
4.2.4 Control of records Y See QM section 4.2.4 NCR 04  5. Management Responsibility 5.1 Management commitment Y See QM section 5.1 5.2 Customer focus Y See QM section 5.2 5.3 Quality Policy Y See QM section 5.3 5.4 Planning & Quality objectives Y See QM section 5.4 P423 WI423 5.5 Responsibility, authority, internal Communications See QM section 5.5 P500 NCR 02 6. Resource Management 6.2 Human Resources Y See QM section 6.2 P622 6.3 Infrastructure Y See QM section 6.3 P630 6.4 Work environment Y See QM section 6.4 P622 6.3 Infrastructure Y See QM section 6.4 P622 6.4 Work environment Y See QM section 6.7 P700 7.1 Planning of product realisation Y See QM section 7.1 P710 7.2 Customer requirements Y See QM section 7.2 P700 7.2.3 Customer communication Y See QM section 7.3 7.4 Purchasing Y See QM section 7.3 7.5 Identification & traceability Y See QM section 7.4 P740 7.6 Control of monitoring & measuring Y See QM section 7.6 P750 P753 7.6 Control of monitoring & measuring Y See QM section 7.6 P760 8. Measurement, Analysis & Improvement 8.2.1 Customer satisfaction Y See QM section 8.2.1 P821 8.2.2 Internal Audit Y See QM section 8.2.2 P822 NCR 03 8.2.3/4 Monitoring & measurement of Y See QM section 8.2.3 P824 8.4 Analysis of data 8.5 Corrective & Preventive action Y See QM section 8.4 P840 8.5 Corrective & Preventive action Y See QM section 8.4 P840	4.2.3	Control of documents	Ţ		NCRUI
5.1 Management commitment 5.2 Customer focus 7 See QM section 5.1 5.2 Customer focus 7 See QM section 5.2 5.3 Quality Policy 7 See QM section 5.2 5.4 Planning & Quality objectives 7 See QM section 5.4 P423 WI423 P730 WI730 5.5 Responsibility, authority, internal 5.6 Communications 5.6 Management review 7 See QM section 5.5 P500 6. Resource Management 6.2 Human Resources 7 See QM section 5.6 P500 6. Resource Management 6.2 Human Resources 7 See QM section 6.2 P622 6.3 Infrastructure 7 See QM section 6.3 P630 6.4 Work environment 7 See QM section 6.4 7. Product Realisation 7.1 Planning of product realisation 7.2 Customer requirements 7 See QM section 7.1 P710 7.2 Customer requirements 7 See QM section 7.2 P700 7.2.3 Customer communication 7 See QM section 7.2 P700 7.2.4 Purchasing 7 See QM section 7.3 7.4 Purchasing 7 See QM section 7.4 P740 1 Identification & traceability 7 See QM section 7.5 P750 P753 7.6 Control of monitoring & measuring devices 8. Measurement, Analysis & Improvement 8.2.1 Customer satisfaction 8. Measurement, Analysis & Improvement 8.2.1 Customer satisfaction 9 See QM section 8.2.1 P821 8.2.2 Internal Audit 9 See QM section 8.2.3 P824 9 Frocesses and product 8.3 Control of non-conforming product 8.4 Analysis of data 9 See QM section 8.4 P840 9 See QM section 8.4 P840 9 See QM section 8.5 P840	4.2.4	Control of records	Υ		NCR 04
5.1 Management commitment 5.2 Customer focus 7 See QM section 5.1 5.2 Customer focus 7 See QM section 5.2 5.3 Quality Policy 7 See QM section 5.2 5.4 Planning & Quality objectives 7 See QM section 5.4 P423 WI423 P730 WI730 5.5 Responsibility, authority, internal 5.6 Communications 5.6 Management review 7 See QM section 5.5 P500 6. Resource Management 6.2 Human Resources 7 See QM section 5.6 P500 6. Resource Management 6.2 Human Resources 7 See QM section 6.2 P622 6.3 Infrastructure 7 See QM section 6.3 P630 6.4 Work environment 7 See QM section 6.4 7. Product Realisation 7.1 Planning of product realisation 7.2 Customer requirements 7 See QM section 7.1 P710 7.2 Customer requirements 7 See QM section 7.2 P700 7.2.3 Customer communication 7 See QM section 7.2 P700 7.2.4 Purchasing 7 See QM section 7.3 7.4 Purchasing 7 See QM section 7.4 P740 1 Identification & traceability 7 See QM section 7.5 P750 P753 7.6 Control of monitoring & measuring devices 8. Measurement, Analysis & Improvement 8.2.1 Customer satisfaction 8. Measurement, Analysis & Improvement 8.2.1 Customer satisfaction 9 See QM section 8.2.1 P821 8.2.2 Internal Audit 9 See QM section 8.2.3 P824 9 Frocesses and product 8.3 Control of non-conforming product 8.4 Analysis of data 9 See QM section 8.4 P840 9 See QM section 8.4 P840 9 See QM section 8.5 P840	5.	Management Responsibility			
5.2 Customer focus Y See QM section 5.2 5.3 Quality Policy Y See QM section 5.3 5.4 Planning & Quality objectives Y See QM section 5.4 P423 WI423 F730 WI730 5.5 Responsibility, authority, internal Y See QM section 5.5 P500 NCR 02 communications 5.6 Management review Y See QM section 5.6 P500  6. Resource Management 6.2 Human Resources Y See QM section 6.2 P622 6.3 Infrastructure Y See QM section 6.3 P630 6.4 Work environment Y See QM section 6.4  7. Product Realisation 7.1 Planning of product realisation Y See QM section 7.1 P710 7.2 Customer requirements Y See QM section 7.2 P700 7.2.3 Customer communication Y See QM section 7.2 P700 7.2.3 Customer communication Y See QM section 7.4 P740 F0.5 Identification & traceability Y See QM section 7.4 P740 T0.5 Identification & traceability Y See QM section 7.5 P750 P753 T0.6 Control of monitoring & measuring Y See QM section 7.6 P760 T0.6 Control of monitoring & measuring Y See QM section 7.6 P760 T0.7 See QM section 8.2.1 P821 T0.7 Customer satisfaction Y See QM section 8.2.1 P821 T0.7 Customer satisfaction Y See QM section 8.2.2 P822 T0.7 Customer satisfaction Y See QM section 8.2.3 P824 T0.7 See QM section 8.2.3 P824 T0.7 See QM section 8.3 P824 T0.7 See QM section 8.4 P840 T0.7 See QM section 8.4 P840 T0.7 See QM section 8.5 P840			Y	See QM section 5.1	
5.3 Quality Policy Planning & Quality objectives Y See QM section 5.3 See QM section 5.4 P423 WI423 P730 WI730  5.5 Responsibility, authority, internal communications Fig. 6 Management review Y See QM section 5.5 P500  6. Resource Management Fig. 7 See QM section 5.6 P500  6. Resource Management Fig. 8 See QM section 6.2 P622 Fig. 9 See QM section 6.3 P630 Fig. 9 See QM section 6.3 P630 Fig. 9 See QM section 6.4  7. Product Realisation Fig. 9 See QM section 6.4  7. Product Realisation Fig. 9 See QM section 7.1 P710 Fig. 10 See QM section 7.2 P700 Fig. 10 See QM section 7.2 P700 Fig. 10 See QM section 7.2 P700 Fig. 10 See QM section 7.3 Fig. 10 See QM section 7.3 Fig. 10 See QM section 7.3 Fig. 10 See QM section 7.4 P740 Fig. 10 See QM section 7.5 P750 P753 Fig. 10 See QM section 7.6 P760  8. Measurement, Analysis & Improvement Fig. 10 See QM section 8.2.1 P821 Fig. 11 See QM section 8.2.2 P822 Fig. 12 See QM section 8.2.3 P824 Fig. 12 See QM section 8.2 P840 Fig. 13 See QM section 8.4 P840 Fig. 14 See QM section 8.4 P840 Fig. 15 See QM section 8.4 P840 Fig. 16 See QM section 8.4 P840 Fig. 16 See QM section 8.5 P840			Υ		
5.4 Planning & Quality objectives  From Wirth State Planning of Pool of the Work environment  From Wirth State Planning of Product realisation  From Wirth State Planning of Product Planning Reason Reason Reason Reading Reason R			Υ		
5.5 Responsibility, authority, internal communications 5.6 Management review Y See QM section 5.5 P500  6. Resource Management 6.2 Human Resources Y See QM section 6.2 P622 6.3 Infrastructure Y See QM section 6.3 P630 6.4 Work environment Y See QM section 6.4  7. Product Realisation 7.1 Planning of product realisation Y See QM section 7.1 P710 7.2 Customer requirements Y See QM section 7.2 P700 7.2.3 Customer communication Y See QM section 7.2.3 7.3 Design and development NA See QM section 7.3 7.4 Purchasing Y See QM section 7.3 7.5 Identification & traceability Y See QM section 7.5 P750 P753 Ob 01 7.6 Control of monitoring & measuring devices  8. Measurement, Analysis & Improvement 8.2.1 Customer satisfaction Y See QM section 8.2.1 P821 8.2.2 Internal Audit Y See QM section 8.2.2 P822 NCR 03 8.2.3/4 Monitoring & measurement of Y See QM section 8.2.3 P824 Processes and product 8.3 Control of non-conforming product 8.4 Analysis of data Y See QM section 8.3 P824 8.5 Corrective & Preventive action Y See QM section 8.4 P840 8.5 Corrective & Preventive action Y See QM section 8.5 P840			Υ		
6. Resource Management 6.2 Human Resources Y See QM section 6.2 P622 6.3 Infrastructure Y See QM section 6.3 P630 6.4 Work environment Y See QM section 6.4  7. Product Realisation 7.1 Planning of product realisation Y See QM section 7.1 P710 7.2 Customer requirements Y See QM section 7.2 P700 7.2.3 Customer communication Y See QM section 7.2.3 7.3 Design and development NA See QM section 7.3 7.4 Purchasing Y See QM section 7.4 P740 7.5 Identification & traceability Y See QM section 7.5 P750 P753 7.6 Control of monitoring & measuring Y See QM section 7.6 P760  8. Measurement, Analysis & Improvement See QM section 8.2.1 P821 8.2.1 Customer satisfaction Y See QM section 8.2.2 P822 8.3 Monitoring & measurement of Y See QM section 8.2.3 P824 8.4 Analysis of data Y See QM section 8.4 P840 8.5 Corrective & Preventive action Y See QM section 8.4 P840 8.5 Corrective & Preventive action Y See QM section 8.4 P840 8.5 Corrective & Preventive action Y See QM section 8.5 P840	5.5		. Y	See QM section 5.5 P500	NCR 02
6.2 Human Resources Y See QM section 6.2 P622 6.3 Infrastructure Y See QM section 6.3 P630 6.4 Work environment Y See QM section 6.4  7. Product Realisation 7.1 Planning of product realisation Y See QM section 7.1 P710 7.2 Customer requirements Y See QM section 7.2 P700 7.2.3 Customer communication Y See QM section 7.2.3 7.3 Design and development NA See QM section 7.3 7.4 Purchasing Y See QM section 7.4 P740 7.5 Identification & traceability Y See QM section 7.5 P750 P753 7.6 Control of monitoring & measuring Y See QM section 7.6 P760  8. Measurement, Analysis & Improvement 8.2.1 Customer satisfaction Y See QM section 8.2.1 P821 8.2.2 Internal Audit Y See QM section 8.2.2 P822 NCR 03 8.2.3/4 Monitoring & measurement of Y See QM section 8.2.3 P824 processes and product 8.3 Control of non-conforming product Y See QM section 8.3 P824 8.4 Analysis of data Y See QM section 8.4 P840 8.5 Corrective & Preventive action Y See QM section 8.5 P840	5.6		Υ	See QM section 5.6 P500	
6.3 Infrastructure 6.4 Work environment 7. Product Realisation 7.1 Planning of product realisation 7.2 Customer requirements 7.3 Customer communication 7.4 Purchasing 7.5 Identification & traceability 7.6 Control of monitoring & measuring devices  8. Measurement, Analysis & Improvement 8.2.1 Customer satisfaction 8.2.2 Internal Audit 8.2.3/4 Monitoring & measurement of processes and product 8.3 Control of non-conforming product 8.4 Analysis of data 8.5 Corrective & Preventive action 9 Y See QM section 6.3 P630 9 See QM section 7.1 P710 9 See QM section 7.2 P700 9 See QM section 7.2 P700 9 See QM section 7.2 P700 9 See QM section 7.3 9 See QM section 7.4 P740 9 See QM section 7.5 P750 P753 9 Ob 01 9 See QM section 8.2.1 P821 9 See QM section 8.2.2 P822 9 NCR 03 9 See QM section 8.2.3 P824 9 See QM section 8.3 P824 9 See QM section 8.4 P840 9 See QM section 8.4 P840 9 See QM section 8.5 P840					
6.4 Work environment  7 See QM section 6.4  7. Product Realisation 7.1 Planning of product realisation 7.2 Customer requirements 7 See QM section 7.1 P710 7.2 Customer communication 7.3 Design and development 7.4 Purchasing 7.5 Identification & traceability 7 See QM section 7.2 P700 7.5 Identification & traceability 7 See QM section 7.4 P740 7.6 Control of monitoring & measuring 7 See QM section 7.5 P750 P753 7.6 Control of monitoring & measuring 8.2 Measurement, Analysis & Improvement 8.2.1 Customer satisfaction 8.2 Internal Audit 9 See QM section 8.2.1 P821 8.2.2 Internal Audit 9 See QM section 8.2.2 P822 8.2.3/4 Monitoring & measurement of processes and product 8.3 Control of non-conforming product 8.4 Analysis of data 9 See QM section 8.3 P824 8.5 Corrective & Preventive action 9 Y See QM section 8.4 P840 8.5 Corrective & Preventive action 9 Y See QM section 8.5 P840		Human Resources			
7. Product Realisation 7.1 Planning of product realisation Y See QM section 7.1 P710 7.2 Customer requirements Y See QM section 7.2 P700 7.2.3 Customer communication Y See QM section 7.2.3 7.3 Design and development NA See QM section 7.3 7.4 Purchasing Y See QM section 7.4 P740 7.5 Identification & traceability Y See QM section 7.5 P750 P753 7.6 Control of monitoring & measuring Y See QM section 7.6 P760  8. Measurement, Analysis & Improvement 8.2.1 Customer satisfaction Y See QM section 8.2.1 P821 8.2.2 Internal Audit Y See QM section 8.2.2 P822 NCR 03 8.2.3/4 Monitoring & measurement of Y See QM section 8.2.3 P824 8.2.3/4 Control of non-conforming product Y See QM section 8.3 P824 8.4 Analysis of data Y See QM section 8.4 P840 8.5 Corrective & Preventive action Y See QM section 8.5 P840	6.3	Infrastructure		를 프로그램 (프로그램 프로그램 프로그램 프로그램 프로그램 프로그램 (프로그램 트로그램 프로그램 프로그램 프로그램 프로그램 프로그램 프로그램 프로그램 프	
7.1 Planning of product realisation 7.2 Customer requirements 7.3 Customer communication 7.4 Purchasing 7.5 Identification & traceability 7.6 Control of monitoring & measuring devices  8. Measurement, Analysis & Improvement 8.2.1 Customer satisfaction 8.2.2 Internal Audit 8.2.3/4 Monitoring & measurement of processes and product 8.3 Control of non-conforming product 8.4 Analysis of data 8.5 Corrective & Preventive action 7 See QM section 7.1 P710 7 See QM section 7.2 P700 7 See QM section 7.3 7 See QM section 7.4 P740 7 See QM section 7.5 P750 P753 9 Ob 01 7 See QM section 7.6 P760 9 See QM section 8.2.1 P821 9 See QM section 8.2.1 P821 9 See QM section 8.2.2 P822 9 NCR 03 9 See QM section 8.2.3 P824 9 See QM section 8.3 P824 9 See QM section 8.4 P840 9 See QM section 8.5 P840	6.4	Work environment	Υ	See QM section 6.4	
7.2 Customer requirements Y See QM section 7.2 P700 7.2.3 Customer communication Y See QM section 7.2.3 7.3 Design and development NA See QM section 7.3 7.4 Purchasing Y See QM section 7.4 P740 7.5 Identification & traceability Y See QM section 7.5 P750 P753 Ob 01 7.6 Control of monitoring & measuring devices  8. Measurement, Analysis & Improvement 8.2.1 Customer satisfaction Y See QM section 8.2.1 P821 8.2.2 Internal Audit Y See QM section 8.2.2 P822 NCR 03 8.2.3/4 Monitoring & measurement of Y See QM section 8.2.3 P824 8.3 Control of non-conforming product Y See QM section 8.3 P824 8.4 Analysis of data Y See QM section 8.4 P840 8.5 Corrective & Preventive action Y See QM section 8.5 P840			V	0-011-1-74-0740	
7.2.3 Customer communication 7.3 Design and development 7.4 Purchasing 7.5 Identification & traceability 7.6 Control of monitoring & measuring devices  8. Measurement, Analysis & Improvement 8.2.1 Customer satisfaction 8.2.2 Internal Audit 8.2.3/4 Monitoring & measurement of processes and product 8.3 Control of non-conforming product 8.4 Analysis of data 8.5 Corrective & Preventive action 7 See QM section 7.2.3 8 See QM section 7.4 P740 7 See QM section 7.5 P750 P753 9 See QM section 7.5 P750 P753 9 See QM section 7.6 P760  8 See QM section 8.2.1 P821 9 See QM section 8.2.1 P821 9 See QM section 8.2.2 P822 9 NCR 03 9 See QM section 8.2.3 P824 9 See QM section 8.3 P824 9 See QM section 8.4 P840 9 See QM section 8.5 P840					
7.3 Design and development 7.4 Purchasing 7.5 Identification & traceability 7.6 Control of monitoring & measuring devices  8. Measurement, Analysis & Improvement 8.2.1 Customer satisfaction 8.2.2 Internal Audit 8.2.3/4 Monitoring & measurement of processes and product 8.3 Control of non-conforming product 8.4 Analysis of data 8.5 Corrective & Preventive action  NA See QM section 7.3 Y See QM section 7.4 P740 Y See QM section 7.5 P750 P753 Ob 01 Y See QM section 7.6 P760  V See QM section 8.2.1 P821 See QM section 8.2.2 P822 NCR 03		State the control of			
7.4 Purchasing 7.5 Identification & traceability 7.6 Control of monitoring & measuring devices  8. Measurement, Analysis & Improvement 8.2.1 Customer satisfaction 8.2.2 Internal Audit 8.2.3/4 Monitoring & measurement of processes and product 8.3 Control of non-conforming product 8.4 Analysis of data 8.5 Corrective & Preventive action  Y See QM section 7.4 P740 Y See QM section 7.5 P750 P753 Y See QM section 7.6 P760  Ob 01 Y See QM section 8.2.1 P821 See QM section 8.2.2 P822 NCR 03 See QM section 8.2.3 P824 Y See QM section 8.3 P824 See QM section 8.3 P824 See QM section 8.4 P840 See QM section 8.5 P840					
7.5 Identification & traceability 7.6 Control of monitoring & measuring devices  8. Measurement, Analysis & Improvement 8.2.1 Customer satisfaction 8.2.2 Internal Audit 8.2.3/4 Monitoring & measurement of processes and product 8.3 Control of non-conforming product 8.4 Analysis of data 8.5 Corrective & Preventive action  Y See QM section 7.5 P750 P753 Y See QM section 7.6 P760  Y See QM section 8.2.1 P821 See QM section 8.2.2 P822 NCR 03  See QM section 8.2.3 P824 Y See QM section 8.3 P824 See QM section 8.4 P840 See QM section 8.5 P840					
7.6 Control of monitoring & measuring devices  8. Measurement, Analysis & Improvement 8.2.1 Customer satisfaction Y See QM section 8.2.1 P821 8.2.2 Internal Audit Y See QM section 8.2.2 P822 NCR 03 8.2.3/4 Monitoring & measurement of Y See QM section 8.2.3 P824 9.3 Control of non-conforming product Y See QM section 8.3 P824 8.4 Analysis of data Y See QM section 8.4 P840 8.5 Corrective & Preventive action Y See QM section 8.5 P840					Ob 01
8. Measurement, Analysis & Improvement 8.2.1 Customer satisfaction Y See QM section 8.2.1 P821 8.2.2 Internal Audit Y See QM section 8.2.2 P822 NCR 03 8.2.3/4 Monitoring & measurement of Y See QM section 8.2.3 P824 processes and product 8.3 Control of non-conforming product Y See QM section 8.3 P824 8.4 Analysis of data Y See QM section 8.4 P840 8.5 Corrective & Preventive action Y See QM section 8.5 P840					00 01
8.2.1 Customer satisfaction Y See QM section 8.2.1 P821 8.2.2 Internal Audit Y See QM section 8.2.2 P822 NCR 03 8.2.3/4 Monitoring & measurement of processes and product 8.3 Control of non-conforming product Y See QM section 8.3 P824 8.4 Analysis of data Y See QM section 8.4 P840 8.5 Corrective & Preventive action Y See QM section 8.5 P840	7.6		Y	See QIVI Section 7.6 P760	
8.2.1 Customer satisfaction Y See QM section 8.2.1 P821 8.2.2 Internal Audit Y See QM section 8.2.2 P822 NCR 03 8.2.3/4 Monitoring & measurement of processes and product 8.3 Control of non-conforming product Y See QM section 8.3 P824 8.4 Analysis of data Y See QM section 8.4 P840 8.5 Corrective & Preventive action Y See QM section 8.5 P840	8.	Measurement, Analysis & Improvement			
8.2.2 Internal Audit  8.2.3/4 Monitoring & measurement of processes and product  8.3 Control of non-conforming product  8.4 Analysis of data  8.5 Corrective & Preventive action  Y See QM section 8.2.2 P822  Y See QM section 8.2.3 P824  Y See QM section 8.3 P824  See QM section 8.4 P840  See QM section 8.5 P840				See QM section 8.2.1 P821	
8.2.3/4 Monitoring & measurement of processes and product  8.3 Control of non-conforming product  8.4 Analysis of data  8.5 Corrective & Preventive action  Y See QM section 8.2.3 P824  Y See QM section 8.3 P824  See QM section 8.4 P840  Y See QM section 8.5 P840			Y	See QM section 8.2.2 P822	NCR 03
processes and product  8.3 Control of non-conforming product  8.4 Analysis of data  8.5 Corrective & Preventive action  Processes and product  Y See QM section 8.3 P824  Y See QM section 8.4 P840  Y See QM section 8.5 P840			Y		
8.3 Control of non-conforming product Y See QM section 8.3 P824 8.4 Analysis of data Y See QM section 8.4 P840 8.5 Corrective & Preventive action Y See QM section 8.5 P840					
8.4 Analysis of data Y See QM section 8.4 P840 8.5 Corrective & Preventive action Y See QM section 8.5 P840	8.3		Y	See QM section 8.3 P824	
8.5 Corrective & Preventive action Y See QM section 8.5 P840			Y		
			Y		
				P841P852	





IECEx QAR Reference No.: GB/ITS/QAR13.0005/02

## Annex A: Information relevant to particular types of protection

A.2 General - Material composition of (parts of) enclosures

A.3	Ex d - flameproof enclosures		
A.3.1	Castings		NA
A.3.2			NA
A.3.3	•		NA
A.3.4	_요. 그리다 생생님이 되어 선생님이 되는 나는 아무슨 사람들이 되는 그 사람들이 되었다면 하는 것이 되었다면 하는 것이 되었다면 하는 것이 없는데 하는데 없다면 하는데		NA
			NA
A.3.5			NA
A.3.6	Sintered components		IVA
A 4	Exi intrincia acfety		
A.4	Ex i - intrinsic safety	Flashlights are bought in with C of C sub-	Pass
A.4.1	Components for intrinsically safe	contractor has been audited to 80079-34.	1 433
A 4 0	products	See A.4.1	Pass
A.4.2		366 A.4. I	NA
A.4.2		See A.4.1	Pass
A.4.2		See A.4.1	
A.4.3		See A.4.1	Pass
A.4.4			Pass
A.4.5	•		NA
	housed in Ex d, Ex p or Ex q enclosures		
۸.	Fire increased autotic		
A.5	Ex e – increased safety		NA
A.5.1	Ingress protection		NA
A.5.2	0 ,		
A.5.3			NA
A.5.4			NA
A.5.5	Tests		NA
	_		
A.6	Ex p – pressured apparatus		
A.6.1	Ingress protection		NA
A.6.2	Tests		NA
A.7	Ex m – encapsulation		A1.4
A.7.1	Production documentation		NA
A.7.2	Tests		NA
A.8	Ex o – oil immersion		NIA
A.8.1	Tests		NA
A.9	Ex q – powder filling		NI A
A.9.1	Material control		NA
A.9.2	0		NA
A.9.3			NA
A.9.4	Tests		NA





IECEx QAR Reference No.: GB/ITS/QAR13.0005/02

## 4. Observations

## OB1

## 7.5.3 Identification and traceability

For better traceability it would be beneficial if the date code was included in inspection reports from China (they are but only through photos of label details). The 'prologue' system that Bayco utilise should also include this date code.

#### IECEx Quality Assessment Report: GB/ITS/QAR13.0005/02 details

QAR:	
QAR Reference Number *: (automatic numbering)	GB/ITS/QAR13.0005/02
Related QARs:	GB/ITS/QAR13.0005/00 GB/ITS/QAR13.0005/01
Status*:	Issued
QAR Free Reference Number*:	G102082763
Audit Date*: (yyyy-mm-dd)	2014-04-17
Date of Issue*: (yyyy-mm-dd)	2015-05-01
Details of change*:	Surveillance of manufacturer without a certified QMS (Yearly)
Valid until*: (yyyy-mm-dd)	2018-04-17
Site(s) audited*:	Bayco
Issuing ExCB*:	ITS - Intertek Testing & Certification Limited
Manufacturer*:	Bayco
Country of Manufacture*:	United States of America
Product information*:	Flashlights
Protection concept*:	intrinsically safe - i.a.
Related IECEx Certificates: (automatic linking)	
Related Certificates: (manual insertion)	
Related IECEx Certificates for all previous versions:	IECEX ETL 13.0026X issue: 0 [Current] IECEX ETL 13.0026X issue: 1 [Current] IECEX ETL 13.0025X issue: 0 [Current] IECEX ETL 13.0031X issue: 0 [Current] IECEX ETL 13.0045X issue: 0 [Current] IECEX ITS 14.0036X issue: 0 [Current] IECEX UL 14.0062 issue: 0 [Draft] IECEX ETL 13.0026X issue: 1 [Current]
Comment:	No ISO held at Wylie site,
Attachment:	



## XPP-5422B

## Intrinsically Safe Permissible Dual-Light™ Flashlight

MARKET APPLICATIONS

Hazardous work environments, industrial, automotive, law enforcement, fire & rescue

**DESCRIPTION** 

This non-rechargeable Dual-Light™ flashlight is cETLus, ATEX, IECEx and MSHA listed Intrinsically Safe Permissible. It uses as CREE® LED rated at 120 lumens that works in conjunction with a high-efficiency deep parabolic reflector to create a usable flashlight beam rated at 170 meters. A 120 lumens unfocused floodlight is integrated into the housing which is perfect for close-up illumination. Additionally both the flashlight and the floodlight can be turned on at the same time for maximum versatility and safety. The dual body switches provide momentary or constant-on functionality for the flashlight and on/off functionality for the floodlight. Power comes from 3 AA premium batteries (not included).

CASE MATERIAL Engineered Polymer - Black

DIMENSIONS Length: 7.0 inches (178 mm) • Head Diameter: 1.8 inches (46 mm) • Handle Diameter: 1.0 x 1.5 inches (25 x 38 mm)

WEIGHT Weight: 6.9 oz. (196 g) with batteries installed

Unbreakable polycarbonate with scratch resistant coating LENS

Flashlight: CREE® LED Impervious to shock with a 50,000 hour lifetime **LIGHT SOURCE LIGHT OUTPUT** Flashlight: 120 lumens, Floodlight: 120 lumens, Dual-Light: 240 lumens

ON/OFF Dual Body Switch - Momentary or Constant-on Flashlight, Constant-on Floodlight

Flashlight: 17.5 hours, Floodlight: 17.5 hours, Dual-Light: 4.5 hours **RUN-TIME** 

**BATTERY** 3 Alkaline AA batteries (not included)

· cETLus, ATEX, IECEx and MSHA listed Intrinsically Safe **FEATURES** 

Permissible

- Flashlight Floodlight Dual-light™
- CREE® LED technology 50,000 + hours LED life
- Momentary or constant-on flashlight
- Sharp focused flashlight beam for distance illumination
- Unfocused wide-beam floodlight for close-up illumination
- Dual-light (flashlight & floodlight at same time) for maximum versatility
- · Engineered polymer housing
- · Non-slip grip
- · Dual body switches
- · Waterproof
- Impact & chemical resistant
- Built-in pocket/belt clip & removable lanyard
- Requires 3 AA batteries

Permissible Nightstick 5422 Flashlight/Floodlight APPROVAL No. 20-A130001-0 TESTED FOR INTRINSIC SAFETY IN METHANE-AIR MIXTURES ONLY WARNINGS: 1) MSHA approved for use with three AA Duracell Type PC1500, Energizer

Type EN91, and Energizer Type L91 batteries only 2) Replace the batteries in fresh air only and replace all batteries at the

- same time. Do not mix batteries from different manufacturers or of
- different types.
  3) Energizer Lithium (Type L91) batteries are to be replaced by a qualified technician only.
  4) The Model Nightstick 5422 must not be opened in areas where
- permissibility is required.



CLASS I DIV 1 GRPS A-D T3 

1 5V/Cell AA Alkalin

**C**€ 0359

Conforms to: ANSI/UL STD 913, ANSI/UL 60079-0, ANSI/UL 60079-11

ANSI/ISA 60079-26

Certified to: CAN/CSA STD C22.2 No 157 CAN/CSA STD C22.2 No 60079-0 CAN/CSA STD C22.2 No 60079-11

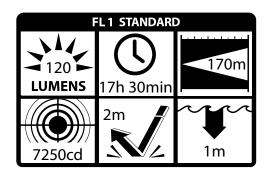
CSA STD C22.2 No 25

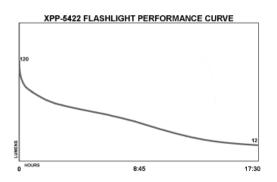
WARRANTY

Limited Lifetime Warranty • Includes the LEDs, housing and lenses. Rechargeable batteries, chargers, switches, electronics and included accessories are warranted for a period of two years with proof of purchase. Disposable, nonrechargeable batteries are excluded from this warranty. Normal wear and failures which are caused by accidents, misuse, abuse, faulty installation and lightning damage are also excluded.

#### **APPROVALS**









# **Instruction Manual** XPP-5422B/G

THANK YOU FOR SELECTING THE NIGHTSTICK XPP-5422B/G **INTRINSICALLY SAFE DUAL-LIGHT FLASHLIGHT!** PLEASE SAVE THESE INSTRUCTIONS

Please read these instructions before using your Nightstick XPP-5422B/G Intrinsically Safe Dual-Light Flashlight. They include important safety information and operating instructions.

#### THE XPP-5422B/G IS APPROVED FOR USE

Permissible Nightstick 5422 Flashlight/Floodlight

MSHA

APPROVAL No. 20-A130001-0

TESTED FOR INTRINSIC SAFETY IN METHANE-AIR MIXTURES ONLY

- WARNINGS: 1) MSHA approved for use with three AA Duracell Type PC1500, Energizer Type EN91, and Energizer Type L91 batteries only.
  - 2) Replace the batteries in fresh air only and replace all batteries at the same time. Do not mix batteries from different manufacturers or of
  - 3) Energizer Lithium (Type L91) batteries are to be replaced by a qualified technician only.
  - 4) The Model Nightstick 5422 must not be opened in areas where permissibility is required.



ID 4003544 INTRINSICALLY SAFE SECURITE INTRINSEQUE © II 1 G Ex ia IIC T3 Ga

CLASS I DIV 1 GRPS A-D T3 CLASS II & III DIV 1 GRPS E-G T135C Ex ia IIC T3 Ga CLASS I ZONE 0 AEx ia IIC T3 Ga CLASS I ZONE 0 Ex ia IIC T3 Ga 

Ex ia I Ma Intertek ITS 13 ATEX27837X IECEx ETL 13.0026X -20°C ≤ Tamb ≤ +40°C 1.5V/Cell AA Alkaline



#### Conforms to:

ANSI/UL STD 913. ANSI/UL 60079-0, ANSI/UL 60079-11 ANSI/ISA 60079-26

#### Certified to:

CAN/CSA STD C22.2 No 157 CAN/CSA STD C22.2 No 60079-0 CAN/CSA STD C22.2 No 60079-11 CSA STD C22.2 No 25

#### **WARNINGS - INTRINSICALLY SAFE**

- Warning: Use only the approved non-rechargeable batteries listed below.
- Warning: Do NOT attempt to use rechargeable AA batteries with this light.
- Warning: To prevent ignition of a hazardous atmosphere, do not open the lens bezel in the hazardous environment. This task must ONLY be performed in an area known to be non-hazardous.
- Warning: When exchanging batteries, use only Duracell PC1500, Energizer EN91 or Energizer L91 batteries.
- Warning: To prevent ignition of a hazardous atmosphere, the AA batteries must only be exchanged in an area known to be non-hazardous.
- Warning: To reduce the risk of explosion, do not mix new non-rechargeable batteries with used non-rechargeable batteries, or mix non-rechargeable batteries from different manufacturers.
- Warning: Substitution of components may impair intrinsic safety.

#### SPECIAL INSTRUCTIONS FOR INTRINSIC SAFETY

• For personal safety, always confirm the rating of any known hazardous or potentially hazardous location where the light is to be used.



#### **BATTERY INSTALLATION**

WARNING: In order to maintain the XPP-5422B/G's Intrinsically Safe rating, the only AA batteries certified for use with this light are the Duracell PC1500, Energizer EN91 or Energizer L91 batteries.

- Do not attempt to use any other brand or model of AA batteries with this
- Do not attempt to use any type of rechargeable AA batteries with this light.

Warning: To prevent ignition of a hazardous atmosphere, do not remove the lens bezel or the reflector / battery carrier in the hazardous environment. This task must ONLY be done in an area known to be non-hazardous.

- Loosen the locking screw located on the side of the lens cap. NOTE: Do NOT attempt to completely remove the locking screw. Doing so is not necessary and may damage the threads. The screw simply needs to be loosened enough to allow the lens bezel to unscrew.
- Unscrew the lens bezel from the housing in a counter-clockwise direction.
- Turn the light upside down and carefully shake the light in order to remove the reflector / battery carrier. Allow the reflector / battery carrier to slide into your hand. WARNING: Do NOT touch the reflector surface with your finger. Doing so may damage the reflector surface.
- Using 3 AA Duracell PC1500, Energizer EN91 or Energizer L91 batteries (make sure that all 3 batteries are of the same model), install the batteries in the carrier paying close attention to the markings on the battery carrier for proper battery terminal polarity alignment.
- Align the reflector / battery carrier so that the switches on the carrier are aligned with the switches on the housing. Carefully insert the reflector / battery carrier back into the flashlight housing until it is fully seated in the housing. WARNING: Be careful to not touch the reflector surface with your finger. Doing so may damage the reflector surface.
- Replace the lens bezel by screwing it onto the housing in a clockwise direction.
- Tighten locking screw. CAUTION: Do NOT over-tighten. Doing so may damage the threads and impact the light's Intrinsic Safety.

#### **OPERATION**

#### THE XPP-5422B/G HAS FOUR SEPARATE LIGHTING MODES:

- · Momentary Flashlight
- · Constant-on Flashlight
- Floodlight
- Dual-Light (both the Flashlight and Floodlight on at the same time)

#### MOMENTARY FLASHLIGHT MODE

Lightly press the top body switch for momentary operation. Release the switch to turn the light off.

#### **CONSTANT-ON FLASHLIGHT MODE**

Press the top body switch until it clicks and then release for constanton mode. Press and release the top body switch again to turn the light off.

#### FLOODLIGHT MODE

Press the bottom body switch until it clicks and then release for floodlight mode. Press and release the bottom body switch again to turn the light off.

#### **DUAL-LIGHT MODE**

Dual-Light allows the user to turn on both the Flashlight and the Floodlight, at the same time. Press the top body switch until it clicks and then release for constant-on mode Flashlight Mode. Next press and release the bottom switch to activate the Floodlight. Both the Flashlight and the Floodlight are now running. Press and release both the top and bottom body switches to turn the lights off.

#### WARRANTY

#### LIMITED LIFETIME WARRANTY

Bayco Products, Inc. warrants this product to be free from defects in workmanship and materials for the original purchaser's lifetime. The Limited Lifetime Warranty includes the LEDs, housing and lenses. Rechargeable batteries, chargers, switches, electronics and included accessories are warranted for a period of two years with proof of purchase. Disposable, non-rechargeable batteries are excluded from this warranty. Normal wear and failures which are caused by accidents, misuse, abuse, faulty installation and lightning damage are also excluded.

In the event that Bayco Products, Inc. receives notice that any product does not conform to its warranty, the original purchaser's sole and exclusive remedy, and Bayco Products, Inc.'s sole and exclusive liability, shall be for Bayco Products, Inc., at its sole option, to either repair or replace the non-conforming product in accordance with this limited warranty. The original purchaser shall follow the instructions below to qualify for a repair or replacement product. This is the only warranty, expressed or implied, including any warranty of merchantability or fitness for a particular purpose.

IN NO EVENT WILL BAYCO PRODUCTS, INC. OR ITS AFFILIATES OR SUPPLIERS BE LIABLE FOR ANY INDIRECT, SPECIAL, INCIDENTAL OR CONSEQUENTIAL DAMAGES OF ANY KIND REGARDLESS OF THE FORM OF ACTION, WHETHER IN CONTRACT, TORT (INCLUDING NEGLIGENCE), STRICT LIABILITY OR OTHERWISE. THE TOTAL CUMULATIVE LIABILITY TO CUSTOMER, FROM ALL CAUSES OF ACTION AND ALL THEORIES OF LIABILITY, WILL BE LIMITED TO AND WILL NOT EXCEED THE PURCHASE PRICE OF THE PRODUCT PAID BY CUSTOMER.

If this product is used for rental purposes, the warranty term is reduced to 90 days from the date of purchase.

#### WARRANTY CLAIMS - USA

Return the product to the place of purchase for all warranty related issues. If this is not possible, contact Bayco Customer Service for a Return Goods Authorization (RGA). Do not return this product to Bayco without first receiving an RGA Number from Bayco Customer Service. When returning the product, the RGA Number must be written on the outside of the shipping box.

#### WARRANTY CLAIMS - OUTSIDE OF USA

Return the product to the place where purchased for all warranty related issues

#### EXTENT OF COVERED WARRANTY WORK

Bayco will repair or replace this product at our option. If it is determined that the warranty is no longer in effect, Bayco will contact you with a repair estimate before beginning any work.

#### WARRANTY QUESTIONS

If you have any questions about this warranty or any other Bayco product inquiries, please contact Bayco Customer Service.

## BAYCO PRODUCTS LIMITED LIFETIME WARRANTY

#### WARRANTY

Bayco Products, Inc. warrants this product to be free from defects in workmanship and materials for the original purchaser's lifetime. The Limited Lifetime Warranty includes the LEDs, housing and lenses. Rechargeable batteries, chargers, switches, electronics and included accessories are warranted for a period of two years with proof of purchase. Disposable, non-rechargeable batteries are excluded from this warranty. Normal wear and failures which are caused by accidents, misuse, abuse, faulty installation and lightning damage are also excluded.

In the event that Bayco Products, Inc. receives notice that any product does not conform to its warranty, the original purchaser's sole and exclusive remedy, and Bayco Products, Inc.'s sole and exclusive liability, shall be for Bayco Products, Inc., at its sole option, to either repair or replace the non-conforming product in accordance with this limited warranty. The original purchaser shall follow the instructions below to qualify for a repair or replacement product. This is the only warranty, expressed or implied, including any warranty of merchantability or fitness for a particular purpose.

IN NO EVENT WILL BAYCO PRODUCTS, INC. OR ITS AFFILIATES OR SUPPLIERS BE LIABLE FOR ANY INDIRECT, SPECIAL, INCIDENTAL OR CONSEQUENTIAL DAMAGES OF ANY KIND REGARDLESS OF THE FORM OF ACTION, WHETHER IN CONTRACT, TORT (INCLUDING NEGLIGENCE), STRICT LIABILITY OR OTHERWISE. THE TOTAL CUMULATIVE LIABILITY TO CUSTOMER, FROM ALL CAUSES OF ACTION AND ALL THEORIES OF LIABILITY, WILL BE LIMITED TO AND WILL NOT EXCEED THE PURCHASE PRICE OF THE PRODUCT PAID BY CUSTOMER.

If this product is used for rental purposes, the warranty term is reduced to 90 days from the date of purchase.

#### **WARRANTY CLAIMS – USA**

Return the product to the place of purchase for all warranty related issues. If this is not possible, contact Bayco Customer Service for a Return Goods Authorization (RGA). Do not return this product to Bayco without first receiving an RGA Number from Bayco Customer Service. When returning the product, the RGA Number must be written on the outside of the shipping box.

#### **WARRANTY CLAIMS - OUTSIDE OF USA**

Return the product to the place where purchased for all warranty related issues.

#### **EXTENT OF COVERED WARRANTY WORK**

Bayco will repair or replace this product at our option. If it is determined that the warranty is no longer in effect, Bayco will contact you with a repair estimate before beginning any work.

#### **WARRANTY QUESTIONS**

If you have any questions about this warranty or any other Bayco product inquiries, please contact Bayco Customer Service.

# **Nightstick Product Battery Replacement Information**

Product Part Number	How to Open Battery Compartment	Tool Required	Battery Type & Quantity	Replacing AA, AAA or AAAA Alkaline w/ Rechargeable	Replacing CR-123 w/ Rechargeable	Battery Carrier Required	Nightstick Rechargeable Upgrade Option	Nightstick Rechargeable Replacement Battery	Intrinsically Safe Certification Alkaline Battery Requirements**
FDL-300R	Unscrew Tail Cap	None	2 - CR-123	N/A	No, will damage product	No	No	N/A	N/A
FDL-300R-K01	Unscrew Tail Cap	None	2 - CR-123	N/A	No, will damage product	No	No	N/A	N/A
MT-100	Unscrew Tail Cap	None	2 - AAA	NiCad or NiMH Only*	N/A	No	No	N/A	N/A
MT-100BL	Unscrew Tail Cap	None	2 - AAA	NiCad or NiMH Only*	N/A	No	No	N/A	N/A
MT-100CTD	Unscrew Tail Cap	None	2 - AAA	NiCad or NiMH Only*	N/A	No	No	N/A	N/A
MT-100R	Unscrew Tail Cap	None	2 - AAA	NiCad or NiMH Only*	N/A	No	No	N/A	N/A
MT-110	Unscrew Tail Cap	None	1 - AA	NiCad or NiMH Only*	N/A	No	No	N/A	N/A
MT-120	Unscrew Tail Cap	None	2 - AA	NiCad or NiMH Only*	N/A	No	No	N/A	N/A
MT-130	Unscrew Tail Cap	None	2 - AA	NiCad or NiMH Only*	N/A	No	No	N/A	N/A
MT-140B	Unscrew Tail Cap	None	2 - AA	NiCad or NiMH Only*	N/A	No	No	N/A	N/A
MT-200	Unscrew Tail Cap	None	2 - AAA	NiCad or NiMH Only*	N/A	No	No	N/A	N/A
MT-210	Unscrew Tail Cap	None	1 - AA	NiCad or NiMH Only*	N/A	No	No	N/A	N/A
MT-220	Unscrew Tail Cap	None	2 - AA	NiCad or NiMH Only*	N/A	No	No	N/A	N/A
MT-230	Unscrew Tail Cap	None	1 - AA	NiCad or NiMH Only*	N/A	No	No	N/A	N/A
MT-90	Unscrew Tail Cap	None	1 - AAA	NiCad or NiMH Only*	N/A	No	No	N/A	N/A
MTU-106	Unscrew Tail Cap	None	2 - AAA	NiCad or NiMH Only*	N/A	No	No	N/A	N/A
MTU-136	Unscrew Tail Cap	None	2 - AA	NiCad or NiMH Only*	N/A	No	No	N/A	N/A
NSP-1102A	Slide Battery Cover toward base of light	None	2 - AAA	NiCad or NiMH Only*	N/A	No	No	N/A	N/A
NSP-1136	Slide Battery Cover toward base of light	None	4 - AAA	NiCad or NiMH Only*	N/A	No	No	N/A	N/A
NSP-1162	Slide Battery Cover toward base of light	None	4 - AA	NiCad or NiMH Only*	N/A	No	No	N/A	N/A
NSP-1164	Slide Battery Cover toward base of light	None	4 - AA	NiCad or NiMH Only*	N/A	No	No	N/A	N/A
NSP-1166	Slide Battery Cover toward base of light	None	4 - AA	NiCad or NiMH Only*	N/A	No	No	N/A	N/A
NSP-1168	Slide Battery Cover toward base of light	None	4 - AA	NiCad or NiMH Only	N/A	No	No	N/A	N/A

Product Part Number	How to Open Battery Compartment	Tool Required	Battery Type & Quantity	Replacing AA, AAA or AAAA Alkaline w/ Rechargeable	Replacing CR-123 w/ Rechargeable	Battery Carrier Required	Nightstick Rechargeable Upgrade Option	Nightstick Rechargeable Replacement Battery	Intrinsically Safe Certification Alkaline Battery Requirements**
NSP-1170	Slide Battery Cover toward base of light	None	4 - AA	NiCad or NiMH Only*	N/A	No	No	N/A	N/A
NSP-1172	Slide Battery Cover toward base of light	None	4 - AA	NiCad or NiMH Only*	N/A	No	No	N/A	N/A
NSP-1174	Slide Battery Cover toward base of light	None	4 - AA	NiCad or NiMH Only*	N/A	No	No	N/A	N/A
NSP-1174-K01	Slide Battery Cover toward base of light	None	4 - AA	NiCad or NiMH Only*	N/A	No	No	N/A	N/A
NSP-1176	Slide Battery Cover toward base of light	None	4 - AA	NiCad or NiMH Only*	N/A	No	No	N/A	N/A
NSP-1178	Slide Battery Cover toward base of light	None	4 - AA	NiCad or NiMH Only*	N/A	No	No	N/A	N/A
NSP-1180	Slide Battery Cover toward base of light	None	4 - AA	NiCad or NiMH Only*	N/A	No	No	N/A	N/A
NSP-1206B	Slide Battery Cover toward base of light	None	2 - AAA	NiCad or NiMH Only*	N/A	No	No	N/A	N/A
NSP-1206R	Slide Battery Cover toward base of light	None	2 - AAA	NiCad or NiMH Only*	N/A	No	No	N/A	N/A
NSP-1224B	Slide Battery Cover toward base of light	None	4 - AAA	NiCad or NiMH Only*	N/A	No	No	N/A	N/A
NSP-1224CTD	Slide Battery Cover toward base of light	None	4 - AAA	NiCad or NiMH Only*	N/A	No	No	N/A	N/A
NSP-1224R	Slide Battery Cover toward base of light	None	4 - AAA	NiCad or NiMH Only*	N/A	No	No	N/A	N/A
NSP-1236	Slide Battery Cover toward base of light	None	4 - AAA	NiCad or NiMH Only*	N/A	No	No	N/A	N/A
NSP-1260	Slide Battery Cover toward base of light	None	4 - AA	NiCad or NiMH Only*	N/A	No	No	N/A	N/A
NSP-1310CTD	Unscrew Cap at base of light	None	3 - AAA	NiCad or NiMH Only*	N/A	No	No	N/A	N/A
NSP-1310RM	Unscrew Cap at base of light	None	3 - AAA	NiCad or NiMH Only*	N/A	No	No	N/A	N/A
NSP-1312RM	Unscrew Cap at base of light	None	3 - AAA	NiCad or NiMH Only*	N/A	No	No	N/A	N/A
NSP-1400B	Slide Battery Cover toward base of light	None	2 - AAA	NiCad or NiMH Only*	N/A	No	No	N/A	N/A
NSP-1400R	Slide Battery Cover toward base of light	None	2 - AAA	NiCad or NiMH Only*	N/A	No	No	N/A	N/A
NSP-1400T	Slide Battery Cover toward base of light	None	2 - AAA	NiCad or NiMH Only*	N/A	No	No	N/A	N/A
NSP-1402B	Slide Battery Cover toward base of light	None	2 - AAA	NiCad or NiMH Only*	N/A	No	No	N/A	N/A
NSP-1404B	Slide Battery Cover toward base of light	None	2 - AAA	NiCad or NiMH Only*	N/A	No	No	N/A	N/A
NSP-1632	Unscrew Cap at base of light	None	3 - AAA	NiCad or NiMH Only*	N/A	AAA Carrier	No	N/A	N/A
NSP-1634	Unscrew Cap at base of light	None	3 - AAA	NiCad or NiMH Only*	N/A	AAA Carrier	No	N/A	N/A

Product Part Number	How to Open Battery Compartment	Tool Required	Battery Type & Quantity	Replacing AA, AAA or AAAA Alkaline w/ Rechargeable	Replacing CR-123 w/ Rechargeable	Battery Carrier Required	Nightstick Rechargeable Upgrade Option	Nightstick Rechargeable Replacement Battery	Intrinsically Safe Certification Alkaline Battery Requirements**
NSP-1636	Unscrew Cap at base of light	None	3 - AAA	NiCad or NiMH Only*	N/A	AAA Carrier	No	N/A	N/A
NSP-2422B	Unscrew Bezel and slide Reflector/LED Module out	None	3 - AA	NiCad or NiMH Only*	N/A	No	No	N/A	N/A
NSP-2422R	Unscrew Bezel and slide Reflector/LED Module out	None	3 - AA	NiCad or NiMH Only*	N/A	No	No	N/A	N/A
NSP-410	Unscrew Tail Cap	None	1 - AA	NiCad or NiMH Only*	N/A	No	No	N/A	N/A
NSP-420	Unscrew Tail Cap	None	3 - AAA	NiCad or NiMH Only*	N/A	No	No	N/A	N/A
NSP-430	Unscrew Tail Cap	None	2 - AA	NiCad or NiMH Only*	N/A	No	No	N/A	N/A
NSP-4602B	Loosen fitting on back of head & rotate door downward	Slotted Screwdriver Screwdriver	3 - AAA	NiCad or NiMH Only*	N/A	No	No	N/A	N/A
NSP-4603B	Loosen fitting on back of head & rotate door downward	None	3 - AAA	NiCad or NiMH Only*	N/A	No	No	N/A	N/A
NSP-4604B	Loosen fitting on back of head & rotate door downward	Slotted Screwdriver Screwdriver	3 - AAA	NiCad or NiMH Only*	N/A	No	No	N/A	N/A
NSP-4605B	Loosen fitting on back of head & rotate door downward	None	3 - AAA	NiCad or NiMH Only*	N/A	No	No	N/A	N/A
NSP-4606B	Loosen fitting on back of head & rotate door downward	None	3 - AAA	NiCad or NiMH Only*	N/A	No	No	N/A	N/A
NSP-4608B	Loosen fitting on back of head & rotate door downward	Slotted Screwdriver	3 - AAA	NiCad or NiMH Only*	N/A	No	No	N/A	N/A
NSP-4608BC	Loosen fitting on back of head & rotate door downward	Slotted Screwdriver	3 - AAA	NiCad or NiMH Only*	N/A	No	No	N/A	N/A
NSP-4610B	Loosen fitting on back of head & rotate door downward	Slotted Screwdriver	3 - AAA	NiCad or NiMH Only*	N/A	No	No	N/A	N/A
NSP-4612B	Loosen fitting on rear battery compartment & rotate door downward	None	3 - AA	NiCad or NiMH Only*	N/A	No	No	N/A	N/A
NSP-4614B	Loosen fitting on back of head & rotate door downward	None	3 - AAA	NiCad or NiMH Only*	N/A	No	No	N/A	N/A
NSP-4616B	Loosen fitting on rear battery compartment & rotate door downward	Phillips Screwdriver	3 - AA	NiCad or NiMH Only*	N/A	No	No	N/A	N/A
NSP-4650B	Loosen fitting on back of light & rotate door downward	Slotted Screwdriver	2 - CR-123	N/A	No, will damage product	No	No	N/A	N/A
NSP-9842XL	Unscrew Tail Cap	None	2 - CR-123	N/A	No, will damage product	9842-CARRIER	9844-BATT Only	N/A	N/A
NSR-9844XL	Unscrew Tail Cap	None	2 - CR-123	N/A	No, will damage product	9842-CARRIER	No	9844-BATT Only	N/A
NSR-9854XL	Unscrew Tail Cap	None	2 - CR-123	N/A	No, will damage product	9842-CARRIER	No	9844-BΔTT	N/A
TAC-300B	Unscrew Tail Cap	None	2 - CR-123	N/A	No, will damage product	No	No		N/A
TAC-300B-K01	Unscrew Tail Cap	None	2 - CR-123	N/A	No, will damage product	No	No	N/A	N/A
TAC-300T	Unscrew Tail Cap	None	2 - CR-123	N/A	No, will damage product	No	No	N/A	N/A

Product Part Number	How to Open Battery Compartment	Tool Required	Battery Type & Quantity	Replacing AA, AAA or AAAA Alkaline w/ Rechargeable	Replacing CR-123 w/ Rechargeable	Battery Carrier Required	Nightstick Rechargeable Upgrade Option	Nightstick Rechargeable Replacement Battery	Intrinsically Safe Certification Alkaline Battery Requirements**
TAC-300Y	Unscrew Tail Cap	None	2 - CR-123	N/A	No, will damage product	No	No	N/A	N/A
TAC-302B	Unscrew Tail Cap	None	2 - CR-123	N/A	No, will damage product	No	No	N/A	N/A
TAC-302B-K01	Unscrew Tail Cap	None	2 - CR-123	N/A	No, will damage product	No	No	N/A	N/A
TAC-310XL	Unscrew Tail Cap	None	2 - CR-123	N/A	No, will damage product	No	No	N/A	N/A
TAC-350B	Unscrew Tail Cap	None	2 - CR-123	N/A	No, will damage product	No	No	N/A	N/A
TAC-360XL	Unscrew Tail Cap	None	2 - CR-123	N/A	No, will damage product	No	No	N/A	N/A
TAC-400B	Unscrew Tail Cap	None	2 - CR-123	N/A	No, will damage product	500-CARRIER	No	400-BATT Only	N/A
TAC-400T	Unscrew Tail Cap	None	2 - CR-123	N/A	No, will damage product	500-CARRIER	No	400-BATT Only	N/A
TAC-400Y	Unscrew Tail Cap	None	2 - CR-123	N/A	No, will damage product	500-CARRIER	No	400-BATT Only	N/A
TAC-410XL	Unscrew Tail Cap	None	2 - CR-123	N/A	No, will damage product	500-CARRIER	No	560-BATT Only	N/A
TAC-450B	Unscrew Tail Cap	None	2 - CR-123	N/A	No, will damage product	500-CARRIER	No	400-BATT Only	N/A
TAC-460XL	Unscrew Tail Cap	None	2 - CR-123	N/A	No, will damage product	500-CARRIER	No	560-BATT Only	N/A
TAC-460XL-K01	Unscrew Tail Cap	None	2 - CR-123	N/A	No, will damage product	500-CARRIER	560-BATT Only	N/A	N/A
TAC-500B	Unscrew Tail Cap	None	2 - CR-123	N/A	No, will damage product	500-CARRIER	No	400-BATT Only	N/A
TAC-500T	Unscrew Tail Cap	None	2 - CR-123	N/A	No, will damage product	500-CARRIER	No	400-BATT Only	N/A
TAC-500Y	Unscrew Tail Cap	None	2 - CR-123	N/A	No, will damage product	500-CARRIER	No	400-BATT Only	N/A
TAC-510XL	Unscrew Tail Cap	None	2 - CR-123	N/A	No, will damage product	500-CARRIER	No	560-BATT Only	N/A
TAC-540XL	Unscrew Tail Cap	None	2 - CR-123	N/A	No, will damage product	500-CARRIER	560-BATT Only	N/A	N/A
TAC-550B	Unscrew Tail Cap	None	2 - CR-123	N/A	No, will damage product	500-CARRIER	No	560-BATT Only	N/A
TAC-560XL	Unscrew Tail Cap	None	2 - CR-123	N/A	No, will damage product	500-CARRIER	No	560-BATT Only	N/A
XPP-5410G	Unscrew Tail Cap	Phillips Screwdriver	2 - AAA	Invalidates IS Certification	N/A	No	No	N/A	Energizer E92, Energizer EN92 Duracell MX2400, Duracell PC2400 or Duracell EN92
XPP-5412G	Unscrew Tail Cap	Phillips Screwdriver	3 - AAAA	Invalidates IS Certification	N/A	No	No	N/A	Duracell MX2500 or Energizer E96
XPP-5420B	Loosen Bezel Screw, unscrew Bezel and slide Reflector/LED Module out	Phillips Screwdriver	3 - AA	Invalidates IS Certification	N/A	No	No	N/A	Duracell PC1500, Energizer EN91 or Energizer L91
XPP-5420G	Loosen Bezel Screw, unscrew Bezel and slide Reflector/LED Module out	Phillips Screwdriver	3 - AA	Invalidates IS Certification	N/A	No	No	N/A	Duracell PC1500, Energizer EN91 or Energizer L91

Product Part Number	How to Open Battery Compartment	Tool Required	Battery Type & Quantity	Replacing AA, AAA or AAAA Alkaline w/ Rechargeable	Replacing CR-123 w/ Rechargeable	Battery Carrier Required	Nightstick Rechargeable Upgrade Option	Nightstick Rechargeable Replacement Battery	Intrinsically Safe Certification Alkaline Battery Requirements**
XPP-5420GX	Loosen Bezel Screw, unscrew Bezel and slide Reflector/LED Module out	Phillips Screwdriver	3 - AA	Invalidates IS Certification	N/A	No	No	N/A	Duracell PC1500, Energizer EN91 or Energizer L91
XPP-5422B	Loosen Bezel Screw, unscrew Bezel and slide Reflector/LED Module out	Phillips Screwdriver	3 - AA	Invalidates IS Certification	N/A	No	No	N/A	Duracell PC1500, Energizer EN91 or Energizer L91
XPP-5422G	Loosen Bezel Screw, unscrew Bezel and slide Reflector/LED Module out	Phillips Screwdriver	3 - AA	Invalidates IS Certification	N/A	No	No	N/A	Duracell PC1500, Energizer EN91 or Energizer L91
XPP-5422GX	Loosen Bezel Screw, unscrew Bezel and slide Reflector/LED Module out	Phillips Screwdriver	3 - AA	Invalidates IS Certification	N/A	No	No	N/A	Duracell PC1500, Energizer EN91 or Energizer L91
XPP-5422GM	Loosen Bezel Screw, unscrew Bezel and slide Reflector/LED Module out	Phillips Screwdriver	3 - AA	Invalidates IS Certification	N/A	No	No	N/A	Duracell PC1500, Energizer EN91 or Energizer L91
XPP-5422GMX	Loosen Bezel Screw, unscrew Bezel and slide Reflector/LED Module out	Phillips Screwdriver	3 - AA	Invalidates IS Certification	N/A	No	No	N/A	Duracell PC1500, Energizer EN91 or Energizer L91
XPP-5450G	Loosen fitting on back of head & rotate door downward	Phillips Screwdriver	3 - AAA	Invalidates IS Certification	N/A	No	No	N/A	Energizer E92 or Energizer EN92
XPP-5452G	Loosen fitting on back of head & rotate door downward	Phillips Screwdriver	3 - AAA	Invalidates IS Certification	N/A	No	No	N/A	Energizer E92 or Energizer EN92
XPP-5454G	Loosen fitting on back of head & rotate door downward	Slotted Screwdriver	3 - AAA	Invalidates IS Certification	N/A	No	No	N/A	Energizer E92 or Energizer EN92
XPP-5454GC	Loosen fitting on back of head & rotate door downward	Slotted Screwdriver	3 - AAA	Invalidates IS Certification	N/A	No	No	N/A	Energizer E92 or Energizer EN92
XPP-5456G	Loosen fitting on rear battery compartment & rotate door downward	Allen Wrench	3 - AA	Invalidates IS Certification	N/A	No	No	N/A	Duracell PC1500, Energizer EN91 or Energizer L91
XPP-5458G	Loosen fitting on rear battery compartment & rotate door downward	Allen Wrench	3 - AA	Invalidates IS Certification	N/A	No	No	N/A	Duracell PC1500, Energizer EN91 or Energizer L91
XPP-5570G	Loosen fitting on bottom of handle & rotate door open	Torx Wrench/Screwdriver	6 - AA	Invalidates IS Certification	N/A	5570-BATT	5572-BATT Only	N/A	Energizer EN91 or Energizer L91
XPP-5570GA	Loosen fitting on bottom of handle & rotate door open	Torx Wrench/Screwdriver	6 - AA	Invalidates IS Certification	N/A	5570-BATT	5572-BATT Only	N/A	Energizer EN91 or Energizer L91
XPP-5570R	Loosen fitting on bottom of handle & rotate door open	Torx Wrench/Screwdriver	6 - AA	Invalidates IS Certification	N/A	5570-BATT	5572-BATT Only	N/A	Energizer EN91 or Energizer L91
XPP-5570RA	Loosen fitting on bottom of handle & rotate door open	Torx Wrench/Screwdriver	6 - AA	Invalidates IS Certification	N/A	5570-BATT	5572-BATT Only	N/A	Energizer EN91 or Energizer L91
XPR-5572G	Loosen fitting on bottom of handle & rotate door open	Torx Wrench/Screwdriver	6 - AA	Invalidates IS Certification	N/A	5570-BATT	No	5572-BATT Only	Energizer EN91 or Energizer L91
XPR-5572GA	Loosen fitting on bottom of handle & rotate door open	Torx Wrench/Screwdriver	6 - AA	Invalidates IS Certification	N/A	5570-BATT	No	5572-BATT Only	Energizer EN91 or Energizer L91
XPR-5572R	Loosen fitting on bottom of handle & rotate door open	Torx Wrench/Screwdriver	6 - AA	Invalidates IS Certification	N/A	5570-BATT	No	5572-BATT Only	Energizer EN91 or Energizer L91
XPR-5572RA	Loosen fitting on bottom of handle & rotate door open	Torx Wrench/Screwdriver	6 - AA	Invalidates IS Certification	N/A	5570-BATT	No	5572-BATT Only	Energizer EN91 or Energizer L91
XPR-5572RM	Loosen fitting on bottom of handle & rotate door open	Torx Wrench/Screwdriver	6 - AA	Invalidates IS Certification	N/A	5570-BATT	No	5572-BATT Only	Energizer EN91 or Energizer L91

<sup>\*</sup> Not offered by Bayco Products. These would be commercially avaiable rechargeable NiCad or NiMH Battery(ies). Do NOT use Lithium-ion Rechargeable Battery(ies)

<sup>\*\*</sup> Using a different battery other than what is listed will invalidate Intrinsically Safe Certification Rating



## **AUTHORIZATION TO MARK**

This authorizes the application of the Certification Mark(s) shown below to the models described in the Product(s) Covered section when made in accordance with the conditions set forth in the Certification Agreement and Listing Report. This authorization also applies to multiple listee model(s) identified on the correlation page of the Listing Report.

This document is the property of Intertek Testing Services and is not transferable. The certification mark(s) may be applied only at the location of the Party Authorized To Apply Mark.

Applicant: Bayco Products, Inc. Manufacturer: Far East Lighting Co., Ltd.

Email:

Party Authorized To Apply Mark: Same as Manufacturer

Report Issuing Office: Dallas.TX

Control Number: 4002026 Authorized by: Fathicia film

William 7. Starr, Certification Manager

US CLISTED US

Intertek

This document supersedes all previous Authorizations to Mark for the noted Report Number.

This Authorization to Mark is for the exclusive use of Intertek's Client and is provided pursuant to the Certification agreement between Intertek and its Client. Intertek's responsibility and liability are limited to the terms and conditions of the agreement. Intertek assumes no liability to any party, other than to the Client in accordance with the agreement, for any loss, expense or damage occasioned by the use of this Authorization to Mark. Only the Client is authorized to permit copying or distribution of this Authorization to Mark and then only in its entirety. Use of Intertek's Certification mark is restricted to the conditions laid out in the agreement and in this Authorization to Mark. Any further use of the Intertek name for the sale or advertisement of the tested material, product or service must first be approved in writing by Intertek. Initial Factory Assessments and Follow up Services are for the purpose of assuring appropriate usage of the Certification mark in accordance with the agreement, they are not for the purposes of production quality control and do not relieve the Client of their obligations in this respect.



## **AUTHORIZATION TO MARK**

Intrinsically Safe Apparatus and Associated Apparatus for Use in Class I, II & III, Division 1, Hazardous (Classified) Locations (ANSI/UL 913-2011, Seventh Ed., Issued July 31, 2006, Revised September 23, 2011);

Intrinsically Safe and Non-incendive Equipment for Use in Hazardous Locations (CAN/CSA-C22.2 No. 157-92 (R2012), Third Edition, Issued June 1992, with Update No. 2, June 2003);

Enclosures for Use in Class II Groups E, F & G Hazardous Locations General Instruction No 1 (CSA C22.2 No. 25-1966 (R2009), Issued September 1966);

Standard(s):

Explosive Atmospheres – Part 11: Equipment Protection by Intrinsic Safety "i" (ANSI/UL 60079-11-2011, Fifth Ed., Issued September 30, 2009, Revised May 5, 2011);

Explosive atmospheres – Part 0: Equipment – General requirements (ANSI/UL 60079-0-2009, Fifth Ed., Issued October 21, 2009, Revised December 8, 2009);

Explosive atmospheres — Part 11: Equipment protection by intrinsic safety "i" (CAN/CSA-C22.2 No. 60079-11:11, First Ed., Issued December 2011);

Explosive atmospheres — Part 0: Equipment — General requirements (CAN/CSA-C22.2 No. 60079-0:11, Second Ed., Issued December 2011)

Portable LED Flashlight and/or Floodlight

Product:

For Use In: Class I, Division 1, Groups A, B, C & D; Class II, Division 1, Groups E, F & G; Class III; Class

I, Zone 0; and Zone 20 Hazardous (Classified) Locations

Protection Method: AEx ia IIC T3 Ga and Ex ia IIC T3 Ga; AEx ia IIIC T165°C Da

Temperature Code: T3

Ambient Temperature Range: -20 °C (-4 °F) to +40 °C (+104 °F)

**Brand Name:** Nightstick

**Models:** XPP-5420 and XPP-5422. May be followed by B or G.



6.



## 1. EC-TYPE EXAMINATION CERTIFICATE

- 2. Equipment or Protective System Intended for use in Potentially Explosive Atmospheres Directive 94/9/EC
- 3. EC-Type Examination Certificate Number: ITS13ATEX27837X
- 4. Equipment or Protective System: Portable LED Penlight (Model XPP 5420/ Model XPP5422)
- 5. Manufacturer: Bayco Products, Inc.
- This equipment or protective system and any acceptable variation thereto is specified in the schedule to this
  certificate and the documents therein referred to.
- 8. Intertek Testing and Certification Limited, notified body number 0359 in accordance with Article 9 of the Council Directive 94/9/EC of 23 March 1994, certifies that this equipment or protective system has been found to comply with the Essential Health and Safety Requirements relating to the design and construction of equipment and protective systems intended for use in potentially explosive atmospheres given in Annex II to the Directive.

The examination and test results are recorded in confidential Intertek Report Ref 100839388DAL-003 dated 23<sup>rd</sup> October 2013.

- Compliance with the Essential Health and Safety Requirements has been assured by compliance with standards EN 60079-0:2012; EN 60079-11:2012; EN50303:2000; EN60079-26:2007 except in respect of those requirements referred to at item 16 of the Schedule.
- 10. If the sign "X" is placed after the certificate number, it indicates that the equipment or protective system is subject to special conditions for safe use specified in the schedule to this certificate.
- 11. This EC Type examination certificate relates only to the design, examination and tests of the specified equipment or protective system in accordance to the directive 94/9/EC. Further requirements of the Directive apply to the manufacturing process and supply of this equipment or protective system. These are not covered by this certificate.
- 12. The marking of the equipment or protective system shall include the following:-

(ξx) I M1 Ex ia I Ma

II 1 G Ex ia IIC T3 Ga Ambient: -20°C to +40°C

**Intertek Testing & Certification Limited** 

V K Várma

Certification Officer
Date: 14<sup>th</sup> January 2014

This certificate may only be reproduced in its entirety and without any change, schedule included and is subject to Intertek Testing and Certification Conditions for Granting Certification.





#### **SCHEDULE**

#### **EC-TYPE EXAMINATION CERTIFICATE NUMBER ITS13ATEX27837X**

#### 13. Description of Equipment or Protective System

The product covered by this report is a portable LED flashlight and a floodlight in one light. The user can operate either light independent of the other so that the user has the appropriate pattern of light for whatever the task at hand is, or, in dual-light mode, both lights can be turned on simultaneously.

The printed circuit boards and components are mechanically captive by the design of the housing. After properly inserting the three AA alkaline batteries, the assembly is mechanically locked via a cover locking screw.

XPP-5420 model is a single LED flashlight, available in a black (B) or green (G) enclosure; and XPP-5422 model is a dual-light flashlight and floodlight, available in a black (B) or green (G) enclosure.

Ratings: 4.5 V nominal, powered by three AA cells in series, types Duracell PC1500, Energizer EN91, or Energizer Lithium L91 for XPP-5420 model and types Duracell PC1500 or Energizer EN91 for XPP-5422 model.

#### 14. Report Number:

Intertek Report 100839388DAL-003 dated 23<sup>rd</sup> October 2013.

#### 15. CONDITIONS OF CERTIFICATION:

- (a). Special Conditions for safe use
  - Product XPP-5420 covered under this report to be used only with three AA cells in series, types Duracell PC1500, Energizer EN91 or Energizer Lithium L91.
  - Product XPP-5422 covered under this report to be used only with three AA cells in series, types Duracell PC1500 or Energizer EN91.
- (b). Conditions For Use (Routine Tests)
  - None.

#### 16. Essential Health and Safety Requirements (EHSR's)

The relevant EHSR's have been identified and assessed in Intertek Report 100839388DAL-003 dated 23<sup>rd</sup> October 2013.

Intertek Testing & Certification Limited

This Certificate is the property of Intertek Testing and Certification Ltd and is subject to Intertek Testing and Certification Conditions for Granting Certification.





#### **SCHEDULE**

## **EC-TYPE EXAMINATION CERTIFICATE NUMBER ITS13ATEX27837X**

#### Drawings and Documents

Title:	Drawing No.:	Rev. Level:	Date:
5420/22 I.S. LED Task Light General Top Level Design File (Total Sheet(s)=1)	5420-22-GENL-MAST-00	E	7 <sup>th</sup> Aug 2013
5420/22 I.S. LED Task Light Certification Master Design File (Total Sheet(s)=5)	5420-22-CERT-MAST-00	E	7 <sup>th</sup> Aug 2013
5420/22 I.S. LEC Task Light Electrical Master Design File (Total Sheet(s)=39)	5420-22-ELEC-MAST-00	E	7 <sup>th</sup> Aug 2013
5420/22 I.S. LED Task Light Mechanical Master File (Total Sheet(s)=7)	5420-22-MECH-MAST-00	E	7 <sup>th</sup> Aug 2013

This Certificate is for the exclusive use of Intertek's client and is provided pursuant to the agreement between Intertek and its Client. Intertek's responsibility and liability are limited to the terms and conditions of the agreement. Intertek assumes no liability to any party, other than to the Client in accordance with the agreement, for any loss, expense or damage occasioned by the use of this Certificate. Only the Client is authorized to permit copying or distribution of this Certificate and then only in its entirety. Any use of the Intertek name or one of its marks for the sale or advertisement of the tested material, product or service must first be approved in writing by Intertek.

#### **Intertek Testing & Certification Limited**

This Certificate is the property of Intertek Testing and Certification Ltd and is subject to Intertek Testing and Certification Conditions for Granting Certification.





# Declaration of *Conformity* XPP-5420/22GX

Manufacturer:

Bayco Products, Inc.

The equipment which accompanies this declaration is in conformity with EU Directive(s): ATEX Directive 2014/34/EU and IECEx Scheme, and EU Directive 2011/65/EU, concerning the restriction of the use of certain hazardous substances in electrical and electronic equipment (RoHS), as adopted by EU member states on January 2, 2013 (including restrictions on the use of Deca-BDE) ("EU RoHS"). The specifics of this compliance are as follows:

These Products are fully compliant and do not contain the restricted substances above levels noted in EU RoHS.

- Including:
  - · Cadmium (Cd),
  - Lead (Pb),
  - Mercury (Hg),
  - Hexavalent chromium (Cr <sup>6+</sup>),
  - · the following flame retardants:
    - polybrominated biphenyls (PBB)
    - polybrominated diphenyl ethers (PBDE)

#### Phthlates:

- (DnHP) Di-n-Hexyl Phthalate
- (DnBP) Di-n-Butyl Phthalate
- (BBP) Di-Ethyl Hexyl Phthalate
- (DEHP) Di-n-Octyl Phthalate
- (DINP) Di-Isononyl PHthalate
- . (DIDP) Di-Isodecyl Phthalate

**Description of Equipment (XXX-XXX)** 

This product is a flashlight.

Signature. Bijan Bayat

President / CEO

2/01/2017



# INTERNATIONAL ELECTROTECHNICAL COMMISSION IEC Certification Scheme for Explosive Atmospheres

Certificate No.:	IECEX ETL 13.0026X	Issue No: 0	Certificate history:

Issue No. 0 (2014-03-07)

Status: Current

Date of Issue: 2014-03-07

Applicant: Bayco Products, Inc.

**United States of America** 

Electrical Apparatus: Portable LED Intrinsically Safe LED Flashlight and/ or Flood light

Optional accessory:

Type of Protection: Intrinsic Safety- ia

Marking: Bayco Products, Inc.;

XPP 5420 B/G; XPP 5422 B/G; Ex ia I Ma; Ex ia IIC T3 Ga; Tamb: -20°C to +40°C; IECEx ETL 13.0026X

Approved for issue on behalf of the IECEx Donald Card

Certification Body:

Position: Certification Officer

Signature:

(for printed version)

Date:

- 1. This certificate and schedule may only be reproduced in full.
- 2. This certificate is not transferable and remains the property of the issuing body.
- 3. The Status and authenticity of this certificate may be verified by visiting the Official IECEx Website.

Certificate issued by:





Certificate No: IECEx ETL 13.0026X Issue No: 0

Date of Issue: 2014-03-07

Manufacturer: Bayco Products, Inc.

**United States of America** 

Additional Manufacturing

location(s):

Far East Lighting Co., Ltd. Longkou Dongli Wire and Cable Co., Ltd.

This certificate is issued as verification that a sample(s), representative of production, was assessed and tested and found to comply with the IEC Standard list below and that the manufacturer's quality system, relating to the Ex products covered by this certificate, was assessed and found to comply with the IECEx Quality system requirements. This certificate is granted subject to the conditions as set out in IECEx Scheme Rules, IECEx 02 and Operational Documents as amended.

#### STANDARDS:

The electrical apparatus and any acceptable variations to it specified in the schedule of this certificate and the identified documents, was found to comply with the following standards:

IEC 60079-0 : 2011 Explosive atmospheres - Part 0: General requirements

Edition:6.0

IEC 60079-11 : 2011 Explosive atmospheres - Part 11: Equipment protection by intrinsic safety "i"

Edition:6.0

IEC 60079-26: 2006 Explosive atmospheres - Part 26: Equipment with equipment protection level (EPL) Ga

Edition:2

This Certificate **does not** indicate compliance with electrical safety and performance requirements other than those expressly included in the Standards listed above.

#### **TEST & ASSESSMENT REPORTS:**

A sample(s) of the equipment listed has successfully met the examination and test requirements as recorded in

Test Report:

US/ETL/ExTR13.0031/00

**Quality Assessment Report:** 

GB/ITS/QAR13.0005/00



Certificate No: IECEx ETL 13.0026X Issue No: 0

Date of Issue: 2014-03-07

Schedule

#### **EQUIPMENT:**

Equipment and systems covered by this certificate are as follows:

The product covered by this report is a portable LED flashlight and a floodlight in one light. The user can operate either light independent of the other so that the user has the appropriate pattern of light for whatever the task at hand is, or, in dual-light mode, both lights can be turned on simultaneously. The Nightstick consists of four printed circuit boards, and has two separate compartments, a battery box, and the lighting box. The printed circuit boards and components are mechanically captive by the design of the housing, where disassembly is required to access the critical parts. After properly inserting the three AA alkaline batteries, the assembly is mechanically locked via a cover locking screw.

Model Similarity: XPP-5420 B/G model is a single LED flashlight, available in a black (B) or green (G) enclosure; and XPP-5422 B/G model is a dual-light flashlight and floodlight, available in a black (B) or green (G) enclosure

Ratings: For XPP 5420 B/G: 4.5 V nominal, powered by three AA cells in series types Duracell PC1500, Energizer EN91 or Energizer Lithium L91 For XPP 5422 B/G: 4.5 V nominal, powered by three AA cells in series types Duracell PC1500, Energizer EN91. See Annex 1 for manufacturer's documentation.

#### CONDITIONS OF CERTIFICATION: YES as shown below:

- i) XPP 5420 B/G to be used only with three AA cells in series, types Duracell PC1500, Energizer EN91, or Energizer Lithium L91; XPP 5422 B/G to be used only with three AA cells in series, types Duracell PC1500, Energizer EN91.
- ii) See Instruction Manual for Warnings and approved batteries



Certificate No:	IEC Ex ETL 13.0026X/00	Issue No. 0
Annex No. 1		

#### Manufacturer's documents

#### **Drawings associated with Issue 0 of this certificate:**

Title:	Drawing No.:	Rev. Level:	Date:
5420/22 I.S. LED Task Light General Top Level Design File (Total Sheet(s)=1)	5420-22-GENL-MAST-00	Е	8-8-2012
5420/22 I.S. LED Task Light Certification Master Design File (Total Sheet(s)=5)	5420-22-CERT-MAST-00	Е	8-8-2012
5420/22 I.S. LEC Task Light Electrical Master Design File (Total Sheet(s)=39)	5420-22-ELEC-MAST-00	Е	8-8-2012
5420/22 I.S. LED Task Light Mechanical Master File (Total Sheet(s)=7)	5420-22-MECH-MAST- 00	Е	8-8-2012

Certificate issued by:

